Mayor's Office

Mayor's Office	7
Mayor's Office	
Administration	15
Executive	16
Policy & Planning	17
New Urban Mechanics	18
Communications	19
Mayor's Office Capital Budget	21
Election Department	23
Election Division	27
Administration	31
Voter Registration	32
Election Activities	33
Listing Board	35
Annual Listing	39
Law Department	41
Operations	46
Litigation	47
Government Services	48
Office of Gaming & Accountability	49
Women's Advancement	51
Women's Advancement	55

Mayor's Office

Cabinet Mission

The agencies reporting to the Mayor's Office represent the Mayor and the City in legal matters, public relations, and elections. The Mayor's vision for the future of the City is reflected in the policies and directions carried forward by the staff of these offices.

Operating Budget	Program Name	Total Actual '14	Total Actual '15	Total Approp '16	Total Budget '17
	Mayor's Office Election Department Law Department Public Information Women's Advancement	2,608,165 3,641,032 5,937,483 1,288,652 246,836	2,500,499 3,332,734 5,992,562 1,190,248 190,982	3,408,671 4,503,624 6,044,219 0 213,218	4,042,281 4,329,342 5,872,444 0 233,615
	Total	13,722,168	13,207,025	14,169,732	14,477,682
Capital Budget Expenditures	Manada Office	Actual '14	Actual '15	<i>Estimated '16</i> 300,000	Projected '17 100,000
	Mayor's Office Total	0	0	300,000	100,000
External Funds Expenditures		Total Actual '14	Total Actual '15	Total Approp '16	Total Budget '17
	Law Department Mayor's Office	0 75,008	0 95,958	500,000 674,578	500,000 927,136
	Total	75,008	95,958	1,174,578	1,427,136

Mayor's Office Operating Budget

Daniel Koh, Chief of Staff, Appropriation 111

Department Mission

The mission of the Office of the Mayor is to provide executive leadership, as well as setting priorities and goals for the City and its neighborhoods.

Selected Performance Strategies

Administration

• To act on behalf of and in coordination with the Mayor to ensure consistent written communication both internally and with the general public.

Executive

Total

• To hold monthly department head meetings.

New Urban Mechanics

- To enhance the evaluation of these experiments through collaborations with universities.
- To improve our local outreach in order to source more new ideas for Boston.
- To share the learnings of these experiments broadly and to scale those that worked.
- To support and manage experiments, particularly in the areas of education, civic engagement, and streetscape design.

Operating Budget	Program Name	Total Actual '14	Total Actual '15	Total Approp '16	Total Budget '17
	Administration	953.719	1,222,981	1.028.586	1,111,758
	Executive	635,797	521,583	349,785	363,272
	Policy & Planning	858,515	477,957	987,257	1,474,711
	New Urban Mechanics	160,134	277,978	389,176	369,381
	Communications	0	0	653,867	723,159
	Total	2,608,165	2,500,499	3,408,671	4,042,281
External Funds Budget	Fund Name	Total Actual '14	Total Actual '15	Total Approp '16	Total Budget '17
	Chief Resilience Officer Grant	0	0	132,977	138,373
	Earned Indirect	0	0	0	223,516
	Harvard Business School Service	75,008	88,912	91,601	115,247
	Innovation Delivery Team	0	0	450,000	450,000
	Innovations in American Government	0	7,046	0	0
	Total	75,008	95,958	674,578	927,136
Operating Budget		Actual '14	Actual '15	Approp '16	Budget '17
	Personnel Services	2,429,786	2,321,348	3,164,257	3,645,445
	Non Personnel	178,379	179,151	244,414	396,836

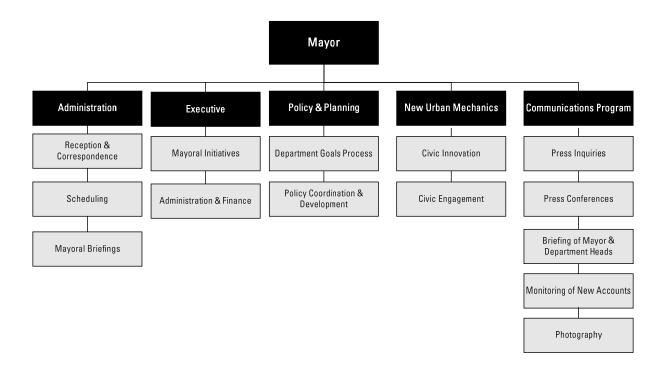
2,608,165

2,500,499

3,408,671

4,042,281

Mayor's Office Operating Budget



Authorizing Statutes

- Chief Executive Officer, CBC St. 2 § 1; CBC St. 5 § 100.
- Election and Duration of Term, CBC St. 2 § 3.
- Administrative Powers and Duties, CBC St. 2 § 7;
 CBC St. 5 §§ 101-102; CBC Ord. 2 generally.
- Legislative Powers and Duties, CBC St. 2 §§ 12, 15-16, 750.
- Fiscal Powers and Duties, CBC St. 6 §§ 251, 253;
 Tregor, 1982 Mass. Acts ch. 190, §15; 1986 Mass.
 Acts ch. 701, §2.

Description of Services

The Office of the Mayor coordinates the activities of the Mayor, mayoral commissions, special assistants to the Mayor, and all City departments.

Coordination of activities includes the Mayor's scheduling, advance office, speech writing, policy development, communications, and twenty-four hour services. The Office of the Mayor is also charged with communicating mayoral directives and decisions to Cabinet officers and department heads, and coordinating implementation of those decisions.

Department History

Personnel Services	FY14 Expenditure	FY15 Expenditure	FY16 Appropriation	FY17 Adopted	Inc/Dec 16 vs 17
51000 Permanent Employees 51100 Emergency Employees	2,405,143 7,823	2,309,057 7,433	3,142,357 21,900	3,623,545 21,900	481,188 0
51200 Overtime	0	0	0	0	0
51600 Unemployment Compensation 51700 Workers' Compensation	16,820 0	4,858 0	0	0	0
Total Personnel Services	2,429,786	2,321,348	3,164,257	3,645,445	481,188
Contractual Services	FY14 Expenditure	FY15 Expenditure	FY16 Appropriation	FY17 Adopted	Inc/Dec 16 vs 17
52100 Communications	47,462	50,835	61,300	54,440	-6,860
52200 Utilities 52400 Snow Removal	0	0	0	0	0
52500 Garbage/Waste Removal	0	0	0	0	0
52600 Repairs Buildings & Structures 52700 Repairs & Service of Equipment	0 5,171	0 4,282	0 17,100	40,000 12,883	40,000 -4,217
52800 Transportation of Persons	8,462	30,146	16,731	29,111	12,380
52900 Contracted Services Total Contractual Services	59,838 120,933	34,714 119,977	71,387 166,518	161,565 297,999	90,178 131,481
Supplies & Materials	FY14 Expenditure	FY15 Expenditure	FY16 Appropriation	FY17 Adopted	Inc/Dec 16 vs 17
	·	·		·	
53000 Auto Energy Supplies 53200 Food Supplies	0 24.442	0 22,088	0 15,500	0 20,500	0 5,000
53400 Custodial Supplies	0	0	0	0	0
53500 Med, Dental, & Hosp Supply 53600 Office Supplies and Materials	0 21,439	0 20,504	0 18,350	0 26,601	0 8,251
53700 Clothing Allowance	0	0	0	0	0
53800 Educational Supplies & Mat 53900 Misc Supplies & Materials	0 2,235	0 1,632	0 8,865	0 6,132	0 -2,733
Total Supplies & Materials	48,116	44,224	42,715	53,233	10,518
Current Chgs & Oblig					
3 3	FY14 Expenditure	FY15 Expenditure	FY16 Appropriation	FY17 Adopted	Inc/Dec 16 vs 17
54300 Workers' Comp Medical	0	0	0	0	Inc/Dec 16 vs 17
54300 Workers' Comp Medical 54400 Legal Liabilities	0	0 0	0	0	0 0
54300 Workers' Comp Medical	0	0	0	0	0
54300 Workers' Comp Medical 54400 Legal Liabilities 54500 Aid To Veterans 54600 Current Charges H&I 54700 Indemnification	0 0 0 0	0 0 0 0	0 0 0 0	0 0 0 0	0 0 0 0
54300 Workers' Comp Medical 54400 Legal Liabilities 54500 Aid To Veterans 54600 Current Charges H&I 54700 Indemnification 54900 Other Current Charges	0 0 0 0 0 0 996	0 0 0 0 0 0 9,990	0 0 0 0 0 35,181	0 0 0 0 0 0 37,644	0 0 0 0 0 2,463
54300 Workers' Comp Medical 54400 Legal Liabilities 54500 Aid To Veterans 54600 Current Charges H&I 54700 Indemnification 54900 Other Current Charges Total Current Chgs & Oblig	0 0 0 0 0 996 996	0 0 0 0 0 9,990 9,990	0 0 0 0 0 35,181 35,181	0 0 0 0 0 37,644 37,644	0 0 0 0 0 0 2,463 2,463
54300 Workers' Comp Medical 54400 Legal Liabilities 54500 Aid To Veterans 54600 Current Charges H&I 54700 Indemnification 54900 Other Current Charges Total Current Chgs & Oblig	0 0 0 0 996 996 FY14 Expenditure	0 0 0 0 0 9,990 9,990	0 0 0 0 35,181 35,181	0 0 0 0 0 37,644 37,644	0 0 0 0 0 2,463 2,463
54300 Workers' Comp Medical 54400 Legal Liabilities 54500 Aid To Veterans 54600 Current Charges H&I 54700 Indemnification 54900 Other Current Charges Total Current Chgs & Oblig	0 0 0 0 0 996 996 FY14 Expenditure	0 0 0 0 9,990 9,990 FY15 Expenditure	0 0 0 0 35,181 35,181 FY16 Appropriation	0 0 0 0 0 37,644 37,644 FY17 Adopted	0 0 0 0 0 0 2,463 2,463 Inc/Dec 16 vs 17
54300 Workers' Comp Medical 54400 Legal Liabilities 54500 Aid To Veterans 54600 Current Charges H&I 54700 Indemnification 54900 Other Current Charges Total Current Chgs & Oblig Equipment 55000 Automotive Equipment 55400 Lease/Purchase 55600 Office Furniture & Equipment	0 0 0 0 996 996 996 FY14 Expenditure 0 0	0 0 0 0 9,990 9,990 FY15 Expenditure	0 0 0 0 35,181 35,181 FY16 Appropriation	0 0 0 0 0 37,644 37,644 FY17 Adopted	0 0 0 0 0 2,463 2,463 Inc/Dec 16 vs 17
54300 Workers' Comp Medical 54400 Legal Liabilities 54500 Aid To Veterans 54600 Current Charges H&I 54700 Indemnification 54900 Other Current Charges Total Current Chgs & Oblig Equipment 55000 Automotive Equipment 55400 Lease/Purchase 55600 Office Furniture & Equipment 55900 Misc Equipment	0 0 0 0 996 996 996 FY14 Expenditure 0 0 672 7,662	0 0 0 0 9,990 9,990 FY15 Expenditure 0 0 0 4,960	0 0 0 0 35,181 35,181 FY16 Appropriation 0 0	0 0 0 0 0 37,644 37,644 FY17 Adopted 0 0 0 7,960	0 0 0 0 0 2,463 2,463 Inc/Dec 16 vs 17 0 0 0 7,960
54300 Workers' Comp Medical 54400 Legal Liabilities 54500 Aid To Veterans 54600 Current Charges H&I 54700 Indemnification 54900 Other Current Charges Total Current Chgs & Oblig Equipment 55000 Automotive Equipment 55400 Lease/Purchase 55600 Office Furniture & Equipment 55900 Misc Equipment Total Equipment	0 0 0 0 996 996 996 FY14 Expenditure 0 0 672 7,662 8,334	0 0 0 0 9,990 9,990 FY15 Expenditure 0 0 0 4,960 4,960	0 0 0 0 35,181 35,181 FY16 Appropriation	0 0 0 0 37,644 37,644 FY17 Adopted 0 0 0 7,960 7,960	0 0 0 0 2,463 2,463 1nc/Dec 16 vs 17 0 0 0 7,960 7,960
54300 Workers' Comp Medical 54400 Legal Liabilities 54500 Aid To Veterans 54600 Current Charges H&I 54700 Indemnification 54900 Other Current Charges Total Current Chgs & Oblig Equipment 55000 Automotive Equipment 55400 Lease/Purchase 55600 Office Furniture & Equipment 55900 Misc Equipment	0 0 0 0 996 996 996 FY14 Expenditure 0 0 672 7,662	0 0 0 0 9,990 9,990 FY15 Expenditure 0 0 0 4,960	0 0 0 0 35,181 35,181 FY16 Appropriation 0 0	0 0 0 0 0 37,644 37,644 FY17 Adopted 0 0 0 7,960	0 0 0 0 0 2,463 2,463 Inc/Dec 16 vs 17 0 0 0 7,960
54300 Workers' Comp Medical 54400 Legal Liabilities 54500 Aid To Veterans 54600 Current Charges H&I 54700 Indemnification 54900 Other Current Charges Total Current Chgs & Oblig Equipment 55000 Automotive Equipment 55400 Lease/Purchase 55600 Office Furniture & Equipment 55900 Misc Equipment Total Equipment Other	0 0 0 0 996 996 996 FY14 Expenditure 0 672 7,662 8,334 FY14 Expenditure	0 0 0 0 9,990 9,990 FY15 Expenditure 0 4,960 4,960 FY15 Expenditure	0 0 0 0 35,181 35,181 FY16 Appropriation 0 0 0 0 FY16 Appropriation	0 0 0 0 37,644 37,644 FY17 Adopted 0 0 7,960 7,960 FY17 Adopted	0 0 0 0 2,463 2,463 2,463 Inc/Dec 16 vs 17 0 7,960 7,960 Inc/Dec 16 vs 17
54300 Workers' Comp Medical 54400 Legal Liabilities 54500 Aid To Veterans 54600 Current Charges H&I 54700 Indemnification 54900 Other Current Charges Total Current Chags & Oblig Equipment 55000 Automotive Equipment 55400 Lease/Purchase 55600 Office Furniture & Equipment 55900 Misc Equipment Total Equipment Other	0 0 0 0 996 996 996 FY14 Expenditure 0 0,672 7,662 8,334 FY14 Expenditure	0 0 0 9,990 9,990 FY15 Expenditure 0 0,0 4,960 4,960 FY15 Expenditure	0 0 0 0 35,181 35,181 FY16 Appropriation 0 0 0 FY16 Appropriation	0 0 0 0 37,644 37,644 FY17 Adopted 0 0 7,960 7,960 FY17 Adopted	0 0 0 0 2,463 2,463 2,463 Inc/Dec 16 vs 17 0 0,7,960 7,960 Inc/Dec 16 vs 17
54300 Workers' Comp Medical 54400 Legal Liabilities 54500 Aid To Veterans 54600 Current Charges H&I 54700 Indemnification 54900 Other Current Charges Total Current Chgs & Oblig Equipment 55000 Automotive Equipment 55400 Lease/Purchase 55600 Office Furniture & Equipment 55900 Misc Equipment Total Equipment Other	0 0 0 0 996 996 996 FY14 Expenditure 0 672 7,662 8,334 FY14 Expenditure	0 0 0 0 9,990 9,990 FY15 Expenditure 0 4,960 4,960 FY15 Expenditure	0 0 0 0 35,181 35,181 FY16 Appropriation 0 0 0 0 FY16 Appropriation	0 0 0 0 37,644 37,644 FY17 Adopted 0 0 7,960 7,960 FY17 Adopted	0 0 0 0 2,463 2,463 2,463 Inc/Dec 16 vs 17 0 7,960 7,960 Inc/Dec 16 vs 17

Department Personnel

Title	Union Code	Grade	Position	FY17 Salary	Title	Union Code	Grade	Position	FY17 Salary
Ad Asst	MYO	04	3.00	132,522	Mayor	EXM	NG	1.00	175,481
Admin Asst III	MYO	08	2.00	143,200	Project Mngr III	MYO	10	1.00	87,687
Admin Manager	MYO	08	1.00	60,165	Spec Asst IV	MYO	14	2.00	213,247
Administrative Asst	MYO	05	5.00	270,233	Spec Asst	MYN	NG	4.00	366,183
Chief Communication Officer	CDH	NG	1.00	116,319	Special Asst II	MYO	11	2.00	149,518
Chief Diversity Officer	CDH	NG	1.00	102,280	Staff Assist I	MYO	04	5.00	244,501
Chief of Education	CDH	NG	1.00	135,371	Staff Assistant II	MYO	06	6.00	324,216
Chief of Operations	CDH	NG	1.00	132,363	Staff Asst - Photographer	MYO	07	3.00	200,723
Chief of Staff	CDH	NG	1.00	152,418	Staff Asst IV	MYO	09	5.00	354,940
Chief Policy & Planning	CDH	NG	1.00	140,385	Staff Assistant	MYO	04	2.00	104,159
					Total			48	3,605,910
					Adjustments				
					Differential Payments				0
					Other				43,310
					Chargebacks				-25,000
					Salary Savings				-675
					FY17 Total Request				3,623,545

External Funds History

Personnel Services		FY14 Expenditure	FY15 Expenditure	FY16 Appropriation	FY17 Adopted	Inc/Dec 16 vs 17
	51000 Permanent Employees 51100 Emergency Employees 51200 Overtime 51300 Part Time Employees 51400 Health Insurance 51500 Pension & Annunity 51600 Unemployment Compensation 51700 Workers' Compensation 51800 Indirect Costs 51900 Medicare Total Personnel Services	75,008 0 0 0 0 0 0 0 0 0 0 75,008	88,912 7,046 0 0 0 0 0 0 0 0 95,958	357,571 0 0 0 39,896 23,937 0 0 7,527 3,854 432,785	755,000 0 0 67,685 40,611 0 0 6,543	397,429 0 0 0 27,789 16,674 0 -7,527 2,689 437,054
Contractual Services		FY14 Expenditure	FY15 Expenditure	FY16 Appropriation	FY17 Adopted	Inc/Dec 16 vs 17
	52100 Communications 52200 Utilities 52400 Snow Removal 52500 Garbage/Waste Removal 52600 Repairs Buildings & Structures 52700 Repairs & Service of Equipment 52800 Transportation of Persons 52900 Contracted Services Total Contractual Services	0 0 0 0 0 0 0	0 0 0 0 0 0 0	0 0 0 0 0 10,000 206,793 216,793	0 0 0 0 0 10,000 42,297 52,297	0 0 0 0 0 0 -164,496 -164,496
Supplies & Materials		FY14 Expenditure	FY15 Expenditure	FY16 Appropriation	FY17 Adopted	Inc/Dec 16 vs 17
	53000 Auto Energy Supplies 53200 Food Supplies 53400 Custodial Supplies 53500 Med, Dental, & Hosp Supply 53600 Office Supplies and Materials 53700 Clothing Allowance 53800 Educational Supplies & Mat 53900 Misc Supplies & Materials Total Supplies & Materials	0 0 0 0 0 0 0 0	0 0 0 0 0 0 0 0	0 0 0 0 0 0 0 0	0 0 0 0 0 0 0 0	0 0 0 0 0 0 0
Current Chgs & Oblig		FY14 Expenditure	FY15 Expenditure	FY16 Appropriation	FY17 Adopted	Inc/Dec 16 vs 17
	54300 Workers' Comp Medical 54400 Legal Liabilities 54600 Current Charges H&I 54700 Indemnification 54900 Other Current Charges Total Current Chgs & Oblig	0 0 0 0 0	0 0 0 0 0	0 0 0 0 0	0 0 0 0 0	0 0 0 0 0
Equipment		FY14 Expenditure	FY15 Expenditure	FY16 Appropriation	FY17 Adopted	Inc/Dec 16 vs 17
	55000 Automotive Equipment 55400 Lease/Purchase 55600 Office Furniture & Equipment 55900 Misc Equipment Total Equipment	0 0 0 0	0 0 0 0	0 0 12,500 12,500 25,000	0 0 0 5,000 5,000	0 0 -12,500 -7,500 -20,000
Other		FY14 Expenditure	FY15 Expenditure	FY16 Appropriation	FY17 Adopted	Inc/Dec 16 vs 17
	56200 Special Appropriation 57200 Structures & Improvements 58000 Land & Non-Structure Total Other	0 0 0 0	0 0 0 0	0 0 0 0	0 0 0 0	0 0 0 0
	Grand Total	75,008	95,958	674,578	927,136	252,558

External Funds Personnel

Title	Union Code	Grade	Position	FY17 Salary	Title	Union Code	Grade	Position	FY17 Salary
					Spec Asst	MYN	NG	8.00	730,001
					Total			8	730,001
					Adjustments				
					Differential Payments				0
					Other				0
					Chargebacks				25,000
					Salary Savings				0
					FY17 Total Request				755,001

Program 1. Administration

Daniel Koh, Chief of Staff, Organization 111100

Program Description

The Administration Program provides administrative services and support to allow the Mayor's Office to operate efficiently and cost effectively. This includes scheduling, correspondence and reception of visitors and callers.

Operating Budget	Actual '14	Actual '15	Approp '16	Budget '17
Personnel Services Non Personnel	822,518 131,201	1,078,144 144,837	878,023 150,563	977,390 134,368
Total	953,719	1,222,981	1,028,586	1,111,758

Performance

Strategy: To act on behalf of and in coordination with the Mayor to ensure consistent written communication both internally and with the general public.

Performance Measures	Actual '14	Actual '15	Projected '16	Target '17
% of Mayoral correspondence responded to within 7 working days	100%	100%	100%	

Program 2. Executive

Daniel Koh, Chief of Staff, Organization 111200

Program Description

The Executive Program provides executive leadership for the City of Boston, and is responsible for the general supervision and coordination of departments and agencies of the City of Boston.

Operating Budget	Actual '14	Actual '15	Approp '16	Budget '17
Personnel Services Non Personnel	589,291 46,506	493,270 28,313	338,149 11,636	334,959 28,313
Total	635,797	521,583	349,785	363,272

Performance

Strategy: To hold monthly department head meetings.

Performance Measures	Actual '14	Actual '15	Projected '16	Target '17
Department head meetings held	12	12	12	

Program 3. Policy & Planning

Joyce Linehan, Director, Organization 111300

Program Description

The Policy and Planning Program supports the Mayor in setting priorities in conjunction with Cabinet officers and line departments. In addition, the Policy and Planning Program is responsible for the overall implementation of the Mayor's initiatives.

Operating Budget	Actual '14	Actual '15	Approp '16	Budget '17
Personnel Services Non Personnel	857,843 672	477,957 0	958,257 29,000	1,305,711 169,000
Total	<i>858,515</i>	477,957	987,257	1,474,711

Program 4. New Urban Mechanics

Kristopher Carter, Manager, Organization 111400

Program Description

New Urban Mechanics is an approach to civic innovation focused on delivering transformative City services to Boston's residents. The principles of New Urban Mechanics involves collaborating with constituents, focusing on the basics of government, and pushing for bolder ideas. The office focuses on a broad range of areas from increasing civic participation, to improving City streets, to boosting educational outcomes.

Operating Budget	Actual '14	Actual '15	Approp '16	Budget '17
Personnel Services Non Personnel	160,134 0	271,977 6,001	378,176 11,000	334,581 34,800
Total	160,134	277,978	389,176	369,381

Performance

Strategy: To enhance the evaluation of these experiments through collaborations with universities.

Performance Measures	Actual '14	Actual '15	Projected '16	Target '17
% of current experiments being documented.	100%	100%	100%	
% of current experiments being evaluated.	40%	45%	45%	

Strategy: To improve our local outreach in order to source more new ideas for Boston.

Performance Measures	Actual '14	Actual '15	Projected '16	Target '17
Number of innovators met and ideas pitched.	150	300	300	

Strategy: To share the learnings of these experiments broadly and to scale those that worked.

Performance Measures	Actual '14	Actual '15	Projected '16	Target '17
Number of experiments scaled in Boston Number of experiments scaled to other cities.	4 3	8 5	8 5	

Strategy: To support and manage experiments, particularly in the areas of education, civic engagement, and streetscape design.

Performance Measures	Actual '14	Actual '15	Projected '16	Target '17
Number of experiments supported.	20	58	50	

Program 5. Communications

Laura Oggeri, Manager, Organization 111500

Program Description

The Communications Program uses print and electronic media to inform the public of the City's handling of the local issues that affect them. The program conducts press conferences, arranges media interviews with the Mayor and City officials, issues press releases on events and initiatives, responds to media and public inquiries, and provides photographs of City events and programs for use by outside media outlets and City departments.

The Communications Program was included in Public Information Department prior to FY16.

Operating Budget	Actual '14	Actual '15	Approp '16	Budget '17
Personnel Services	0	0	611,652 42,215	692,804 30,355
Non Personnel <i>Total</i>	<i>0</i>	<i>0</i>	653,867	723,159

External Funds Projects

Chief Resilience Officer Grant

Project Mission

A two year grant administered by the Rockefeller Philanthropy Advisors, Inc, on behalf of the 100 Resilient Cities Initiative. The purpose of this grant is to fund a Chief Resilience Officer for the City of Boston and assist the City in building its capacity to maintain and recover critical functions despite shocks and stresses so that the cities people, communities and systems can bounce back more quickly and emerge stronger from these shocks and stresses.

HBS Service Leadership Fellows Program

Project Mission

The mission of the Harvard Business School Service Leadership Fellows Program is to both enrich the learning experience of the fellow and to provide valuable intellectual resources that will assist the City with strategic public policy analysis. The Harvard Business School has provided annual financial and personnel resources to support this program.

Innovation Delivery Team

Project Mission

The Innovation Delivery Team grant provided by the Bloomberg Philanthropies seeks to provide cities with a method to address any barriers, implement solutions and deliver change more effectively to citizens. Innovation teams or i-teams seek to reduce the risks associated with innovation, and provide mayors and city leaders with assurance in their ability to develop and implement effective solutions to their highest-priority problems. The grant to the City of Boston totals \$1,350,000 over three years.

Innovations in American Government

Project Mission

The Ash Center Grant is to support communication about the replication of Innovations in American Government finalists.

Mayor's Office Capital Budget

Overview

The Mayor's Office of New Urban Mechanics is charged with supporting innovation across all cabinets and departments and which focus on creating experiences for residents that are engaging, smart, and transparent.

FY17 Major Initiatives

• The Innovation Fund will work to address transportation and environmental challenges; make government more accessible and streets more dynamic; and support projects that improve the online experience.

Capital Budget Expenditures	Total Actual '14	Total Actual '15	Estimated '16	Total Projected '17
Total Department	0	0	300,000	100,000

Mayor's Office Project Profiles

INNOVATION FUND

Project Mission

Work across departments to deploy innovative improvements on streets, online, and in schools using technology and cutting edge design.

Managing Department, Office of New Urban Mechanics *Status,* Implementation Underway *Location,* Various neighborhoods *Operating Impact,* No

Authorizations					
			N	Non Capital	
Source	Existing	FY17	Future	Fund	Total
City Capital	400,000	0	0	0	400,000
Grants/Other	0	0	0	0	0
Total	400,000	0	0	0	400,000
Expenditures (Actual and Planned)					
	Thru				
Source	6/30/15	FY16	FY17	FY18-21	Total
City Capital	0	50,000	100,000	250,000	400,000
Grants/Other	0	0	0	0	0
Total	0	50,000	100,000	250,000	400,000

Election Department Operating Budget

Dion Irish, Commissioner, Appropriation 121

Department Mission

The mission of the Election Department is to ensure that all municipal, state and federal elections conducted within the City of Boston are properly managed in accordance with City, state and federal laws. The Department also seeks to ensure that all eligible citizens are registered to vote and that a comprehensive juror list is provided to the State Jury Commissioner.

Selected Performance Strategies

Administration

- To conduct all elections in accordance with applicable laws.
- To conduct the absentee ballot process.
- To properly train and equip election-day officials.

Election Activities

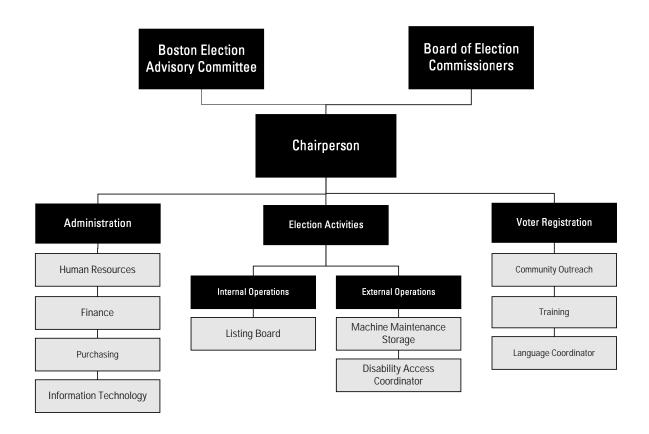
• To respond to all voter inquiries and concerns.

Annual Listing

• To provide a comprehensive jury list to the Jury Commissioner each year.

Operating Budget	Division Name	Total Actual '14	Total Actual '15	Total Approp '16	Total Budget '17
	Election Division Listing Board	3,149,095 491,937	2,791,864 540,870	3,959,559 544,065	3,818,791 510,551
	Total	3,641,032	3,332,734	4,503,624	4,329,342
Operating Budget		Actual '14	Actual '15	Approp '16	Budget '17
	Personnel Services Non Personnel	2,633,733 1,007,299	2,623,377 709,357	3,184,750 1,318,874	3,094,855 1,234,487
	Total	3,641,032	3,332,734	4,503,624	4,329,342

Election Department Operating Budget



Authorizing Statutes

- Enabling Legislation, 1895 Mass. Acts ch. 449.
- Primaries and Elections, M.G.L.A. cc. 50-57; 1913
 Mass. Acts ch. 835, as amended.
- Listing Board, 1938 Mass. Acts ch. 287.
- Election Employees/Civil Service, 1920 Mass. Acts ch. 305.
- "Juries Obligation to Serve, and Lists," M.G.L.A. c. 234A, §§ 4-6, CBC St. 2 §§ 200-245.

Description of Services

The Election Department provides for voter registration, maintenance of election equipment, arrangement for and operation of polling places, certification of nomination papers and referendum petitions, tabulations and certification of election results, operation of a public service counter in Boston City Hall, and mailings to residents on voter registration and Election Day activities. The Department also conducts a census of Boston residents ages 17 years and older.

Department History

Personnel Services		FY14 Expenditure	FY15 Expenditure	FY16 Appropriation	FY17 Adopted	Inc/Dec 16 vs 17
	51000 Permanent Employees 51100 Emergency Employees 51200 Overtime 51600 Unemployment Compensation 51700 Workers' Compensation	1,516,790 787,021 321,460 8,462 0	1,640,524 711,569 264,000 7,284 0	1,817,811 989,439 370,000 7,500 0	1,924,169 886,852 276,334 7,500 0	106,358 -102,587 -93,666 0 0
	Total Personnel Services	2,633,733	2,623,377	3,184,750	3,094,855	-89,895
Contractual Services		FY14 Expenditure	FY15 Expenditure	FY16 Appropriation	FY17 Adopted	Inc/Dec 16 vs 17
	52100 Communications 52200 Utilities 52400 Snow Removal 52500 Garbage/Waste Removal 52600 Repairs Buildings & Structures 52700 Repairs & Service of Equipment 52800 Transportation of Persons 52900 Contracted Services Total Contractual Services	191,741 0 0 0 0 0 19,504 1,325 454,956 667,526	81,078 0 0 0 0 14,272 1,825 235,517 332,692	166,900 0 0 0 0 18,750 1,600 587,400 774,650	109,067 0 0 0 0 18,750 1,600 474,600 604,017	-57,833 0 0 0 0 0 0 0 -112,800 -170,633
Supplies & Materials		FY14 Expenditure	FY15 Expenditure	FY16 Appropriation	FY17 Adopted	Inc/Dec 16 vs 17
	53000 Auto Energy Supplies 53200 Food Supplies 53400 Custodial Supplies 53500 Med, Dental, & Hosp Supply 53600 Office Supplies and Materials 53700 Clothing Allowance 53800 Educational Supplies & Mat	9,726 3,984 0 0 248,507	6,921 4,000 0 303,586	17,550 6,000 0 0 338,800 1,500	14,383 6,000 0 0 403,967 1,500	-3,167 0 0 0 65,167
	53900 Educational Supplies & Materials Total Supplies & Materials	0 0 262,217	0 0 314,507	0 10,000 373,850	36,000 461,850	0 26,000 88,000
Current Chgs & Oblig	53900 Misc Supplies & Materials	0	0	10,000	36,000	26,000
Current Chgs & Oblig	53900 Misc Supplies & Materials	0 262,217	0 314,507	10,000 373,850	36,000 461,850	26,000 88,000
Current Chgs & Oblig Equipment	53900 Misc Supplies & Materials Total Supplies & Materials 54300 Workers' Comp Medical 54400 Legal Liabilities 54500 Aid To Veterans 54600 Current Charges H&I 54700 Indemnification 54900 Other Current Charges	0 262,217 FY14 Expenditure 0 0 0 0 0 51,569	0 314,507 FY15 Expenditure 0 0 0 0 0 10,184	10,000 373,850 FY16 Appropriation 0 0 0 0 118,400	36,000 461,850 FY17 Adopted 0 0 0 0 142,633	26,000 88,000 Inc/Dec 16 vs 17 0 0 0 0 0 24,233
	53900 Misc Supplies & Materials Total Supplies & Materials 54300 Workers' Comp Medical 54400 Legal Liabilities 54500 Aid To Veterans 54600 Current Charges H&I 54700 Indemnification 54900 Other Current Charges	0 262,217 FY14 Expenditure 0 0 0 0 51,569 51,569	0 314,507 FY15 Expenditure 0 0 0 0 10,184 10,184	10,000 373,850 FY16 Appropriation 0 0 0 0 118,400 118,400	36,000 461,850 FY17 Adopted 0 0 0 0 142,633 142,633	26,000 88,000 Inc/Dec 16 vs 17 0 0 0 0 24,233 24,233
	53900 Misc Supplies & Materials Total Supplies & Materials 54300 Workers' Comp Medical 54400 Legal Liabilities 54500 Aid To Veterans 54600 Current Charges H&I 54700 Indemnification 54900 Other Current Charges Total Current Chgs & Oblig 55000 Automotive Equipment 55400 Lease/Purchase 55600 Office Furniture & Equipment 55900 Misc Equipment	0 262,217 FY14 Expenditure 0 0 0 0 0 0 51,569 51,569 FY14 Expenditure 0 25,987 0 0 0	0 314,507 FY15 Expenditure 0 0 0 0 10,184 10,184 FY15 Expenditure 0 51,974 0 0	10,000 373,850 FY16 Appropriation 0 0 0 0 118,400 118,400 FY16 Appropriation 0 51,974 0 0	36,000 461,850 FY17 Adopted 0 0 0 142,633 142,633 FY17 Adopted 0 25,987 0 0	26,000 88,000 Inc/Dec 16 vs 17 0 0 0 24,233 24,233 Inc/Dec 16 vs 17 0 -25,987 0
Equipment	53900 Misc Supplies & Materials Total Supplies & Materials 54300 Workers' Comp Medical 54400 Legal Liabilities 54500 Aid To Veterans 54600 Current Charges H&I 54700 Indemnification 54900 Other Current Charges Total Current Chgs & Oblig 55000 Automotive Equipment 55400 Lease/Purchase 55600 Office Furniture & Equipment 55900 Misc Equipment	0 262,217 FY14 Expenditure 0 0 0 0 51,569 51,569 FY14 Expenditure 0 25,987 0 0 25,987	0 314,507 FY15 Expenditure 0 0 0 0 10,184 10,184 FY15 Expenditure 0 51,974 0 0 51,974	10,000 373,850 FY16 Appropriation 0 0 0 0 118,400 118,400 FY16 Appropriation 0 51,974 0 0 51,974	36,000 461,850 FY17 Adopted 0 0 0 142,633 142,633 FY17 Adopted 0 25,987 0 0 25,987	26,000 88,000 Inc/Dec 16 vs 17 0 0 0 0 24,233 24,233 Inc/Dec 16 vs 17 0 -25,987 0 0

Department Personnel

Title	Union Code	Grade	Position	FY17 Salary	Title	Union Code	Grade	Position	FY17 Salary
Admin Asst	SE1	05	1.00	74,701	Election Operations Asst	SU4	11	2.00	89,758
Admin Asst	SE1	06	2.00	162,811	Head Asst Registrar Of Voters	SE1	10	1.00	113,587
Admin Asst	SE1	07	1.00	89,449	Member Board of Election	EXM	NG	3.00	142,223
Admin Secretary	SU4	14	1.00	46,779	Prin Admin Assistant	SE1	08	1.00	97,399
Asst Reg Voters	SU4	11	7.00	289,622	Prin Asst Registrar of Voters	SU4	15	3.00	175,296
Chairperson	CDH	NG	1.00	110,302	Senior Admin Asst	SE1	07	1.00	89,449
Community Outreach Asst	SU4	11	1.00	48,818	Senior Clerk	SU4	08	3.00	104,118
Director	CDH	NG	1.00	92,971	Sr Asst Registrar of Voters	SU4	13	2.00	105,572
					Sr Data Proc Sys Analyst	SE1	08	1.00	67,624
					Total			32	1,900,478
					Adjustments				
					Differential Payments				0
					Other				23,692
					Chargebacks				0
					Salary Savings				0
					FY17 Total Request				1,924,170

Election Division Operating Budget

Dion Irish, Commissioner, Appropriation 121

Division Mission

The Election Division prepares for and conducts municipal, state, and federal elections in accordance with all applicable laws.

Selected Performance Strategies

Administration

- To conduct all elections in accordance with applicable laws.
- To conduct the absentee ballot process.
- To properly train and equip election-day officials.

Election Activities

• To respond to all voter inquiries and concerns.

Operating Budget	Program Name	Total Actual '14	Total Actual '15	Total Approp '16	Total Budget '17
	Administration Voter Registration Election Activities Total	750,502 281,485 2,117,108 3,149,095	703,866 277,896 1,810,102 2,791,864	730,097 335,475 2,893,987 3,959,559	730,869 351,409 2,736,513 3,818,791
Operating Budget		Actual '14	Actual '15	Approp '16	Budget '17

Operating Budget	Actual '14	Actual '15	Approp '16	Budget '17
Personnel Services Non Personnel	2,352,717 796,378	2,316,509 475,355	2,887,185 1,072,374	2,788,304 1,030,487
Total	3,149,095	2,791,864	3,959,559	3,818,791

Election Division Operating Budget

Description of Services

The Election Division conducts all municipal, state, and federal elections within the City of Boston. The Division handles registration of voters, maintains all election equipment, organizes and conducts elections, and tabulates and certifies election results.

Division History

		FY14 Expenditure	FY15 Expenditure	FY16 Appropriation	FY17 Adopted	Inc/Dec 16 vs 17
	51000 Permanent Employees 51100 Emergency Employees 51200 Overtime 51600 Unemployment Compensation 51700 Workers' Compensation	1,377,409 672,099 294,747 8,462 0	1,487,601 583,759 237,865 7,284 0	1,656,276 893,409 330,000 7,500 0	1,757,341 787,129 236,334 7,500 0	101,065 -106,280 -93,666 0
	Total Personnel Services	2,352,717	2,316,509	2,887,185	2,788,304	-98,881
Contractual Services		FY14 Expenditure	FY15 Expenditure	FY16 Appropriation	FY17 Adopted	Inc/Dec 16 vs 17
	52100 Communications 52200 Utilities 52400 Snow Removal 52500 Garbage/Waste Removal 52600 Repairs Buildings & Structures 52700 Repairs & Service of Equipment 52800 Transportation of Persons 52900 Contracted Services Total Contractual Services	191,741 0 0 0 0 19,504 1,325 427,650 640,220	81,078 0 0 0 14,272 1,750 211,300 308,400	166,900 0 0 0 18,750 1,600 559,400 746,650	109,067 0 0 0 0 18,750 1,600 446,600 576,017	-57,833 0 0 0 0 0 0 -112,800 -170,633
Supplies & Materials		FY14 Expenditure	FY15 Expenditure	FY16 Appropriation	FY17 Adopted	Inc/Dec 16 vs 17
	53000 Auto Energy Supplies 53200 Food Supplies 53400 Custodial Supplies 53500 Med, Dental, & Hosp Supply 53600 Office Supplies and Materials 53700 Clothing Allowance	9,726 3,984 0 0 64,892 0	6,921 4,000 0 0 93,876	17,550 6,000 0 0 121,800 0	14,383 6,000 0 0 229,467 0	-3,167 0 0 0 107,667 0
	53800 Educational Supplies & Mat 53900 Misc Supplies & Materials Total Supplies & Materials	0 0 78,602	0 0 104,797	0 10,000 155,350	0 36,000 285,850	0 26,000 130,500
Current Chgs & Oblig	53900 Misc Supplies & Materials	0	0	10,000	36,000	26,000
Current Chgs & Oblig	53900 Misc Supplies & Materials	0 78,602	0 104,797	10,000 155,350	36,000 285,850	26,000 130,500
Current Chgs & Oblig Equipment	53900 Misc Supplies & Materials Total Supplies & Materials 54300 Workers' Comp Medical 54400 Legal Liabilities 54500 Aid To Veterans 54600 Current Charges H&I 54700 Indemnification 54900 Other Current Charges	0 78,602 FY14 Expenditure 0 0 0 0 0 51,569	0 104,797 FY15 Expenditure 0 0 0 0 0 10,184	10,000 155,350 FY16 Appropriation 0 0 0 0 118,400	36,000 285,850 FY17 Adopted 0 0 0 0 142,633	26,000 130,500 Inc/Dec 16 vs 17 0 0 0 0 0 24,233
	53900 Misc Supplies & Materials Total Supplies & Materials 54300 Workers' Comp Medical 54400 Legal Liabilities 54500 Aid To Veterans 54600 Current Charges H&I 54700 Indemnification 54900 Other Current Charges	0 78,602 FY14 Expenditure 0 0 0 0 51,569 51,569	0 104,797 FY15 Expenditure 0 0 0 0 0 10,184 10,184	10,000 155,350 FY16 Appropriation 0 0 0 0 118,400 118,400	36,000 285,850 FY17 Adopted 0 0 0 0 142,633 142,633	26,000 130,500 Inc/Dec 16 vs 17 0 0 0 0 24,233 24,233
	53900 Misc Supplies & Materials Total Supplies & Materials 54300 Workers' Comp Medical 54400 Legal Liabilities 54500 Aid To Veterans 54600 Current Charges H&I 54700 Indemnification 54900 Other Current Charges Total Current Chgs & Oblig 55000 Automotive Equipment 55400 Lease/Purchase 55600 Office Furniture & Equipment 55900 Misc Equipment	78,602 FY14 Expenditure 0 0 0 0 51,569 51,569 FY14 Expenditure 0 25,987 0 0	0 104,797 FY15 Expenditure 0 0 0 0 0 10,184 10,184 FY15 Expenditure 0 51,974 0	10,000 155,350 FY16 Appropriation 0 0 0 0 118,400 118,400 FY16 Appropriation 0 51,974 0 0	36,000 285,850 FY17 Adopted 0 0 0 142,633 142,633 FY17 Adopted 0 25,987 0 0	26,000 130,500 Inc/Dec 16 vs 17 0 0 0 24,233 24,233 Inc/Dec 16 vs 17 0 -25,987 0
Equipment	53900 Misc Supplies & Materials Total Supplies & Materials 54300 Workers' Comp Medical 54400 Legal Liabilities 54500 Aid To Veterans 54600 Current Charges H&I 54700 Indemnification 54900 Other Current Charges Total Current Chgs & Oblig 55000 Automotive Equipment 55400 Lease/Purchase 55600 Office Furniture & Equipment 55900 Misc Equipment	0 78,602 FY14 Expenditure 0 0 0 0 51,569 51,569 FY14 Expenditure 0 25,987 0 0	0 104,797 FY15 Expenditure 0 0 0 0 10,184 10,184 FY15 Expenditure 0 51,974 0 0	10,000 155,350 FY16 Appropriation 0 0 0 0 118,400 118,400 FY16 Appropriation 0 51,974 0 0 51,974	36,000 285,850 FY17 Adopted 0 0 0 0 142,633 142,633 FY17 Adopted 0 25,987 0 0 25,987	26,000 130,500 Inc/Dec 16 vs 17 0 0 0 0 24,233 24,233 Inc/Dec 16 vs 17 0 -25,987 0 0

Division Personnel

Title	Union Code	Grade	Position	FY17 Salary	Title	Union Code	Grade	Position	FY17 Salary
Admin Asst	SE1	06	2.00	162,811	Head Asst Registrar Of Voters	SE1	10	1.00	113,587
Admin Asst	SE1	07	1.00	89,449	Member Board of Election	EXM	NG	3.00	142,223
Admin Secretary	SU4	14	1.00	46,779	Prin Admin Assistant	SE1	80	1.00	97,399
Asst Reg Voters	SU4	11	7.00	289,622	Prin Asst Registrar of Voters	SU4	15	3.00	175,296
Chairperson	CDH	NG	1.00	110,302	Senior Admin Asst	SE1	07	1.00	89,449
Community Outreach Asst	SU4	11	1.00	48,818	Senior Clerk	SU4	80	3.00	104,118
Director	CDH	NG	1.00	92,971	Sr Asst Registrar Of Voters	SU4	13	2.00	105,572
					Sr Data Proc Sys Analyst	SE1	80	1.00	67,624
					Total			29	1,736,019
					Adjustments				
					Differential Payments				0
					Other				21,323
					Chargebacks				0
					Salary Savings				0
					FY17 Total Request	•			1,757,342

Program 1. Administration

Dion Irish, Commissioner, Organization 121100

Program Description

The Administration Program provides overall administrative and management support to the Election Department, including managing staff and Election Day employee attendance, hiring and compensation, handling complaints, and monitoring the performance of each of the Department's programs.

Operating Budget		Actual '14	Actual '15	Approp '16	Budget '17
	Personnel Services Non Personnel	486,697 263,805	518,562 185,304	539,023 191,074	534,382 196,487
	Total	750,502	703,866	730,097	730,869
Performance					
Strategy: To certify signatures	for nomination papers.				
	Performance Measures	Actual '14	Actual '15	Projected '16	Target '17
	Initiative petitions processed Nomination papers certified	7,535 14,823	1,724 4,120	18,257 2,668	1,500 5,000
Strategy: To conduct all election	ons in accordance with applicable laws.				
	Performance Measures	Actual '14	Actual '15	Projected '16	Target '17
	Elections held	7	4	5	2
Strategy: To conduct the abser	ntee ballot process.				
	Performance Measures	Actual '14	Actual '15	Projected '16	Target '17
	% voting absentee ballot for this Election	6%	3%	2.2%	3%
Strategy: To process Election I	Day employees payroll in a timely manner.				
	Performance Measures	Actual '14	Actual '15	Projected '16	Target '17
	Bilingual poll workers	1,026	986	1,074	1,400
Strategy: To properly train and	l equip election day officials.				
	Performance Measures	Actual '14	Actual '15	Projected '16	Target '17
	Election officers hired	4,185	3,548	4,219	5,100

Program 2. Voter Registration

Dion Irish, Manager, Organization 121300

Program Description

The Voter Registration Program works to promote voting among eligible City of Boston residents in accordance with state laws. The Voter Registration Program registers voters, maintains accurate and up-to-date lists of registered voters, keeps a master voting list of eligible Boston voters, and provides information to voters about registration and the voting process.

Operating Budget	Actual '14	Actual '15	Approp '16	Budget '17
Personnel Services Non Personnel	265,420 16,065	251,335 26,561	314,475 21,000	327,909 23,500
Total	281,485	277,896	335,475	351,409

Performance

Strategy: To provide voter registration to all eligible residents.

Performance Measures	Actual '14	Actual '15	Projected '16	Target '17
# of Chinese Precincts to provide language assistance to	48	50	57	65
# of Vietnamese Precincts to provide assistance to	37	40	43	40
Forms received from the Registry of Motor Vehicles	41,142	31,654	89,480	33,000
New voter registrations processed	27,716	24,132	48,647	31,000
Registration forms from direct community outreach	17,661	14,819	2,400	10,000
Registration forms from registrations at high school-Actual	476	681	659	1,000
Total Residents over 17 years of age	522,460	455,683	498,246	535,000

Program 3. Election Activities

Dion Irish, Manager, Organization 121400

Program Description

The Election Activities Program manages all activities related to the conduct of elections in the City of Boston, certifies nomination papers, provides all material for polling locations, trains election day officials, conducts the absentee ballot process, tabulates and certifies election results, registers voters, and responds to inquiries regarding voter status. The Election Activities Program is also responsible for equipping election sites with the proper equipment.

Operating Budget	Actual '14	Actual '15	Approp '16	Budget '17
Personnel Services Non Personnel	1,600,600 516,508	1,546,612 263,490	2,033,687 860,300	1,926,013 810,500
Total	2,117,108	1,810,102	2,893,987	2,736,513

Performance

Strategy: To conduct all elections in accordance with applicable laws.

Performance Measures	Actual '14	Actual '15	Projected '16	Target '17
Community meetings and events attended	34	26	16	25
Dissemination of election materials and information	4,621	3,766	4,396	6,000
Language assistance and bilingual materials provided	3,523	3,766	4,396	5,500
Registration forms and certificates distributed	279	176	115	200

Strategy: To respond to all voter inquiries and concerns.

Performance Measures	Actual '14	Actual '15	Projected '16	Target '17
Responses to emails from the general public	787	870	860	1,000
Responses to requests for public information	328	241	240	300
Voter inquiries and concerns responded to	208	65	100	100

Listing Board Operating Budget

Dion Irish, Commissioner, Appropriation 128

Division Mission

The Listing Board's mission is to produce, on an annual basis, a listing of all residents of the City of Boston who are age 17 years or older. This list must be provided to the Jury Commissioner each year.

Selected Performance Strategies

Annual Listing

 $\bullet\,$ To provide a comprehensive jury list to the Jury Commissioner each year.

Operating Budget	Program Name	Total Actual '14	Total Actual '15	Total Approp '16	Total Budget '17
	Annual Listing	491,937	540,870	544,065	510,551
	Total	491,937	540,870	544,065	510,551
Operating Budget		Actual '14	Actual '15	Approp '16	Budget '17
	Personnel Services Non Personnel	281,016 210,921	306,868 234,002	297,565 246,500	306,551 204,000
	Total	491,937	540,870	544,065	510,551

Listing Board Operating Budget

Description of Services

The Listing Board is responsible for an annual listing of Boston residents age 17 or older. The Listing Board prepares an Annual Listing of Residents and a Jury List and verifies voters eligible to vote in elections.

Division History

Personnel Services		FY14 Expenditure	FY15 Expenditure	FY16 Appropriation	FY17 Adopted	Inc/Dec 16 vs 17
	51000 Permanent Employees 51100 Emergency Employees 51200 Overtime 51600 Unemployment Compensation 51700 Workers' Compensation Total Personnel Services	139,381 114,922 26,713 0 0	152,923 127,810 26,135 0 0 306,868	161,535 96,030 40,000 0 0 297,565	166,828 99,723 40,000 0 0 306,551	5,293 3,693 0 0 0
Contractual Services	Total Total More Solvices	FY14 Expenditure	FY15 Expenditure	FY16 Appropriation	FY17 Adopted	Inc/Dec 16 vs 17
	52100 Communications 52200 Utilities 52400 Snow Removal 52500 Garbage/Waste Removal 52600 Repairs Buildings & Structures 52700 Repairs & Service of Equipment 52800 Transportation of Persons 52900 Contracted Services Total Contractual Services	0 0 0 0 0 0 0 27,306 27,306	0 0 0 0 0 0 75 24,217 24,292	0 0 0 0 0 0 0 0 28,000 28,000	0 0 0 0 0 0 0 0 28,000 28,000	0 0 0 0 0 0 0
Supplies & Materials		FY14 Expenditure	FY15 Expenditure	FY16 Appropriation	FY17 Adopted	Inc/Dec 16 vs 17
	53000 Auto Energy Supplies 53200 Food Supplies 53400 Custodial Supplies 53500 Med, Dental, & Hosp Supply 53600 Office Supplies and Materials 53700 Clothing Allowance 53800 Educational Supplies & Mat	0 0 0 0 183,615 0	0 0 0 0 209,710 0	0 0 0 0 217,000 1,500	0 0 0 0 174,500 1,500	0 0 0 0 -42,500 0
	53900 Misc Supplies & Materials Total Supplies & Materials	0 183,615	0 209,710	0 218,500	0 176,000	0 -42,500
Current Chgs & Oblig	53900 Misc Supplies & Materials				_	
Current Chgs & Oblig	53900 Misc Supplies & Materials	183,615	209,710	218,500	176,000	-42,500
Current Chgs & Oblig Equipment	53900 Misc Supplies & Materials Total Supplies & Materials 54300 Workers' Comp Medical 54400 Legal Liabilities 54500 Aid To Veterans 54600 Current Charges H&I 54700 Indemnification 54900 Other Current Charges	183,615 FY14 Expenditure 0 0 0 0 0 0 0 0	209,710 FY15 Expenditure 0 0 0 0 0 0 0 0	218,500 FY16 Appropriation 0 0 0 0 0 0 0 0	176,000 FY17 Adopted 0 0 0 0 0 0 0 0	-42,500 Inc/Dec 16 vs 17 0 0 0 0 0 0 0
	53900 Misc Supplies & Materials Total Supplies & Materials 54300 Workers' Comp Medical 54400 Legal Liabilities 54500 Aid To Veterans 54600 Current Charges H&I 54700 Indemnification 54900 Other Current Charges	183,615 FY14 Expenditure 0 0 0 0 0 0 0 0	209,710 FY15 Expenditure 0 0 0 0 0 0 0 0	218,500 FY16 Appropriation 0 0 0 0 0 0 0 0	176,000 FY17 Adopted 0 0 0 0 0 0 0 0	-42,500 Inc/Dec 16 vs 17 0 0 0 0 0 0 0 0
	53900 Misc Supplies & Materials Total Supplies & Materials 54300 Workers' Comp Medical 54400 Legal Liabilities 54500 Aid To Veterans 54600 Current Charges H&I 54700 Indemnification 54900 Other Current Charges Total Current Chgs & Oblig 55000 Automotive Equipment 55400 Lease/Purchase 55600 Office Furniture & Equipment 55900 Misc Equipment	183,615 FY14 Expenditure 0 0 0 0 0 0 FY14 Expenditure 0 0 0 0 0 0 0 0 0 0 0 0 0 0 0 0 0 0	209,710 FY15 Expenditure 0 0 0 0 0 0 FY15 Expenditure 0 0 0 0 0 0 0 0 0 0 0 0 0 0 0 0 0 0	218,500 FY16 Appropriation 0 0 0 0 0 0 FY16 Appropriation 0 FY16 Appropriation 0 0 0 0 0 0 0 0 0 0 0 0 0 0 0 0 0 0	176,000 FY17 Adopted 0 0 0 0 0 0 FY17 Adopted 0 0 0 0 0 0 0 0 0 0 0 0 0 0 0 0 0 0	-42,500 Inc/Dec 16 vs 17 0 0 0 0 0 0 Inc/Dec 16 vs 17
Equipment	53900 Misc Supplies & Materials Total Supplies & Materials 54300 Workers' Comp Medical 54400 Legal Liabilities 54500 Aid To Veterans 54600 Current Charges H&I 54700 Indemnification 54900 Other Current Charges Total Current Chgs & Oblig 55000 Automotive Equipment 55400 Lease/Purchase 55600 Office Furniture & Equipment 55900 Misc Equipment	183,615 FY14 Expenditure 0 0 0 0 0 0 FY14 Expenditure 0 0 0 0 0 0 0 0 0 0 0 0 0 0 0 0 0 0	209,710 FY15 Expenditure 0 0 0 0 0 0 FY15 Expenditure 0 0 0 0 0 0 0 0 0 0 0 0 0 0 0 0 0 0	218,500 FY16 Appropriation 0 0 0 0 0 0 FY16 Appropriation 0 0 0 0 0 0 0 0 0 0 0 0 0 0 0 0 0 0	176,000 FY17 Adopted 0 0 0 0 0 FY17 Adopted 0 0 0 0 0 0 0 0 0 0 0 0 0 0 0 0 0 0	-42,500 Inc/Dec 16 vs 17 0 0 0 0 0 0 Inc/Dec 16 vs 17

Division Personnel

Title	Union Code	Grade	Position	FY17 Salary	Title	Union Code	Grade	Position	FY17 Salary
Admin Asst	SE1	05	1.00	74,701	Election Operations Asst	SU4	11	2.00	89,758
					Total			3	164,459
					Adjustments				
					Differential Payments				0
					Other				2,369
					Chargebacks				0
					Salary Savings				0
					FY17 Total Request			166,828	

Program 1. Annual Listing

Sabino Piemonte, Manager, Organization 128100

Program Description

The Annual Listing is mandated by the Commonwealth to provide annually, a list of all residents 17 years of age and older to the Jury Commission. This list is compiled through an annual citywide census including residents of multiple dwelling units, nursing homes, shelters and college residences.

Operating Budget	Actual '14	Actual '15	Approp '16	Budget '17
Personnel Services Non Personnel	281,016 210,921	306,868 234,002	297,565 246,500	306,551 204,000
Total	491,937	540,870	544,065	510,551

Performance

Strategy: To provide a comprehensive jury list to the Jury Commissioner each year.

Performance Measures	Actual '14	Actual '15	Projected '16	Target '17
Annual listing submitted to the State Jury Commissioner	529,460	455,683	500,000	535,000

Law Department Operating Budget

Eugene L. O'Flaherty, Corporation Counsel, Appropriation 151

Department Mission

The mission of the Law Department is to provide a high level of professional legal services to its clients, the Mayor, City Council and City departments, supporting all official capacities within City government, in a timely and cost effective manner. Law Department personnel are committed to upholding the highest ethical standards and to assuming a professional and caring attitude toward their clients, and among themselves.

Selected Performance Strategies

Operations

• To maximize the recovery of funds to the City, including delinquent taxes.

Litigation

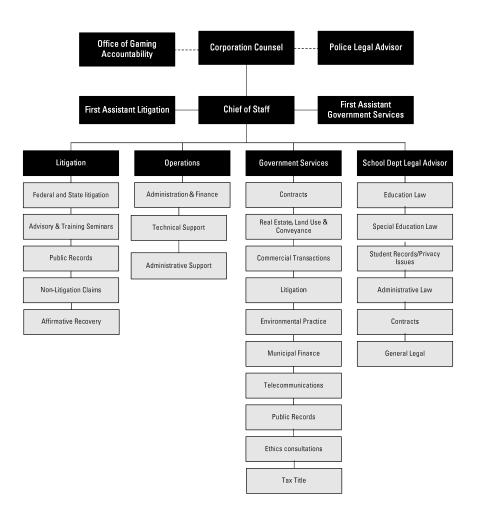
• To defend the City against legal claims.

Government Services

 To provide consultation services that include rendering legal opinions, drafting and approving legal instruments such as contracts, agreements, licensing and indemnity agreements, zoning issues, public record requests and subpoena responses.

Operating Budget	Program Name	Total Actual '14	Total Actual '15	Total Approp '16	Total Budget '17
	Operations Litigation Government Services Office of Gaming & Accountability	1,836,944 1,988,055 2,112,484 0	1,926,683 2,894,424 1,162,282 9,173	2,038,465 1,989,207 1,330,444 686,103	1,696,635 2,222,309 1,866,260 87,240
	Total	5,937,483	5,992,562	6,044,219	5,872,444
External Funds Budget	Fund Name	Total Actual '14	Total Actual '15	Total Approp '16	Total Budget '17
	Third Party Property Damages	0	0	500,000	500,000
	Total	0	0	500,000	500,000
Operating Budget		Actual '14	Actual '15	Approp '16	Budget '17
	Personnel Services Non Personnel	3,701,898 2,235,585	3,734,496 2,258,066	3,942,011 2,102,208	3,783,462 2,088,982
	Total	5,937,483	5,992,562	6,044,219	5,872,444

Law Department Operating Budget



Authorizing Statutes

- General Responsibilities of Law Department and Corporation Counsel, CBC Ord. C.5, s. 8.1.
- Appointment of Corporation Counsel, CBC Ord. C.2, s. 7.1.

Description of Services

The Law Department supervises approximately 60 attorneys citywide. The Department also directly supervises approximately 25 support staff employees who work with the legal staff. The Department is responsible for handling court litigation, administrative hearings, appellate reviews, advisory opinions/memoranda, drafting and approving legal instruments, drafting and analyzing legislation, and providing general legal counsel.

Department History

Personnel Services		FY14 Expenditure	FY15 Expenditure	FY16 Appropriation	FY17 Adopted	Inc/Dec 16 vs 17
	51000 Permanent Employees 51100 Emergency Employees 51200 Overtime	3,674,404 0 0	3,734,496 0 0	3,942,011 0 0	3,783,462 0 0	-158,549 0 0
	51600 Unemployment Compensation 51700 Workers' Compensation	27,494 0	0	0	0	0
	Total Personnel Services	3,701,898	3,734,496	3,942,011	3,783,462	-158,549
Contractual Services		FY14 Expenditure	FY15 Expenditure	FY16 Appropriation	FY17 Adopted	Inc/Dec 16 vs 17
	52100 Communications 52200 Utilities 52400 Snow Removal 52500 Garbage/Waste Removal 52600 Repairs Buildings & Structures 52700 Repairs & Service of Equipment 52800 Transportation of Persons 52900 Contracted Services Total Contractual Services	18,630 0 0 0 0 5,409 6,967 2,097,283 2,128,289	1,300 0 0 0 0 4,182 10,071 2,148,643 2,164,196	18,500 0 0 0 0 5,570 7,000 1,933,183 1,964,253	19,300 0 0 0 0 5,800 9,700 1,937,000 1,971,800	800 0 0 0 0 230 2,700 3,817 7,547
Supplies & Materials		FY14 Expenditure	FY15 Expenditure	FY16 Appropriation	FY17 Adopted	Inc/Dec 16 vs 17
	53000 Auto Energy Supplies 53200 Food Supplies 53400 Custodial Supplies 53500 Med, Dental, & Hosp Supply 53600 Office Supplies and Materials 53700 Clothing Allowance 53800 Educational Supplies & Mat 53900 Misc Supplies & Materials	82 0 533 0 20,712 0 0	51 0 68 0 13,735 0 0	137 0 250 0 19,500 0 0	130 0 250 0 18,000 0	-7 0 0 0 -1,500 0 0
					ŭ	-
Comment Obers & Oblig	Total Supplies & Materials	21,327	13,854	19,887	18,380	-1,507
Current Chgs & Oblig					ŭ	-
Current Chgs & Oblig Equipment	Total Supplies & Materials 54300 Workers' Comp Medical 54400 Legal Liabilities 54500 Aid To Veterans 54600 Current Charges H&I 54700 Indemnification 54900 Other Current Charges	21,327 FY14 Expenditure 0 0 0 0 0 0 81,885	13,854 FY15 Expenditure 0 0 0 0 75,516	19,887 FY16 Appropriation 0 0 0 0 115,068	18,380 FY17 Adopted 0 0 0 0 98,802	-1,507 Inc/Dec 16 vs 17 0 0 0 0 0 -16,266
	Total Supplies & Materials 54300 Workers' Comp Medical 54400 Legal Liabilities 54500 Aid To Veterans 54600 Current Charges H&I 54700 Indemnification 54900 Other Current Charges	21,327 FY14 Expenditure 0 0 0 0 0 81,885 81,885	13,854 FY15 Expenditure 0 0 0 0 75,516 75,516	19,887 FY16 Appropriation 0 0 0 0 115,068 115,068	18,380 FY17 Adopted 0 0 0 0 98,802 98,802	-1,507 Inc/Dec 16 vs 17 0 0 0 0 -16,266 -16,266
	Total Supplies & Materials 54300 Workers' Comp Medical 54400 Legal Liabilities 54500 Aid To Veterans 54600 Current Charges H&I 54700 Indemnification 54900 Other Current Charges Total Current Chgs & Oblig 55000 Automotive Equipment 55400 Lease/Purchase 55600 Office Furniture & Equipment 55900 Misc Equipment	21,327 FY14 Expenditure 0 0 0 0 81,885 81,885 FY14 Expenditure 0 0 0 4,084	13,854 FY15 Expenditure 0 0 0 75,516 75,516 FY15 Expenditure 0 0 1,905 2,595	19,887 FY16 Appropriation 0 0 0 0 115,068 115,068 FY16 Appropriation 0 0 1,000 2,000	18,380 FY17 Adopted 0 0 0 0 98,802 98,802 FY17 Adopted 0 0 0 0 0 0 0 0 0	-1,507 Inc/Dec 16 vs 17 0 0 0 0 -16,266 -16,266 Inc/Dec 16 vs 17 0 0 -1,000 -2,000
Equipment	Total Supplies & Materials 54300 Workers' Comp Medical 54400 Legal Liabilities 54500 Aid To Veterans 54600 Current Charges H&I 54700 Indemnification 54900 Other Current Charges Total Current Chgs & Oblig 55000 Automotive Equipment 55400 Lease/Purchase 55600 Office Furniture & Equipment 55900 Misc Equipment	21,327 FY14 Expenditure 0 0 0 0 81,885 81,885 FY14 Expenditure 0 0 4,084 4,084	13,854 FY15 Expenditure 0 0 0 75,516 75,516 FY15 Expenditure 0 0 1,905 2,595 4,500	19,887 FY16 Appropriation 0 0 0 0 115,068 115,068 FY16 Appropriation 0 0 1,000 2,000 3,000	18,380 FY17 Adopted 0 0 0 0 98,802 98,802 FY17 Adopted 0 0 0 0 0 0 0 0 0 0 0 0 0 0 0 0 0 0	-1,507 Inc/Dec 16 vs 17 0 0 0 0 -16,266 -16,266 Inc/Dec 16 vs 17 0 0 -1,000 -2,000 -3,000

Department Personnel

Title	Union Code	Grade	Position	FY17 Salary	Title	Union Code	Grade	Position	FY17 Salary
ACC - Attorney	EXM	NG	21.00	1,324,248	Exec Assistant	SU4	16	1.00	69,406
ACC - Management	EXM	NG	3.00	291,399	Exec Assistant	SU4	18	1.00	84,405
ACC - Sen Attorney	EXM	NG	7.00	626,658	First Asst Corporation Counsel	EXM	NG	2.00	286,924
Admin Asst	SU4	15	3.00	183,601	Head Clerk & Secretary	SU4	13	1.00	52,786
Admin Asst	SU4	16	1.00	69,406	Office Manager II	EXM	80	1.00	86,302
Claims & Affirm Recovery Analyst	SU4	17	2.00	150,112	Paralegal	EXM	NG	6.00	262,191
Corporation Counsel	CDH	NG	1.00	150,412	Prin Legal Asst	SE1	05	1.00	74,701
DP Sys Analyst - Law	SE1	05	1.00	50,265	Principal Clerk	SU4	10	1.00	46,946
					Total			53	3,809,763
					Adjustments				
					Differential Payments				0
					Other				143,900
					Chargebacks				0
					Salary Savings				-170,200
					FY17 Total Request			•	3,783,463

External Funds History

Personnel Services		FY14 Expenditure	FY15 Expenditure	FY16 Appropriation	FY17 Adopted	Inc/Dec 16 vs 17
	51000 Permanent Employees 51100 Emergency Employees 51200 Overtime 51300 Part Time Employees 51400 Health Insurance 51500 Pension & Annunity 51600 Unemployment Compensation 51700 Workers' Compensation 51800 Indirect Costs	0 0 0 0 0 0 0	0 0 0 0 0 0 0 0	0 0 0 0 0 0 0	0 0 0 0 0 0 0 0	0 0 0 0 0 0 0 0
Contractual Services	Total Personnel Services	0 FY14 Expenditure	0 FY15 Expenditure	0 FY16 Appropriation	0 FY17 Adopted	0 Inc/Dec 16 vs 17
COMPACINAL CONTROLS	52100 Communications 52200 Utilities 52400 Snow Removal 52500 Garbage/Waste Removal 52600 Repairs Buildings & Structures 52700 Repairs & Service of Equipment 52800 Transportation of Persons 52900 Contracted Services Total Contractual Services	0 0 0 0 0 0 0 0	0 0 0 0 0 0 0 0 0	0 0 0 0 500,000 0 0 0 500,000	0 0 0 0 500,000 0 0 0 500,000	0 0 0 0 0 0 0 0
Supplies & Materials		FY14 Expenditure	FY15 Expenditure	FY16 Appropriation	FY17 Adopted	Inc/Dec 16 vs 17
	53000 Auto Energy Supplies 53200 Food Supplies 53400 Custodial Supplies 53500 Med, Dental, & Hosp Supply 53600 Office Supplies and Materials 53700 Clothing Allowance 53800 Educational Supplies & Mat 53900 Misc Supplies & Materials Total Supplies & Materials	0 0 0 0 0 0 0	0 0 0 0 0 0 0 0 0	0 0 0 0 0 0 0	0 0 0 0 0 0 0 0	0 0 0 0 0 0 0 0
Current Chgs & Oblig		FY14 Expenditure	FY15 Expenditure	FY16 Appropriation	FY17 Adopted	Inc/Dec 16 vs 17
	54300 Workers' Comp Medical 54400 Legal Liabilities 54600 Current Charges H&I 54700 Indemnification 54900 Other Current Charges Total Current Chgs & Oblig	0 0 0 0 0	0 0 0 0 0	0 0 0 0 0	0 0 0 0 0	0 0 0 0 0
Equipment		FY14 Expenditure	FY15 Expenditure	FY16 Appropriation	FY17 Adopted	Inc/Dec 16 vs 17
	55000 Automotive Equipment 55400 Lease/Purchase 55600 Office Furniture & Equipment 55900 Misc Equipment Total Equipment	0 0 0 0	0 0 0 0 0	0 0 0 0 0	0 0 0 0	0 0 0 0
Other		FY14 Expenditure	FY15 Expenditure	FY16 Appropriation	FY17 Adopted	Inc/Dec 16 vs 17
	56200 Special Appropriation 57200 Structures & Improvements 58000 Land & Non-Structure Total Other	0 0 0 0	0 0 0 0	0 0 0 0	0 0 0 0	0 0 0 0
	Grand Total	0	0	500,000	500,000	0

Program 1. Operations

Eugene O'Flaherty, Corporation Counsel, Organization 151100

Program Description

The Operations Program provides the Department with the administrative structure and services necessary for the Department to carry out its day-to-day activities under court mandated litigation deadlines. The Operational duties include general managerial functions of recruiting, training, supervising administrative and support staff members and procuring supplies and services necessary to protect the City's legal interests. The Operations Program also provides the database administration and technical support to ensure attorney staff members have the legal research resources in carrying out their duties. Furthermore, the administrative staff within the Operations Program provides centralized administrative support for the attorneys, including but not limited to legal documents preparation, courier services coordination, depositions assistance, and duplication of hundreds of documents daily, and servicing and filing of legal papers.

Operating Budget	Actual '14	Actual '15	Approp '16	Budget '17
Personnel Services Non Personnel	1,146,100 690,844	1,548,634 378,049	1,596,757 441,708	1,193,153 503,482
Total	1,836,944	1,926,683	2,038,465	1,696,635

Performance

Strategy: To maximize the recovery of funds to the City, including delinquent taxes.

Performance Measures	Actual '14	Actual '15	Projected '16	Target '17
Affirmative recovery judgments and settlements (dollars)	409,036	671,076	600,000	600,000
Tax lien actions initiated in Land Court Tax lien collections (dollars)	314 7,425,385	326 8,198,033	300 11,000,000	300 10,000,000

Program 2. Litigation

Susan Weise, Manager, Organization 151200

Program Description

The Litigation Program is responsible for the pretrial, trial, disposition and appeals of lawsuits in federal and state courts. It supervises and manages litigation matters including personal injury cases, road defect cases, employment claims, civil rights claims, and contract disputes. Litigation support includes legal advice and representation of City employees in cases arising from the performance of their official duties. The Program also oversees the litigation of affirmative and non-litigation claims by the City against other parties. In addition, the Litigation Program manages contracts with special outside counsel and provides day to day liaison with the police department legal advisor and school department legal advisor for all litigation matters.

Operating Budget	Actual '14	Actual '15	Approp '16	Budget '17
Personnel Services Non Personnel	1,108,314 879,741	1,082,721 1,811,703	1,113,707 875,500	1,001,809 1,220,500
Total	1,988,055	2,894,424	1,989,207	2,222,309

Performance

Strategy: To defend the City against legal claims.

Performance Measures	Actual '14	Actual '15	Projected '16	Target '17
% claims resolved (settled/denied) within 180 days			80%	80%

Program 3. Government Services

Henry C. Luthin, Manager, Organization 151300

Program Description

The Government Services Program provides general legal consultation to all City departments, including the Boston Public Schools & Boston Police Department. The Program also provides legal assistance regarding the development and implementation of new public policies and programs. Attorneys in the Government Services Division serve the dual roles of city in-house counsel and litigators. Government Services attorneys advise the mayor, city council, and city departments on issues that touch every aspect of municipal law. The Division provides legal advice on municipal initiatives and policies and advises city departments on their day-to-day operations. Government Services attorneys draft and review contracts, local legislation, regulations, license and intergovernmental agreements, respond to public records requests, counsel employees on conflict of interest issues, advise on open meeting law, municipal finance, telecommunications and elections issues, and counsel city departments on real property transactions and public procurement issues. Division attorneys also litigate cases on behalf of the city in numerous areas including zoning and land use, contract, construction, tax and procurement disputes, and challenges to city administrative determinations and legislation. The Government Services Program is also responsible for the Tax Title program which oversees the litigation of foreclosure proceedings and the collection of delinquent real estate taxes on property located in Boston.

Operating Budget	Actual '14	Actual '15	Approp '16	Budget '17
Personnel Services Non Personnel	1,447,484 665,000	1,093,968 68,314	1,145,444 185,000	1,501,260 365,000
Total	2,112,484	1,162,282	1,330,444	1,866,260

Performance

Strategy: To provide consultation services that include rendering legal opinions, drafting and approving legal instruments such as contracts, agreements, licensing and indemnity agreements, zoning issues, public record requests and subpoena responses.

Performance Measures	Actual '14	Actual '15	Projected '16	Target '17
% of legal reviews for City contracts completed within 14 days or less	99%	95%	95%	95%
RFP consultations	398	417	250	250

Program 4. Office of Gaming & Accountability

Vacant, Manager, Organization 151500

Program Description

The Office of Gaming and Accountability is responsible for representing the City of Boston pursuant to the terms of the Massachusetts Expanded Gaming Act, 2011, Massachusetts Acts Chapter 194. Staff in this program is charged with protecting the interests of the public and ensuring the integrity of legalized gaming and managing the impacts to the residents of Boston.

Operating Budget	Actual '14	Actual '15	Approp '16	Budget '17
Personnel Services Non Personnel	0	9,173 0	86,103 600,000	87,240 0
Total	0	9,173	686,103	87,240

External Funds Projects

Third Party Property Damages

Project Mission A revolving fund authorized by (Chapter 44, Section 53E $\frac{1}{2}$) for purchasing goods and services to pay for repairs to city property from receipts from recoveries for damages to city property caused by third parties.

Women's Advancement Operating Budget

Megan Costello, Executive Director, Appropriation 417

Department Mission

The mission of the Mayor's Office of Women's Advancement is to advocate for equal opportunity for women in all arenas of our city. The Office provides educational opportunities for women that emphasize economic equality, child care, programs for young girls and the health and safety of all women.

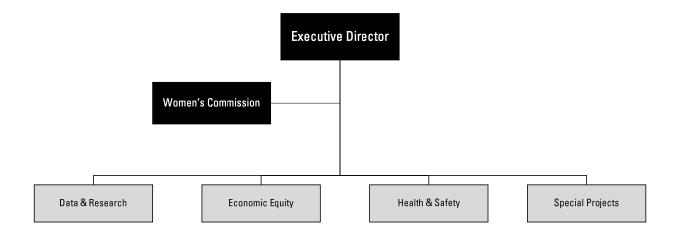
Selected Performance Strategies

Women's Advancement

- Decrease the wage gap for women in Boston.
- Increase the visibility and positive image of women in Boston.
- · Promote leadership development and women's networking.

Operating Budget	Program Name	Total Actual '14	Total Actual '15	Total Approp '16	Total Budget '17
	Women's Advancement	246,836	190,982	213,218	233,615
	Total	246,836	190,982	213,218	233,615
Operating Budget		Actual '14	Actual '15	Approp '16	Budget '17
	Personnel Services Non Personnel	244,248 2,588	190,051 931	209,649 3,569	230,046 3,569
	Total	246,836	190,982	213,218	233,615

Women's Advancement Operating Budget



Description of Services

Services provided by the Mayor's Office of Women's Advancement include outreach to individuals and groups, organizing working groups and task forces, and advocacy through support of legislative initiatives. The Office collaborates with state and city agencies and non-profit organizations on women's issues.

Department History

Personnel Services		FY14 Expenditure	FY15 Expenditure	FY16 Appropriation	FY17 Adopted	Inc/Dec 16 vs 17
	51000 Permanent Employees 51100 Emergency Employees 51200 Overtime	244,248 0 0	187,967 0 0	209,649 0 0	230,046 0 0	20,397 0 0
	51600 Unemployment Compensation	0	2,084	0	0	0
	51700 Workers' Compensation Total Personnel Services	0 244,248	0 1 90,05 1	0 209,649	0 230,046	0 20,397
Contractual Services	Total Total Months	FY14 Expenditure	FY15 Expenditure	FY16 Appropriation	FY17 Adopted	Inc/Dec 16 vs 17
Contractual Services						
	52100 Communications 52200 Utilities	651 0	0	1,044 0	1,044 0	0
	52400 Snow Removal	0	0	0	0	0
	52500 Garbage/Waste Removal 52600 Repairs Buildings & Structures	0	0	0	0	0
	52700 Repairs & Service of Equipment	0	0	550	350	-200
	52800 Transportation of Persons 52900 Contracted Services	490 1,447	495 400	500 575	500 575	0
	Total Contractual Services	2,588	895	2,669	2,469	-200
Supplies & Materials		FY14 Expenditure	FY15 Expenditure	FY16 Appropriation	FY17 Adopted	Inc/Dec 16 vs 17
	53000 Auto Energy Supplies	0	0	0	0	0
	53200 Food Supplies 53400 Custodial Supplies	0	0	0	0	0
	53500 Med, Dental, & Hosp Supply	0	0	0	0	0
	53600 Office Supplies and Materials 53700 Clothing Allowance	0	36 0	900 0	900 0	0
	53800 Educational Supplies & Mat	0	0	0	0	0
		U	•	U	U	O
	53900 Misc Supplies & Materials	0	0	0	0	0
		0	0 36	900	900	0
Current Chgs & Oblig	53900 Misc Supplies & Materials	0	0	0	0	0
Current Chgs & Oblig	53900 Misc Supplies & Materials Total Supplies & Materials 54300 Workers' Comp Medical	0 0 FY14 Expenditure	0 36 FY15 Expenditure	900 FY16 Appropriation	900 FY17 Adopted	0 0 Inc/Dec 16 vs 17
Current Chgs & Oblig	53900 Misc Supplies & Materials Total Supplies & Materials 54300 Workers' Comp Medical 54400 Legal Liabilities	0 0 FY14 Expenditure	0 36 FY15 Expenditure	0 900 FY16 Appropriation 0 0	0 900 FY17 Adopted	0 0 Inc/Dec 16 vs 17 0 0
Current Chgs & Oblig	53900 Misc Supplies & Materials Total Supplies & Materials 54300 Workers' Comp Medical 54400 Legal Liabilities 54500 Aid To Veterans 54600 Current Charges H&I	0 0 FY14 Expenditure 0 0 0	0 36 FY15 Expenditure 0 0 0	0 900 FY16 Appropriation 0 0 0	0 900 FY17 Adopted 0 0 0	0 0 Inc/Dec 16 vs 17 0 0 0
Current Chgs & Oblig	53900 Misc Supplies & Materials Total Supplies & Materials 54300 Workers' Comp Medical 54400 Legal Liabilities 54500 Aid To Veterans 54600 Current Charges H&I 54700 Indemnification	0 0 FY14 Expenditure 0 0 0 0	0 36 FY15 Expenditure 0 0 0	0 900 FY16 Appropriation 0 0 0 0	0 900 FY17 Adopted 0 0 0 0	0 0 Inc/Dec 16 vs 17 0 0 0 0
Current Chgs & Oblig	53900 Misc Supplies & Materials Total Supplies & Materials 54300 Workers' Comp Medical 54400 Legal Liabilities 54500 Aid To Veterans 54600 Current Charges H&I	0 0 FY14 Expenditure 0 0 0	0 36 FY15 Expenditure 0 0 0	0 900 FY16 Appropriation 0 0 0	0 900 FY17 Adopted 0 0 0	0 0 Inc/Dec 16 vs 17 0 0 0
Current Chgs & Oblig Equipment	53900 Misc Supplies & Materials Total Supplies & Materials 54300 Workers' Comp Medical 54400 Legal Liabilities 54500 Aid To Veterans 54600 Current Charges H&I 54700 Indemnification 54900 Other Current Charges	0 0 FY14 Expenditure 0 0 0 0	0 36 FY15 Expenditure 0 0 0 0	0 900 FY16 Appropriation 0 0 0 0 0	0 900 FY17 Adopted 0 0 0 0 0 200	0 0 Inc/Dec 16 vs 17 0 0 0 0 0 0 200
	53900 Misc Supplies & Materials Total Supplies & Materials 54300 Workers' Comp Medical 54400 Legal Liabilities 54500 Aid To Veterans 54600 Current Charges H&I 54700 Indemnification 54900 Other Current Charges	0 0 FY14 Expenditure 0 0 0 0 0 0	0 36 FY15 Expenditure 0 0 0 0 0 0	0 900 FY16 Appropriation 0 0 0 0 0 0 0	0 900 FY17 Adopted 0 0 0 0 0 200 200	0 0 Inc/Dec 16 vs 17 0 0 0 0 0 200 200
	53900 Misc Supplies & Materials Total Supplies & Materials 54300 Workers' Comp Medical 54400 Legal Liabilities 54500 Aid To Veterans 54600 Current Charges H&I 54700 Indemnification 54900 Other Current Charges Total Current Chgs & Oblig 55000 Automotive Equipment 55400 Lease/Purchase	FY14 Expenditure 0 0 0 0 0 0 0 0 0 0 FY14 Expenditure 0 0 0 0 0 0 0 0 0 0 0 0 0 0 0 0 0 0	0 36 FY15 Expenditure 0 0 0 0 0 0 FY15 Expenditure 0 0 0	FY16 Appropriation 0 0 0 0 0 0 0 FY16 Appropriation 0 0 0 0 0 0 0 0 0 0 0 0 0 0 0 0 0 0 0	0 900 FY17 Adopted 0 0 0 0 200 200 FY17 Adopted 0 0	0 0 Inc/Dec 16 vs 17 0 0 0 200 200 Inc/Dec 16 vs 17
	53900 Misc Supplies & Materials Total Supplies & Materials 54300 Workers' Comp Medical 54400 Legal Liabilities 54500 Aid To Veterans 54600 Current Charges H&I 54700 Indemnification 54900 Other Current Charges Total Current Chgs & Oblig	FY14 Expenditure 0 0 0 0 0 0 0 0 0 0 FY14 Expenditure	0 36 FY15 Expenditure 0 0 0 0 0 0 FY15 Expenditure	FY16 Appropriation 0 0 0 0 0 0 0 FY16 Appropriation	0 900 FY17 Adopted 0 0 0 0 200 200 FY17 Adopted 0	0 0 Inc/Dec 16 vs 17 0 0 0 200 200 Inc/Dec 16 vs 17
	53900 Misc Supplies & Materials Total Supplies & Materials 54300 Workers' Comp Medical 54400 Legal Liabilities 54500 Aid To Veterans 54600 Current Charges H&I 54700 Indemnification 54900 Other Current Charges Total Current Chgs & Oblig 55000 Automotive Equipment 55400 Lease/Purchase 55600 Office Furniture & Equipment	FY14 Expenditure 0 0 0 0 0 0 0 0 0 0 FY14 Expenditure 0 0 0 0 0 0 0 0 0 0 0 0 0 0 0 0 0 0	0 36 FY15 Expenditure 0 0 0 0 0 0 0 0 0 0 0 0 0 0 0 0 0 0 0	FY16 Appropriation 0 0 0 0 0 0 0 0 FY16 Appropriation	0 900 FY17 Adopted 0 0 0 0 200 200 200 FY17 Adopted 0 0	0 0 0 Inc/Dec 16 vs 17 0 0 0 200 200 Inc/Dec 16 vs 17
	53900 Misc Supplies & Materials Total Supplies & Materials 54300 Workers' Comp Medical 54400 Legal Liabilities 54500 Aid To Veterans 54600 Current Charges H&I 54700 Indemnification 54900 Other Current Charges Total Current Chgs & Oblig 55000 Automotive Equipment 55400 Lease/Purchase 55600 Office Furniture & Equipment 55900 Misc Equipment	FY14 Expenditure 0 0 0 0 0 0 0 0 0 0 FY14 Expenditure 0 0 0 0 0 0 0 0 0 0 0 0 0 0 0 0 0 0	0 36 FY15 Expenditure 0 0 0 0 0 0 0 0 0 0 0 0 0 0 0 0 0 0 0	FY16 Appropriation 0 0 0 0 0 0 0 FY16 Appropriation 0 0 0 0 0 0 0 0 0 0 0 0 0 0 0 0 0 0 0	0 900 FY17 Adopted 0 0 0 0 200 200 FY17 Adopted 0 0 0	0 0 0 Inc/Dec 16 vs 17 0 0 0 200 200 Inc/Dec 16 vs 17
Equipment	53900 Misc Supplies & Materials Total Supplies & Materials 54300 Workers' Comp Medical 54400 Legal Liabilities 54500 Aid To Veterans 54600 Current Charges H&I 54700 Indemnification 54900 Other Current Charges Total Current Chgs & Oblig 55000 Automotive Equipment 55400 Lease/Purchase 55600 Office Furniture & Equipment 55900 Misc Equipment Total Equipment	FY14 Expenditure 0 0 0 0 0 0 0 0 0 0 0 FY14 Expenditure 0 0 0 FY14 Expenditure 0 FY14 Expenditure	0 36 FY15 Expenditure 0 0 0 0 0 0 0 0 0 0 0 0 0 0 0 0 0 0 0	FY16 Appropriation O O O O O O O O O O O O O O O O O O	0 900 FY17 Adopted 0 0 0 0 200 200 200 FY17 Adopted 0 0 0	0 0 0 Inc/Dec 16 vs 17 0 0 0 200 200 200 Inc/Dec 16 vs 17 0 0 0
Equipment	53900 Misc Supplies & Materials Total Supplies & Materials 54300 Workers' Comp Medical 54400 Legal Liabilities 54500 Aid To Veterans 54600 Current Charges H&I 54700 Indemnification 54900 Other Current Charges Total Current Chgs & Oblig 55000 Automotive Equipment 55400 Lease/Purchase 55600 Office Furniture & Equipment 55900 Misc Equipment Total Equipment	FY14 Expenditure 0 0 0 0 0 0 0 0 0 0 0 FY14 Expenditure 0 0 0 FY14 Expenditure 0 0 0 0 0 0 0 0 0 0 0 0 0 0 0 0 0 0	0 36 FY15 Expenditure 0 0 0 0 0 0 0 0 0 0 0 0 0 0 0 0 0 0 0	FY16 Appropriation O O O O O O O FY16 Appropriation FY16 Appropriation O FY16 Appropriation O O O O O O O O O O O O O O O O O O	FY17 Adopted 0 0 0 0 0 0 200 200 FY17 Adopted 0 0 0 FY17 Adopted 0 0 0 0 0 0 0 0 0 0 0 0 0 0 0 0 0 0	0 0 0 0 0 1 nc/Dec 16 vs 17 0 0 0 0 0 0 0 0 0 0 0 0 0 0 0 0 0 0
Equipment	53900 Misc Supplies & Materials Total Supplies & Materials 54300 Workers' Comp Medical 54400 Legal Liabilities 54500 Aid To Veterans 54600 Current Charges H&I 54700 Indemnification 54900 Other Current Charges Total Current Chgs & Oblig 55000 Automotive Equipment 55400 Lease/Purchase 55600 Office Furniture & Equipment 55900 Misc Equipment Total Equipment 56200 Special Appropriation 57200 Structures & Improvements 58000 Land & Non-Structure	FY14 Expenditure 0 0 0 0 0 0 0 0 0 0 0 0 FY14 Expenditure 0 0 0 0 FY14 Expenditure 0 0 0 0 0 0 0 0 0 0 0 0 0 0 0 0 0 0	FY15 Expenditure 0 0 0 0 0 0 0 0 0 FY15 Expenditure 0 0 0 FY15 Expenditure 0 0 0 0 0 0 0 0 0 0 0 0 0 0 0 0 0 0	FY16 Appropriation O O O O O O FY16 Appropriation FY16 Appropriation O O O O O O O O O O O O O O O O O O	FY17 Adopted 0 0 0 0 0 0 200 200 FY17 Adopted 0 0 0 0 0 FY17 Adopted 0 0 0 0 0 0 0 0 0 0 0 0 0 0 0 0 0 0	0 0 0 Inc/Dec 16 vs 17 0 0 0 200 200 200 Inc/Dec 16 vs 17 0 0 0 0
Equipment	53900 Misc Supplies & Materials Total Supplies & Materials 54300 Workers' Comp Medical 54400 Legal Liabilities 54500 Aid To Veterans 54600 Current Charges H&I 54700 Indemnification 54900 Other Current Charges Total Current Chgs & Oblig 55000 Automotive Equipment 55400 Lease/Purchase 55600 Office Furniture & Equipment 55900 Misc Equipment Total Equipment	FY14 Expenditure 0 0 0 0 0 0 0 0 0 0 0 FY14 Expenditure 0 0 0 FY14 Expenditure 0 0 0 0 0 0 0 0 0 0 0 0 0 0 0 0 0 0	0 36 FY15 Expenditure 0 0 0 0 0 0 0 0 0 0 0 0 0 0 0 0 0 0 0	FY16 Appropriation O O O O O O O FY16 Appropriation FY16 Appropriation O FY16 Appropriation O O O O O O O O O O O O O O O O O O	FY17 Adopted 0 0 0 0 0 0 200 200 FY17 Adopted 0 0 0 0 0 FY17 Adopted 0 0 0 0 0 0 0 0 0 0 0 0 0 0 0 0 0 0	Inc/Dec 16 vs 17 0 0 0 0 0 0 0 0 200 200 Inc/Dec 16 vs 17 0 0 0 Inc/Dec 16 vs 17

Department Personnel

Title	Union Code	Grade	Position	FY17 Salary	Title	Union Code	Grade	Position	FY17 Salary
Director	CDH	NG	1.00	91,432	Staff Assistant II	MYO	06	1.00	54,159
					Staff Asst III	MYO	07	1.00	71,700
					Total			3	217,292
					Adjustments				
					Differential Payments				0
					Other				12,754
					Chargebacks				0
					Salary Savings				0
					FY17 Total Request				230,046

Program 1. Women's Advancement

Megan Costello, Manager, Organization 417100

Program Description

The Women's Advancement program provides information and referrals, advocacy, and policy changes for women in the City of Boston. The program emphasizes economic and gender equality for women and girls. This program collaborates with every city department, Suffolk county, state and federal government, nonprofit organizations and private partners to advance women's issues.

Operating Budget		Actual '14	Actual '15	Approp '16	Budget '17	
	Personnel Services Non Personnel	244,248 2,588	190,051 931	209,649 3,569	230,046 3,569	
	Total	246,836	190,982	213,218	233,615	
Performance						
Strategy: Decrease the wage gap for	women in Boston					
	Performance Measures	Actual '14	Actual '15	Projected '16	Target '17	
	Businesses signed on to compact/pledge			109	300	
Strategy: Increase the visibility and	positive image of women in Boston					
	Performance Measures	Actual '14	Actual '15	Projected '16	Target '17	
	Women highlighted through campaign			31	31	
Strategy: Promote leadership development and women's networking						
	Performance Measures	Actual '14	Actual '15	Projected '16	Target '17	
	Sessions provided Total participants in leadership and networking events			44 837	250 6,250	