

Locus Map

November 30, 2016 DEVELOPER : JDMD Owner, LLC ARCHITECT : The Architectural Team





Existing Conditions Archer Building November 30, 2016 DEVELOPER : JDMD Owner, LLC ARCHITECT : The Architectural Team







November 30, 2016 DEVELOPER : JDMD Owner, LLC ARCHITECT : The Architectural Team

Archer Donahue Boston, MA

Existing Conditions Archer & Donahue Buildings

Archer Building










November 30, 2016 DEVELOPER : JDMD Owner, LLC ARCHITECT : The Architectural Team



Existing Conditions Donahue Building & Temple Street Park





Existing Conditions Donahue Building November 30, 2016 DEVELOPER : JDMD Owner, LLC ARCHITECT : The Architectural Team







Aerial Perspective Existing Conditions November 30, 2016 DEVELOPER : JDMD Owner, LLC ARCHITECT : The Architectural Team

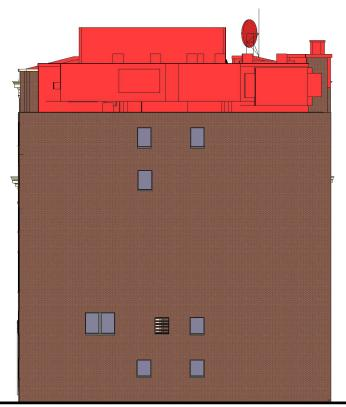


Aerial Perspective Existing Conditions November 30, 2016 DEVELOPER : JDMD Owner, LLC ARCHITECT : The Architectural Team





Existing Building Elevations



Alley (North) Existing Elevation





November Building Elevations



Alley (North) Elevation







Proposed Building Elevations



Alley (North) Elevation






Ridgeway Lane Existing Elevation

Archer | Donahue

Existing Building Elevations

November 30, 2016 DEVELOPER : JDMD Owner, LLC ARCHITECT : The Architectural Team



Derne Street Existing Elevation





Ridgeway Lane Elevation

Archer | Donahue

Proposed Building Elevations

November 30, 2016 DEVELOPER : JDMD Owner, LLC ARCHITECT : The Architectural Team



Derne Street Elevation







Temple Street Existing Elevation

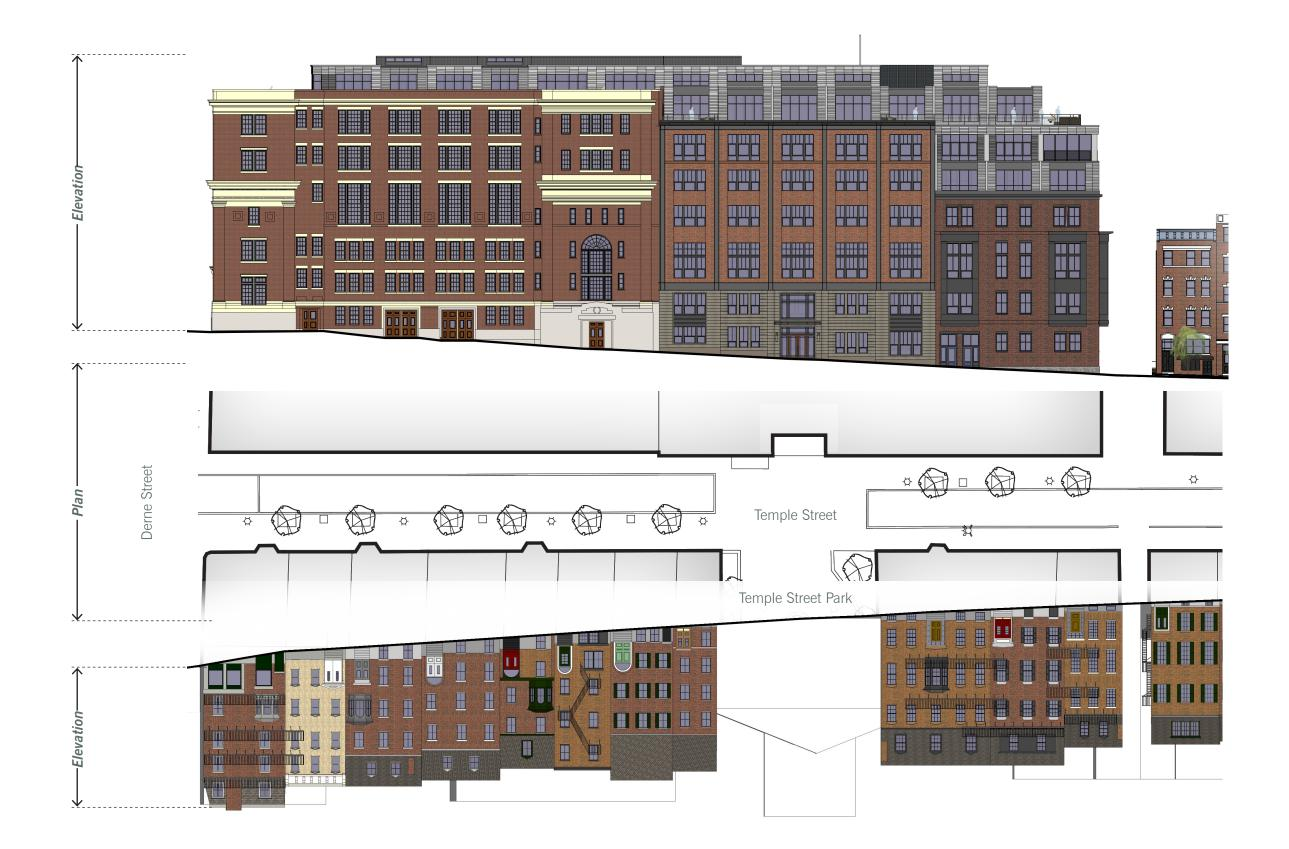






Temple Street Proposed Elevation



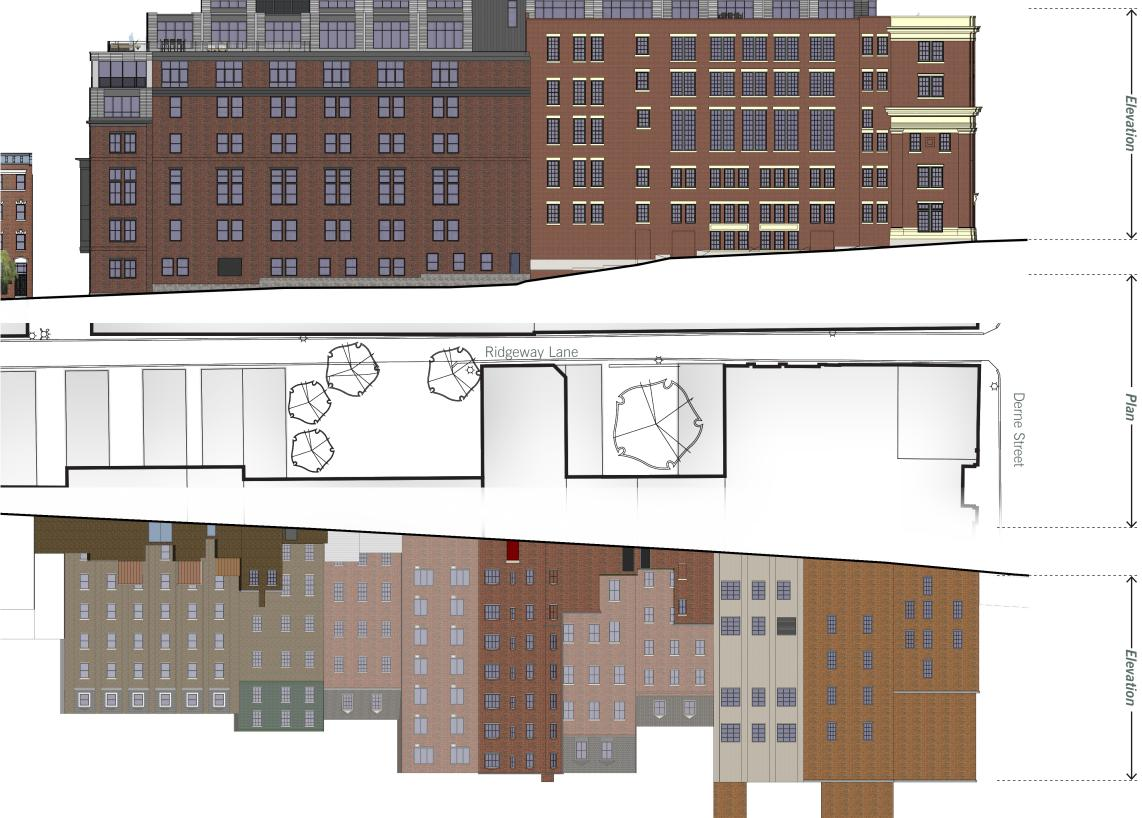


Temple Street Elevation Comparison Revised Design November 30, 2016 DEVELOPER : JDMD Owner, LLC ARCHITECT : The Architectural Team



Temple Street Elevation Comparison Revised Design November 30, 2016 DEVELOPER : JDMD Owner, LLC ARCHITECT : The Architectural Team

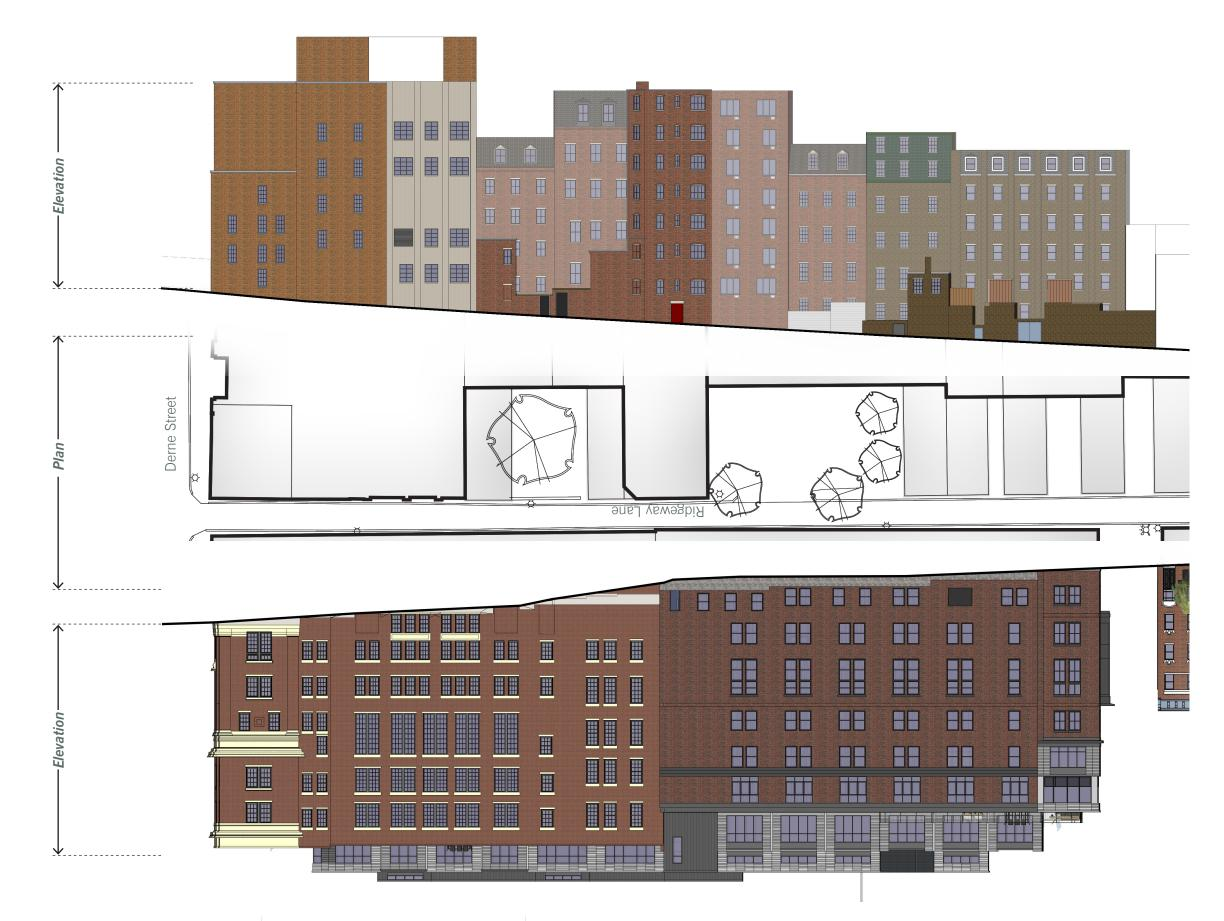




Donahue Archer Boston, MA

Ridgeway Lane Elevation Comparison REvised Design

November 30, 2016 DEVELOPER : JDMD Owner, LLC ARCHITECT : The Architectural Team




Ridgeway Lane Elevation Comparison REvised Design November 30, 2016 DEVELOPER : JDMD Owner, LLC ARCHITECT : The Architectural Team





Aerial View of Entry Proposed Design November 30, 2016 DEVELOPER : JDMD Owner, LLC ARCHITECT : The Architectural Team



Previous Design

Proposed Design



View from Park

November 30, 2016 DEVELOPER : JDMD Owner, LLC ARCHITECT : The Architectural Team





Proposed View from Temple Street Park November 30, 2016 DEVELOPER : JDMD Owner, LLC ARCHITECT : The Architectural Team



Proposed View from Temple Street Park November 30, 2016 DEVELOPER : JDMD Owner, LLC ARCHITECT : The Architectural Team





Proposed View from Temple Street Park November 30, 2016 DEVELOPER : JDMD Owner, LLC ARCHITECT : The Architectural Team



Proposed View from Derne Street November 30, 2016 DEVELOPER : JDMD Owner, LLC ARCHITECT : The Architectural Team



Proposed View of Entry Looking from South November 30, 2016 DEVELOPER : JDMD Owner, LLC ARCHITECT : The Architectural Team



Proposed View of Entry Looking from South November 30, 2016 DEVELOPER : JDMD Owner, LLC ARCHITECT : The Architectural Team



View of Entry Looking to North Proposed Design

November 30, 2016 DEVELOPER : JDMD Owner, LLC ARCHITECT : The Architectural Team




View of Entry Proposed Design November 30, 2016 DEVELOPER : JDMD Owner, LLC ARCHITECT : The Architectural Team






Temple Street View Proposed Design November 30, 2016 DEVELOPER : JDMD Owner, LLC ARCHITECT : The Architectural Team



Proposed View of Entry Looking from North November 30, 2016 DEVELOPER : JDMD Owner, LLC ARCHITECT : The Architectural Team



Proposed View of Entry Looking from North November 30, 2016 DEVELOPER : JDMD Owner, LLC ARCHITECT : The Architectural Team



Proposed View from Temple Street Park November 30, 2016 DEVELOPER : JDMD Owner, LLC ARCHITECT : The Architectural Team







Rusticated Base Example Photos November 30, 2016 DEVELOPER : JDMD Owner, LLC ARCHITECT : The Architectural Team



Material Palette Inspiration Wood Finish on Archer Building

November 30, 2016 DEVELOPER : JDMD Owner, LLC ARCHITECT : The Architectural Team



Material Palette Inspiration Metal Bay Windows

Donahue


Archer

Boston, MA

November 30, 2016 DEVELOPER : JDMD Owner, LLC ARCHITECT : The Architectural Team








Representative Material Palette

Boston, MA

DEVELOPER : JDMD Owner, LLC ARCHITECT : The Architectural Team



Material Palette Inspiration Slate Roof & Metal-Clad Penthouse


Donahue

Archer

Boston, MA

November 30, 2016 DEVELOPER : JDMD Owner, LLC ARCHITECT : The Architectural Team









Donahue

Archer


Boston, MA



Representative Material Palette

November 30, 2016 DEVELOPER : JDMD Owner, LLC ARCHITECT : The Architectural Team

Zinc Wall Panels





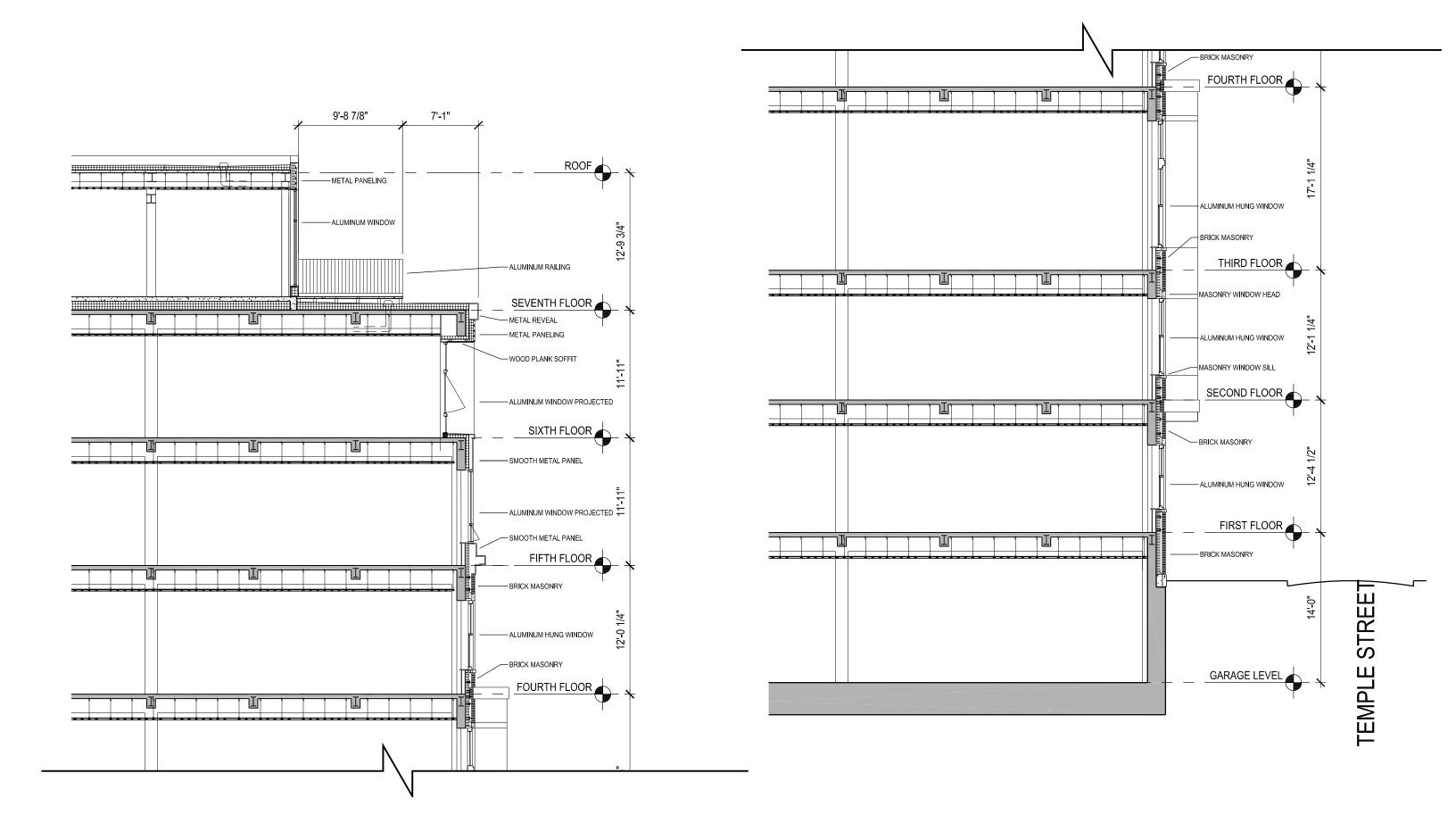


Proposed Building Elevations



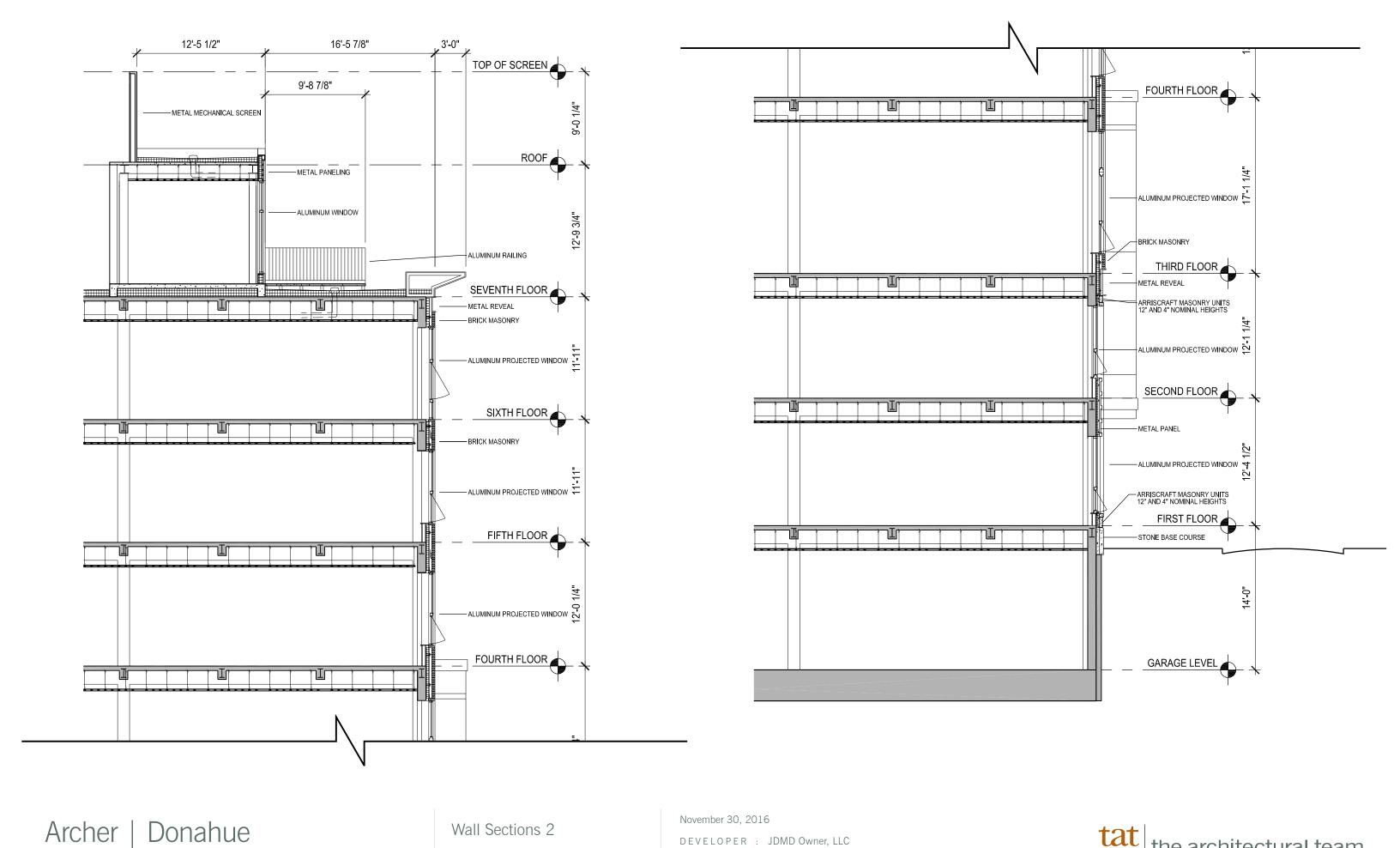
Alley (North) Elevation





Wall Sections 1

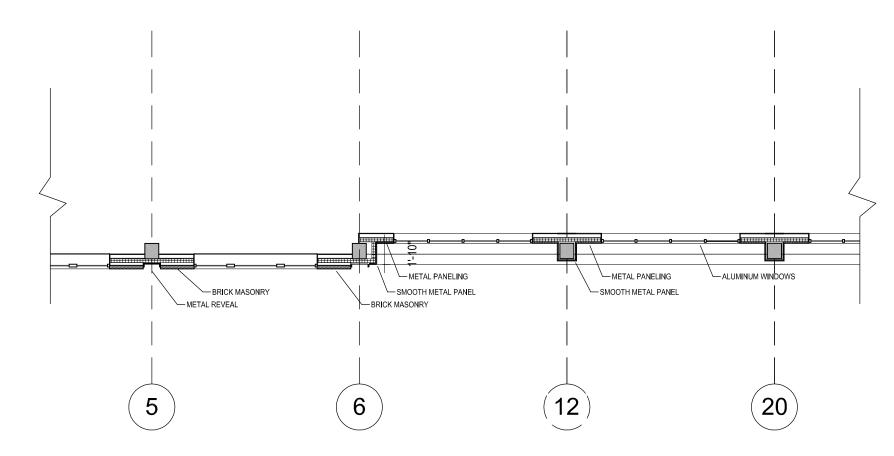
November 30, 2016 DEVELOPER : JDMD Owner, LLC ARCHITECT : The Architectural Team



Wall Sections 2

Boston, MA

November 30, 2016 DEVELOPER : JDMD Owner, LLC ARCHITECT : The Architectural Team





Floor Section 3







Existing View of North Alley


November 30, 2016 DEVELOPER : JDMD Owner, LLC ARCHITECT : The Architectural Team



Proposed View of Mews

Boston, MA

November 30, 2016 DEVELOPER : JDMD Owner, LLC ARCHITECT : The Architectural Team



North Alley Landscape Plan

Archer

Boston, MA

Donahue

November 30, 2016 DEVELOPER : JDMD Owner, LLC ARCHITECT : The Architectural Team Copley Wolff Design Group Landscape Architects & Planners

-







Archer Circa 1920 Original Windows November 30, 2016 DEVELOPER : JDMD Owner, LLC ARCHITECT : The Architectural Team



Archer Circa 1937 2 Stories Added with Sign





Archer Circa 2016 Sign & Pediment Removed & Windows Replaced November 30, 2016 DEVELOPER : JDMD Owner, LLC ARCHITECT : The Architectural Team



Archer Original Windows



Original Steel Windows-



Replacement Windows -



Archer Original Steel Windows On Ridgeway Lane November 30, 2016 DEVELOPER : JDMD Owner, LLC ARCHITECT : The Architectural Team



Donahue Construction Circa 1965





Donahue Construction Circa 1965





Archer Circa 1920 Steel Windows November 30, 2016 DEVELOPER : JDMD Owner, LLC ARCHITECT : The Architectural Team



Archer Circa 1920 Steel Windows November 30, 2016 DEVELOPER : JDMD Owner, LLC ARCHITECT : The Architectural Team



Archer Circa 1920 Steel Windows





Archer Circa 1920 Steel Windows November 30, 2016 DEVELOPER : JDMD Owner, LLC ARCHITECT : The Architectural Team



Archer Circa 1937 Steel Windows November 30, 2016 DEVELOPER : JDMD Owner, LLC ARCHITECT : The Architectural Team






Archer Circa 1937 Steel Windows November 30, 2016 DEVELOPER : JDMD Owner, LLC ARCHITECT : The Architectural Team



Archer Circa 1937 Steel Windows November 30, 2016 DEVELOPER : JDMD Owner, LLC ARCHITECT : The Architectural Team





Archer Circa 1937 Steel Windows



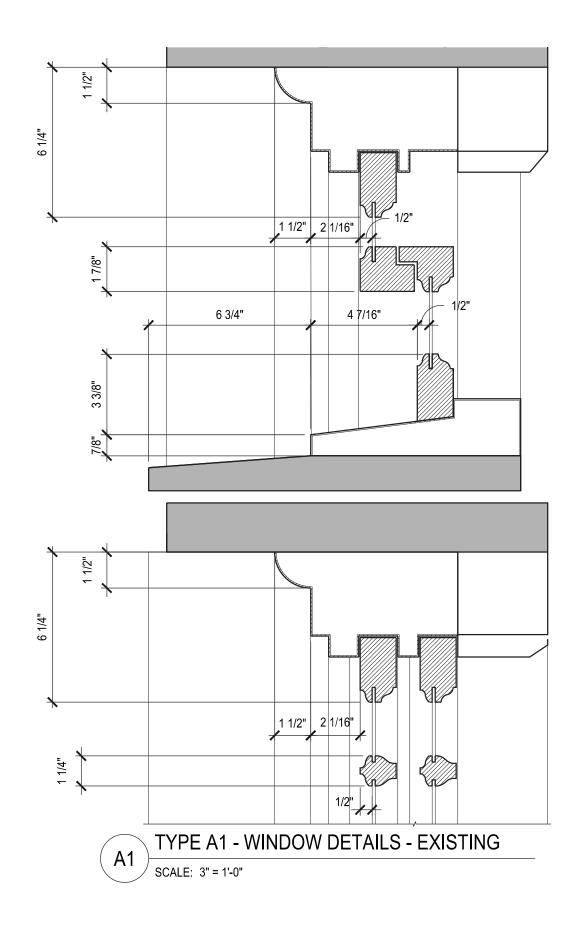


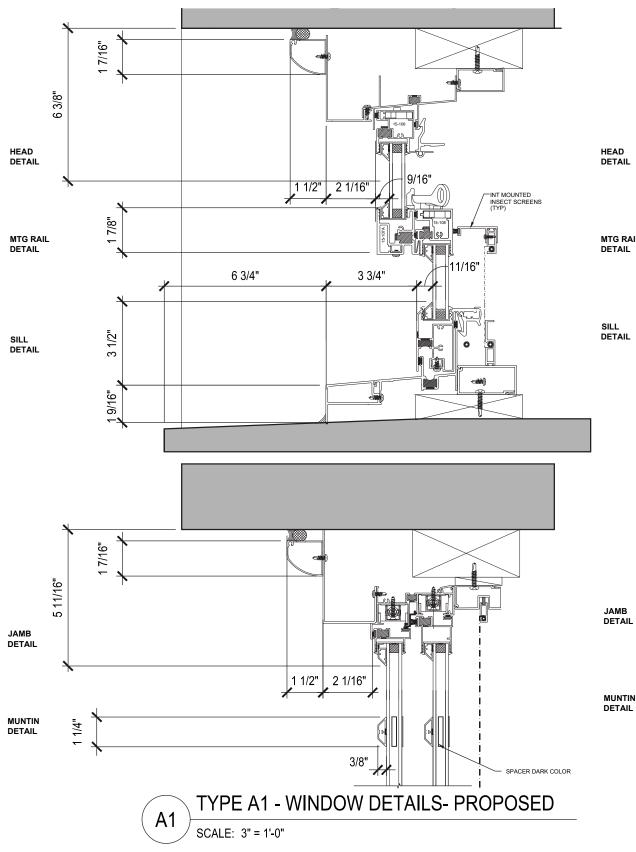




Archer Circa 1937 Steel Windows







Donahue Archer Boston, MA

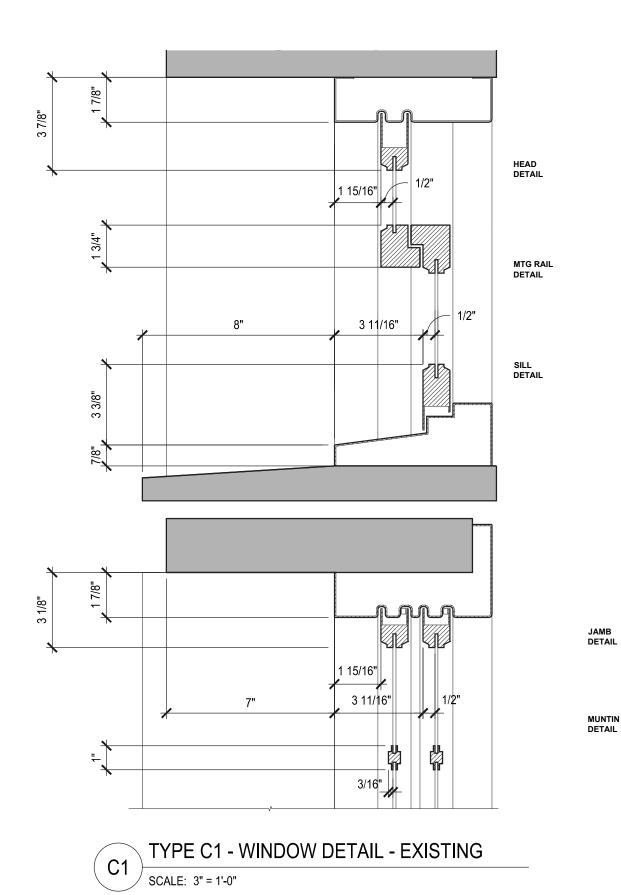
Window Details

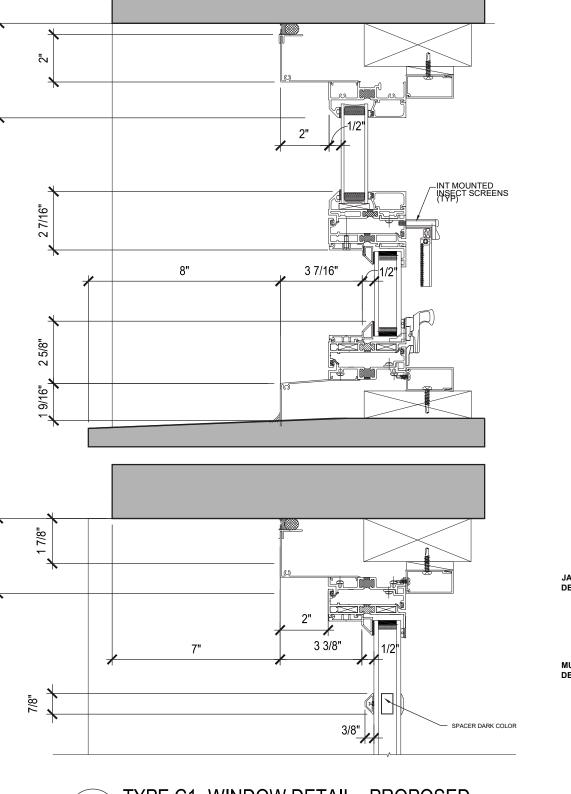
November 30, 2016 DEVELOPER : JDMD Owner, LLC ARCHITECT : The Architectural Team HEAD DETAIL

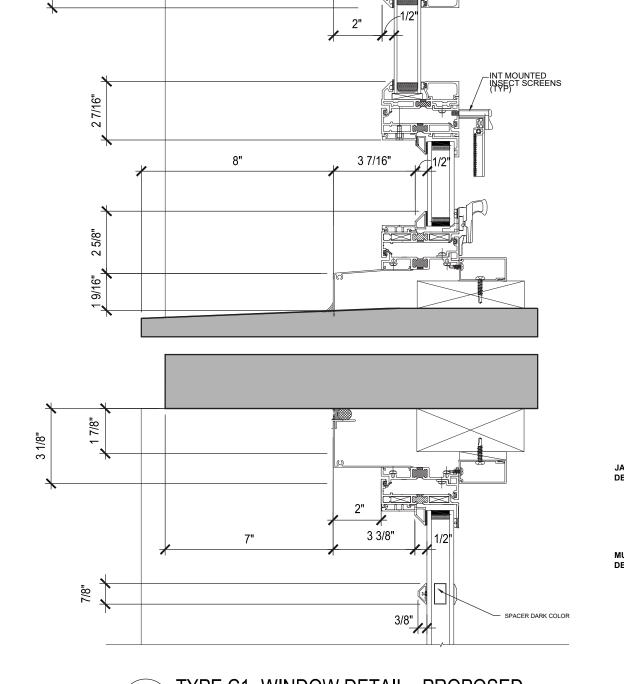
MTG RAIL DETAIL

SILL DETAIL

MUNTIN DETAIL









Donahue Archer Boston, MA

Window Details

November 30, 2016 DEVELOPER : JDMD Owner, LLC ARCHITECT : The Architectural Team

3 15/16"

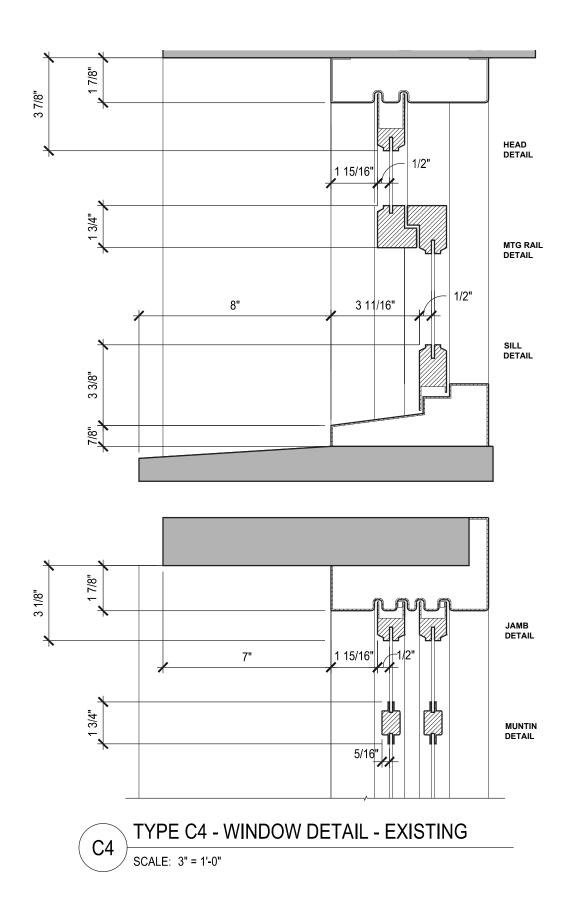
HEAD DETAIL

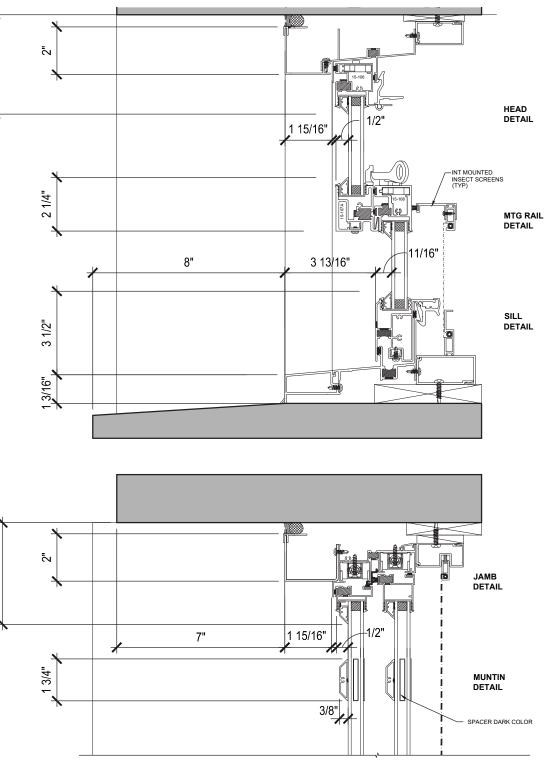
MTG RAIL DETAIL

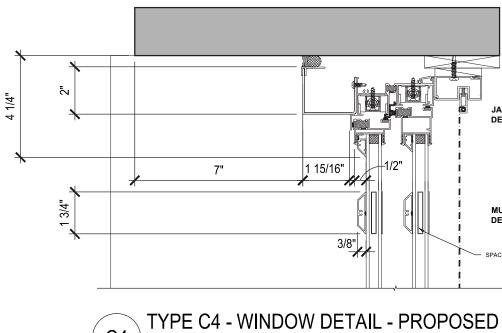
DETAIL

JAMB DETAIL

MUNTIN DETAIL







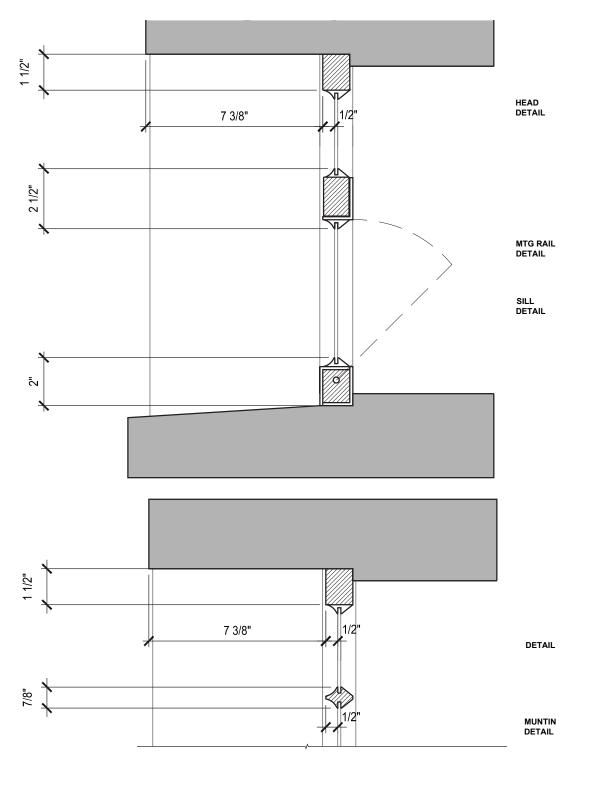
C4 SCALE: 3" = 1'-0"

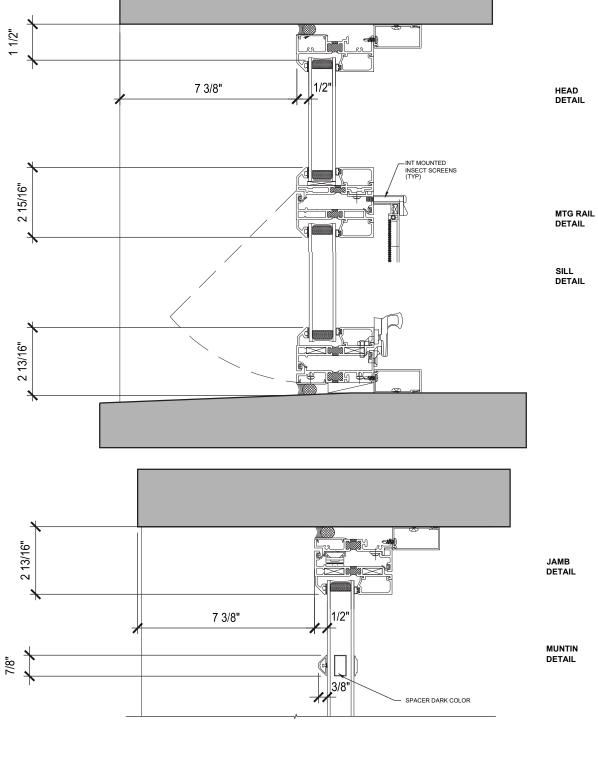
Archer Donahue Boston, MA

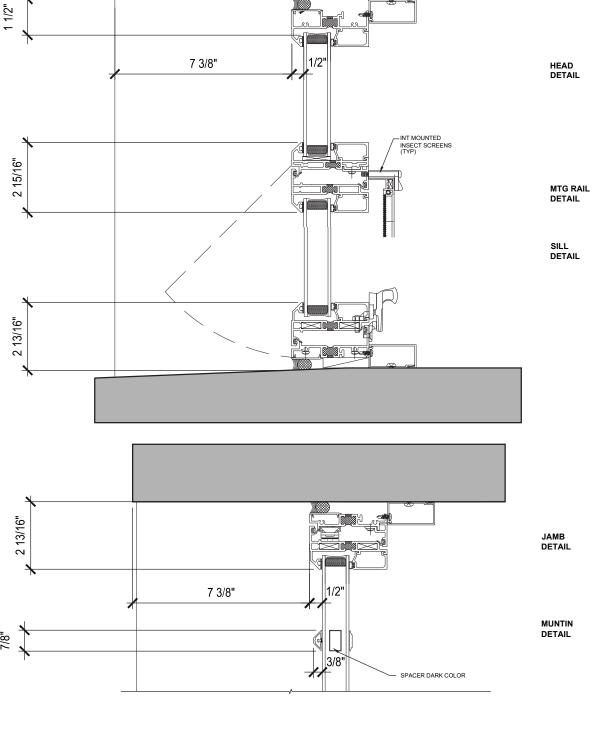
Window Details

November 30, 2016 DEVELOPER : JDMD Owner, LLC ARCHITECT : The Architectural Team

4 1/8"









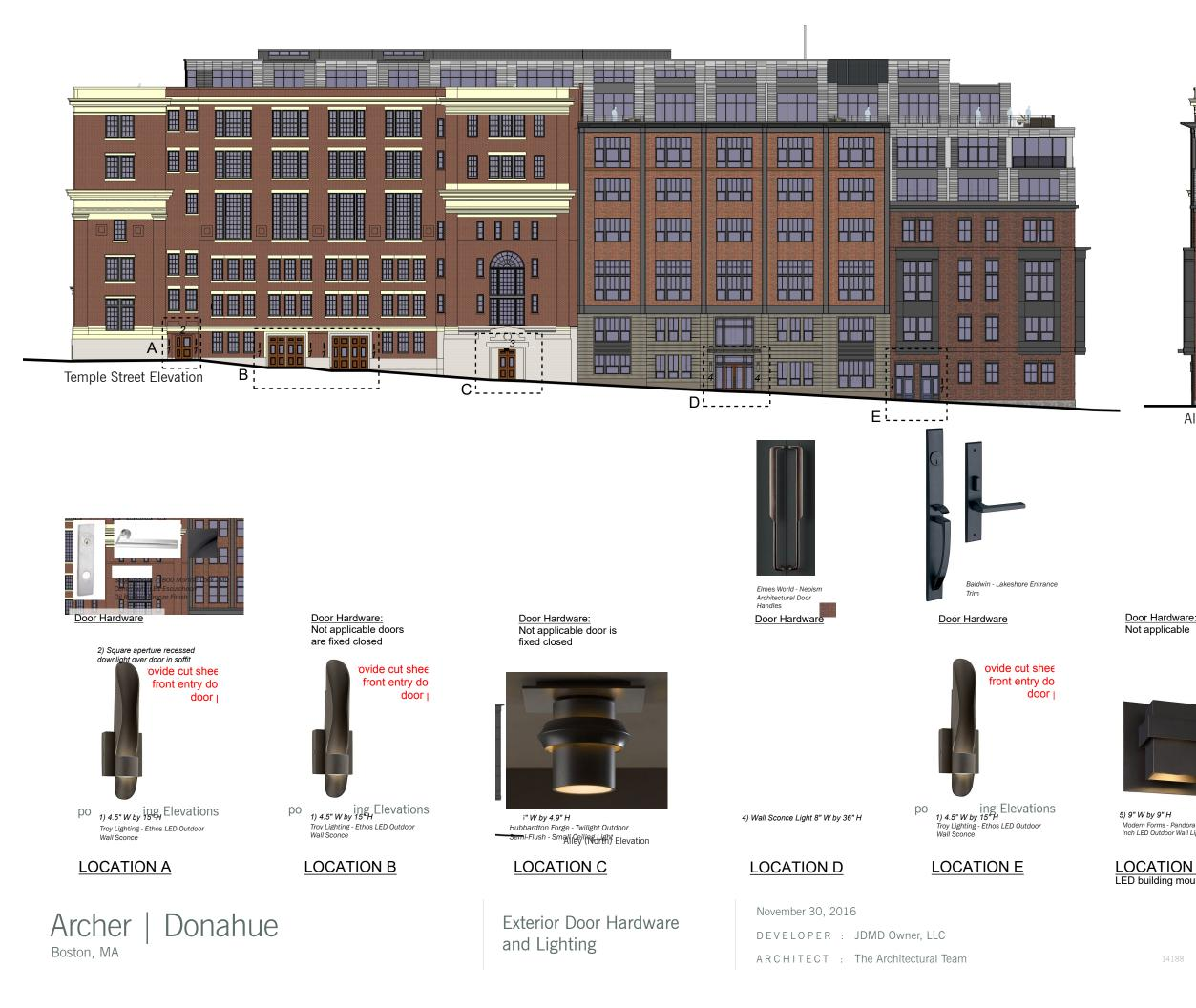
TYPE D1- WINDOW DETAIL - PROPOSED D1 SCALE: 3" = 1'-0"

Donahue Archer Boston, MA

Window Details

November 30, 2016 DEVELOPER : JDMD Owner, LLC ARCHITECT : The Architectural Team







Alley (North) Elevation

G

Door Hardware



Modern Forms - Pandora 9 Inch LED Outdoor Wall Light

LOCATION F: LED building mounted down lights 2) Square aperture recessed downlight over door in soffit





Ridgeway Lane Elevation





5) 9" W by 9" H Modern Forms - Pandora 9 Inch LED Outdoor Wall Light

LOCATION H



Door Hardware



6) 18" high custom pendant light

LOCATION I

LOCATION J:

Observatory



Exterior Door Hardware and Lighting



Derne Street Elevation



Teka Illumination - Surface Mounted

LOCATION J: security cameras mounted at building corners