


STARBUCKS COFFEE COMPANY
EXTERIOR SIGNAGE AND SEATING PROPOSAL
2.1.2017






EXISTING EXTERIOR CONDITIONS



ONE THOMPSON SQUARE CHARLESTOWN, MA

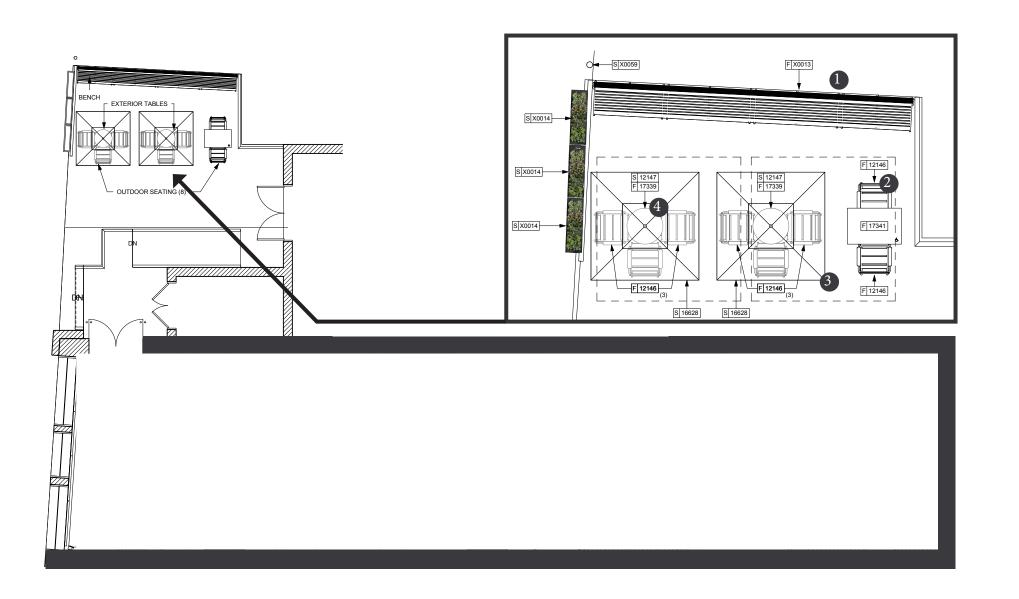








SIGNAGE PROPOSAL





GOTHIC REVIVAL STYLED CAST IRON AND WOOD BENCH (IMAGE FOR REFERENCE ONLY)

ADDT'L GROUPED SEATING (IMAGE FOR REFERNCE ONLY)





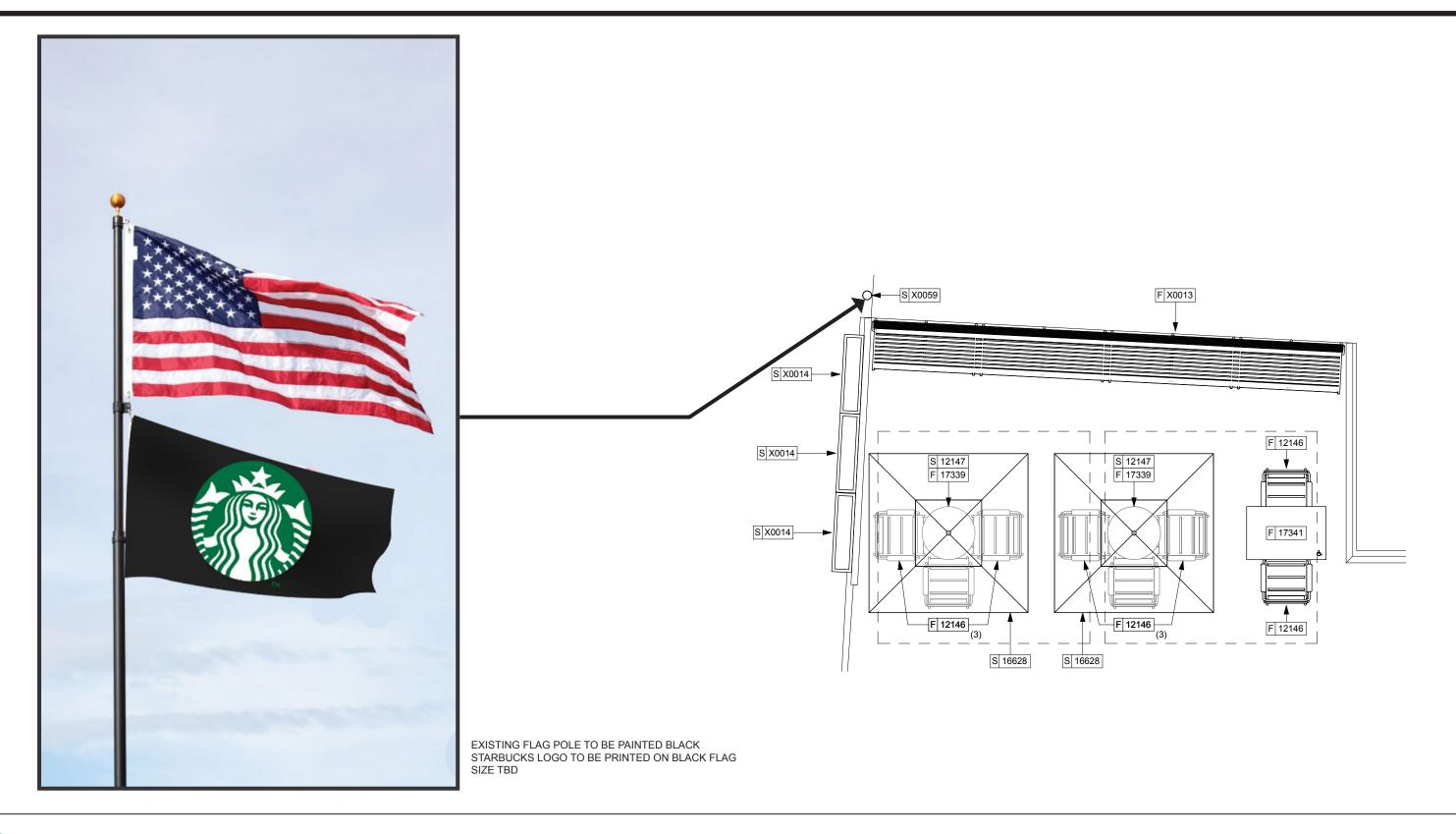




EXTERIOR TABLES (IMAGE FOR REFERENCE ONLY)









EXTERIOR SIGNAGE SCHEDULE - "S"						
DESIGN ID	COUNT	DESCRIPTION	RESP.	BULB	COMMENTS	
SIGNAGE - WORDMARK						
X0069	3	SIGN - PRINTED ON CANVAS AWNING - 8IN	VD-VD		BY HILTON DISPLAYS	

SITE SCHEDULE - "Y"						
DESIGN ID	COUNT	DESCRIPTION	RESP.	BULB	COMMENTS	
X0059	1	EXISTING FLAGPOLE WITH NEW SBUX FLAG AND ACCESSORIES.	VD-VD		BY HILTON DISPLAY. GREEN LOGO ON BLACK BACKGROUND.	
OTHER					'	
X0014	3	HANGING RAILING PLANTERS MT0028 TO MATCH NEW RAILING BY LL	WH-GC		OLD WOOD COMPANY, DARREN GREEN support@theoldwoodco.com	
UMBRELLA						
12147	2	UMBRELLA - BASE FOR CANOPY - BLACK MT0028	WH-GC			
16628	2	UMBRELLA - WITHOUT VALANCE - 6FT 183CM - GREY CANVAS F0177	WH-GC			

S X0069	·
SX0069 STARBUCKS -	1
G X0056 R G X0056	56 "L6
4' - 5 7/8"	

EXTERIOR ELEVATION NOTES

- A. GENERAL CONTRACTOR TO COORDINATE AND SCHEDULE SIGNAGE INSTALLATION WITH THE SIGNAGE CONTRACTOR PROVIDING A MINIMUM SCHEDULING NOTICE OF 4 WEEKS AND 1 WEEK PRIOR TO SCHEDULED DATE OF INSTALLATION. STARBUCKS CONSTRUCTION MANAGER TO PROVIDE GENERAL CONTRACTOR WITH SIGNAGE CONTRACTOR CONTACT INFORMATION.
- B. GENERAL CONTRACTOR SHALL COORDINATE WITH ELECTRICAL CONTRACTOR TO FURNISH AND INSTALL ELECTRICAL CIRCUITS INCLUDING ALL CONDUIT, WIRE, CONNECTIONS, AND BREAKER AT PANEL BOARD NECESSARY TO SERVE SIGNAGE.
- C. GENERAL CONTRACTOR TO PROVIDE FIRE TREATED WOOD STUD BLOCKING, OR EQUIVALENT TO SUPPORT
- D. SIGNAGE CONTRACTOR SHALL VERIFY SIZE AND LOCATION OF ANY AND ALL ALLOWABLE MONUMENT OR POLE SIGNAGE WITH LANDLORD AND PROVIDE SHOP DRAWING(S) PRIOR TO FABRICATION TO STARBUCKS DESIGNER FOR APPROVAL.
- E. SIGNAGE CONTRACTOR TO INSTALL SIGNAGE IN COMPLIANCE WITH LOCAL JURISDICTIONAL REQUIRMENTS AND OBTAIN PERMIT AND LANDLORD APPROVAL.
- F. SIGNAGE CONTRACTOR TO SUPPLY SHOP DRAWINGS TO STARBUCKS CONSTRUCTION MANAGER AND TO THE GENERAL CONTRACTOR AS NEEDED. GENERAL CONTRACTOR TO NOTIFY STARBUCKS CONSTRUCTION MANAGER IMMEDIATELY IF SHOP DRAWINGS OR INSTALLATION IS IN DISCREPANCY WITH STARBUCKS ARCHITECTURAL DRAWINGS.
- G. GENERAL CONTRACTOR TO CLEAN, PATCH AND REPAIR EXISTING EXTERIOR AS REQUIRED.

SHEET NOTES

- 1. PROVIDE 3" (75MM) HIGH BLACK ACRYLIC STORE ADDRESS ON GLAZING OR PÉR LOCAL JURISDICTIONAL CODE REQUIREMENTS.
- 2. LANDLORD TO PROVIDE NEW AWNINGS AT EXTERIOR.

RESPONSIBILITY LEGEND

GC GENERAL CONTRACTOR WH STARBUCKS WAREHOUSE VENDOR DIRECT LANDLORD

© 2015 STARBUCKS COFFEE COMPANY

STARBUCKS COFFEE

COMPANY 2401 UTAH AVENUE SOUTH SEATTLE, WASHINGTON 98134 (206) 318-1575

THESE DRAWINGS AND SPECIFICATIONS ARE CONFIDENTIAL AND SHALL REMAIN THE SOLE PROPERTY OF STARBUCKS CORPORATION, WHICH IS THE OWNER OF THE COPYRIGHT IN THIS WORK. THEY SHALL NOT BE REPRODUCED (IN WHOLE OR IN PART), SHARED WITH THIRD PARTIES OR USED IN ANY MANNER ON OTHER PROJECTS OR EXTENSIONS TO THIS PROJECT WITHOUT THE PRIOR WRITTEN CONSENT OF STARBUCKS CORPORATION. THESE DRAWINGS AND SPECIFICATIONS ARE INTENDED TO

EXPRESS DESIGN INTENT FOR A PROTOTYPICAL STARBUCKS STORE (WHICH IS SUBJECT TO CHANGE AT ANYTIME) AND DO NOT REFLECT ACTUAL SITE CONDITIONS. NEITHER PARTY SHALL HAVE ANY OBLIGATION NOR LIABILITY TO THE OTHER (EXCEPT STATED ABOVE) UNTIL A WRITTEN AGREEMENT IS FULLY EXECUTED BY BOTH PARTIES.

STARBUCKS TEMPLATE VERSION i2015.03.30

ARCHITECT OF RECORD

Dyer Brown Architects

One Winthrop Square Boston, MA 02110

T 617 426 1680 F 617 426 2187

DyerBrown.com

PROJECT NAM CHARLE

STORE #: PROJECT #:

69120-001 CASEWORK CONCEPT ISSUE DATE:

BILLIEJEAN C. JULIEN

LEED® AP: JESSICA GREEN

DYER BROWN

REVISION SCHEDULE

ı				
ı	REV	DATE	BY	DESCRIPTION
ı		2/1/17		ISSUED FOR CONSTRUCTION
١				
ı				
ı				
- 1				

DESIGN MANAGER:

EXTERIOR ELEVATIONS

SCALE: AS SHOWN

A-2001

Scale: 3/8" = 1'-0"



WEST ELEVATION Scale: 3/8" = 1'-0"

SHEET NUMBER: