

Proposed View from State House Park March 29, 2017





Locus Map

March 29, 2017

DEVELOPER : JDMD Owner, LLC



Proviso 1: That the profile of the rooftop addition on the Archer Building be reduced as much as possible.

**Proviso 2:** That the details of the entrance, including how the columns are engaged, the color between the columns and the recessed entry way materials to improve the depths, and so the Donahue Addition reads as the main entrance with the possibility of adding a canopy.

**Proviso 3:** That the window details be restudied including the size of the openings, configuration, operation, profiles, and the details of the corner windows.

Proviso 4: That a final lighting plan be submitted, including for the Ridgeway Lane facade.

**Proviso 5:** That detailed drawings for the replacement doors and transoms including cutsheets for the hardware be submitted.

**Proviso 6:** That the materials be restudied, including the number of materials and finishes.

**Proviso 7:** That the configuration of the infill at the entrances on the passageway (North) Facade be restudied.

Proviso 8: And that the shape, size and materials of the planters at the passageway be restudied.





**Provisos** 

DEVELOPER : JDMD Owner, LLC

ARCHITECT : The Architectural Team

March 29, 2017





Alley (North) Existing Elevation





Alley (North) Elevation



Building Elevations February 2017 March 29, 2017







Derne Street Existing Elevation

Ridgeway Lane Existing Elevation



Derne Street Elevation

Ridgeway Lane Elevation





Alley (North) Existing Elevation





Alley (North) Elevation



**Current Building Elevations** 

March 29, 2017







Derne Street Existing Elevation

Ridgeway Lane Existing Elevation





Derne Street Elevation

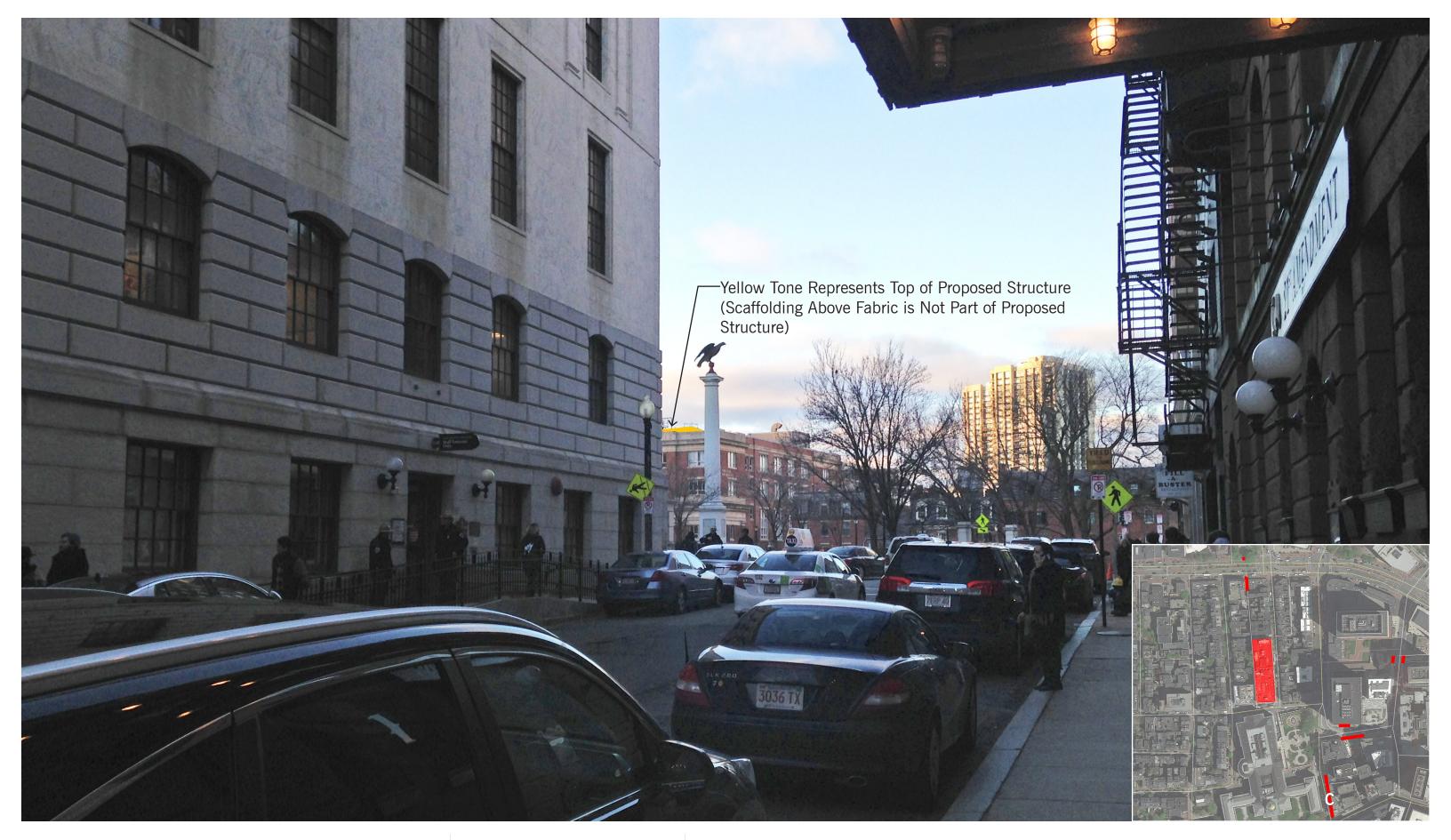
Ridgeway Lane Elevation



## **Proviso 1:** That the profile of the rooftop addition on the Archer Building be reduced as much as possible.







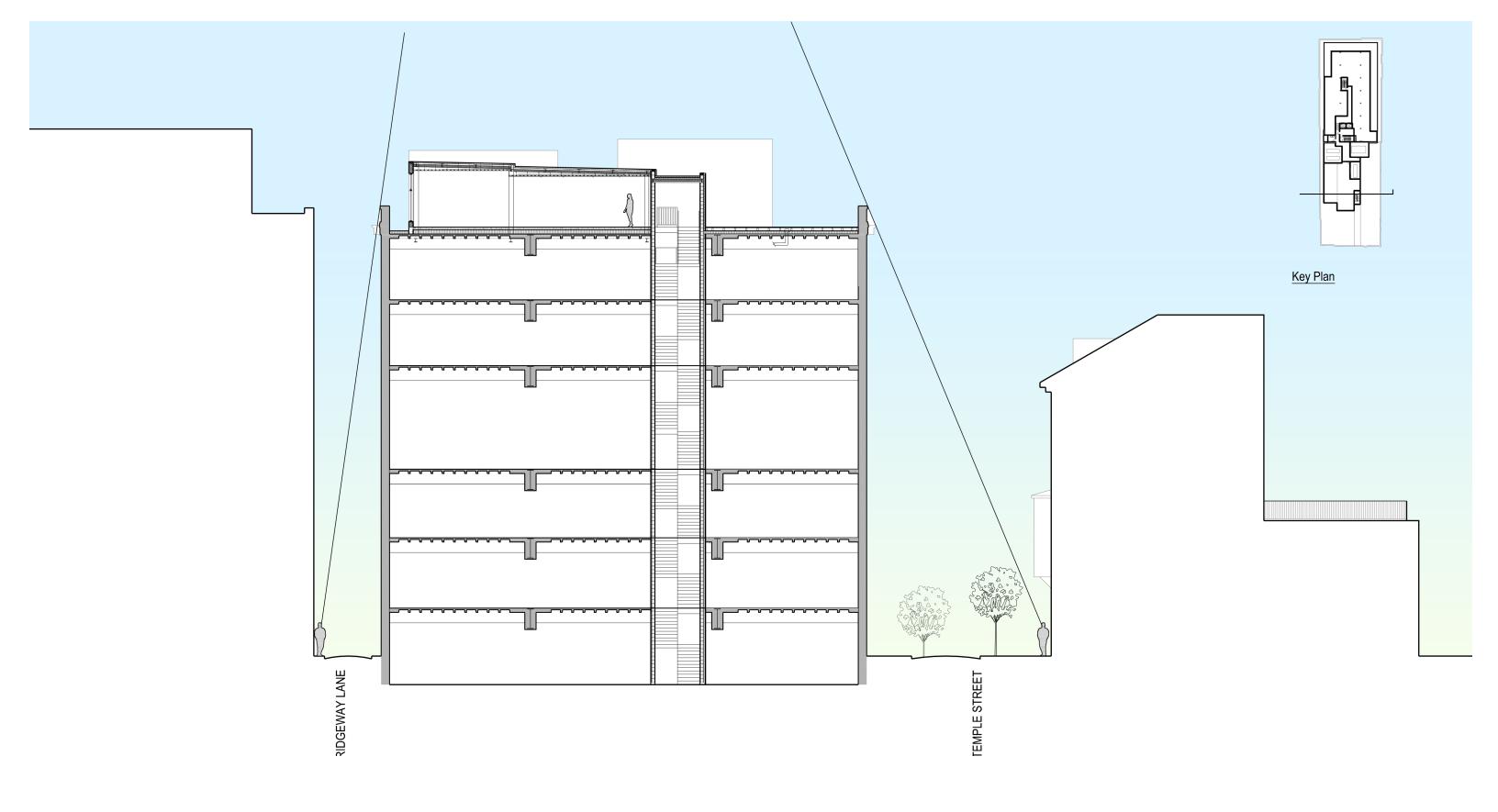
View C from Bowdoin Street February 2017 Design March 29, 2017





View C from Bowdoin Street Current Design March 29, 2017





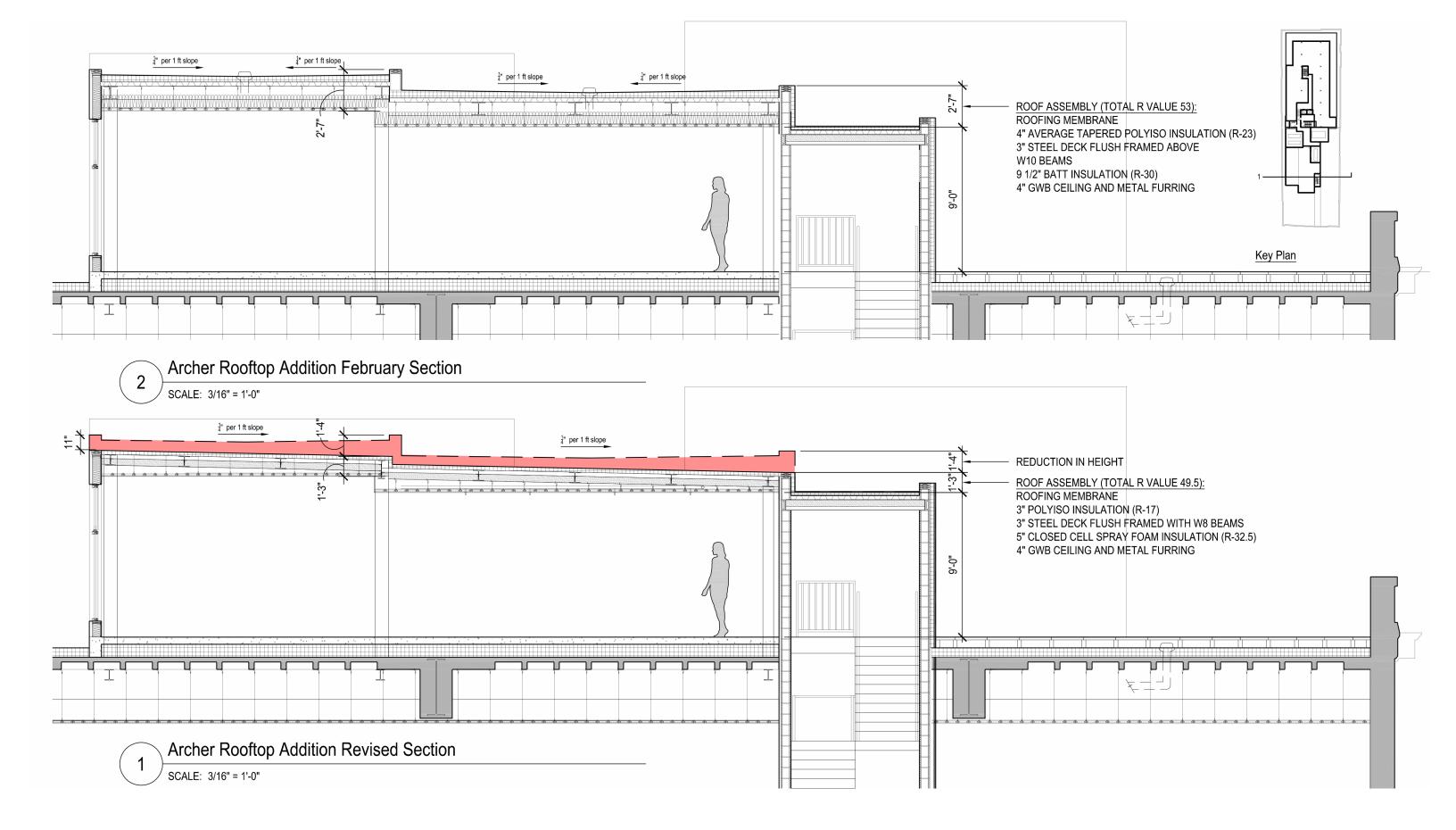
Archer Rooftop Addition Revised Section March 29, 2017

DEVELOPER : JDMD Owner, LLC

ARCHITECT : The Architectural Team



14188





Archer Rooftop Addition Revised Section March 29, 2017

DEVELOPER : JDMD Owner, LLC

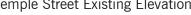


Proviso 2: That the details of the entrance, including how the columns are engaged, the color between the columns and the recessed entry way materials to improve the depths, and so the Donahue Addition reads as the main entrance with the possibility of adding a canopy.
























March 29, 2017

DEVELOPER: JDMD Owner, LLC







Temple Street Elevation

DEVELOPER : JDMD Owner, LLC

March 29, 2017







Entry from South

March 29, 2017

DEVELOPER : JDMD Owner, LLC





Entry and Unit Entry

March 29, 2017

DEVELOPER : JDMD Owner, LLC

ARCHITECT : The Architectural Team



14188



Corner Street View

March 29, 2017



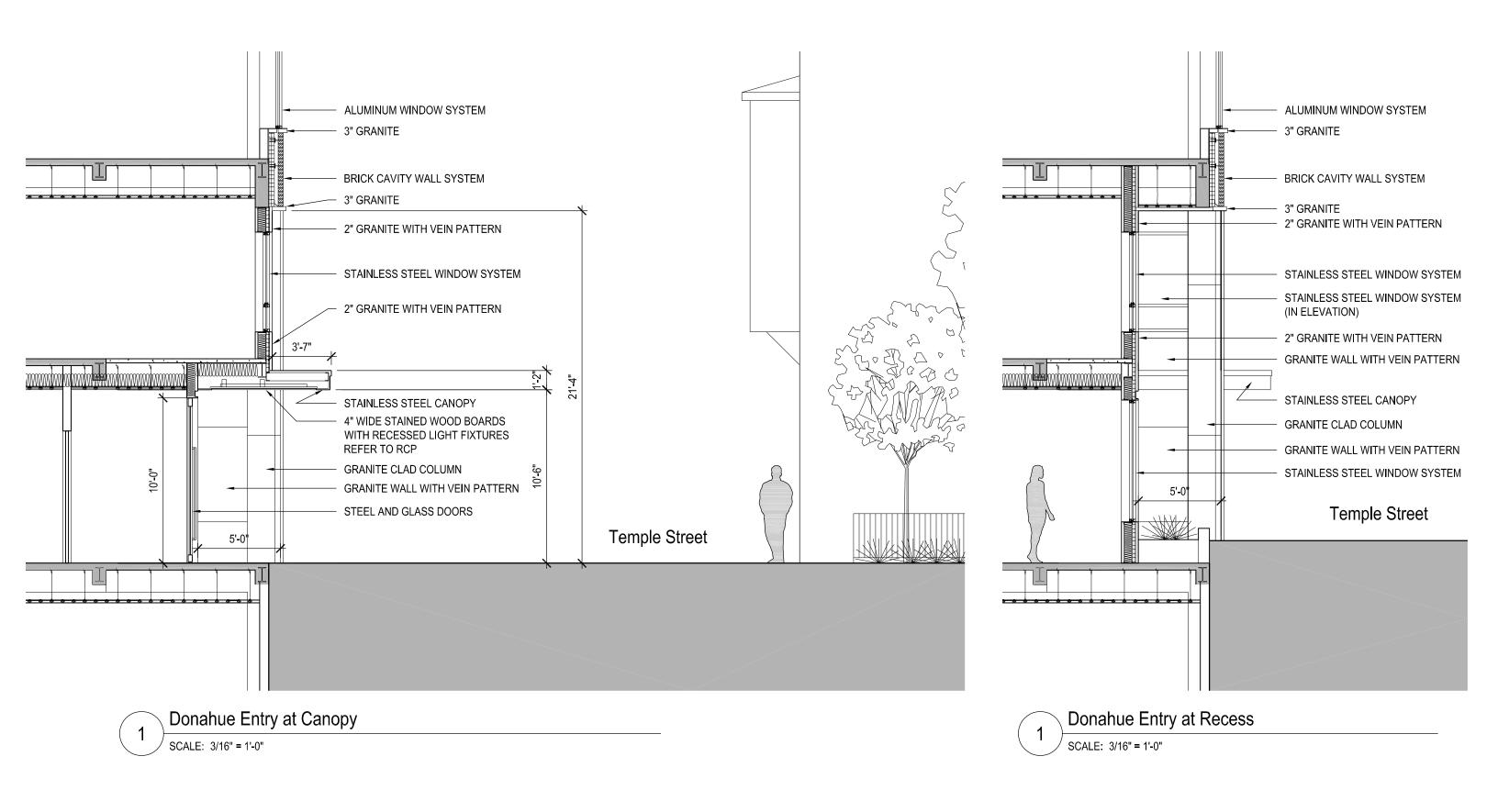


View from Park

March 29, 2017

DEVELOPER : JDMD Owner, LLC





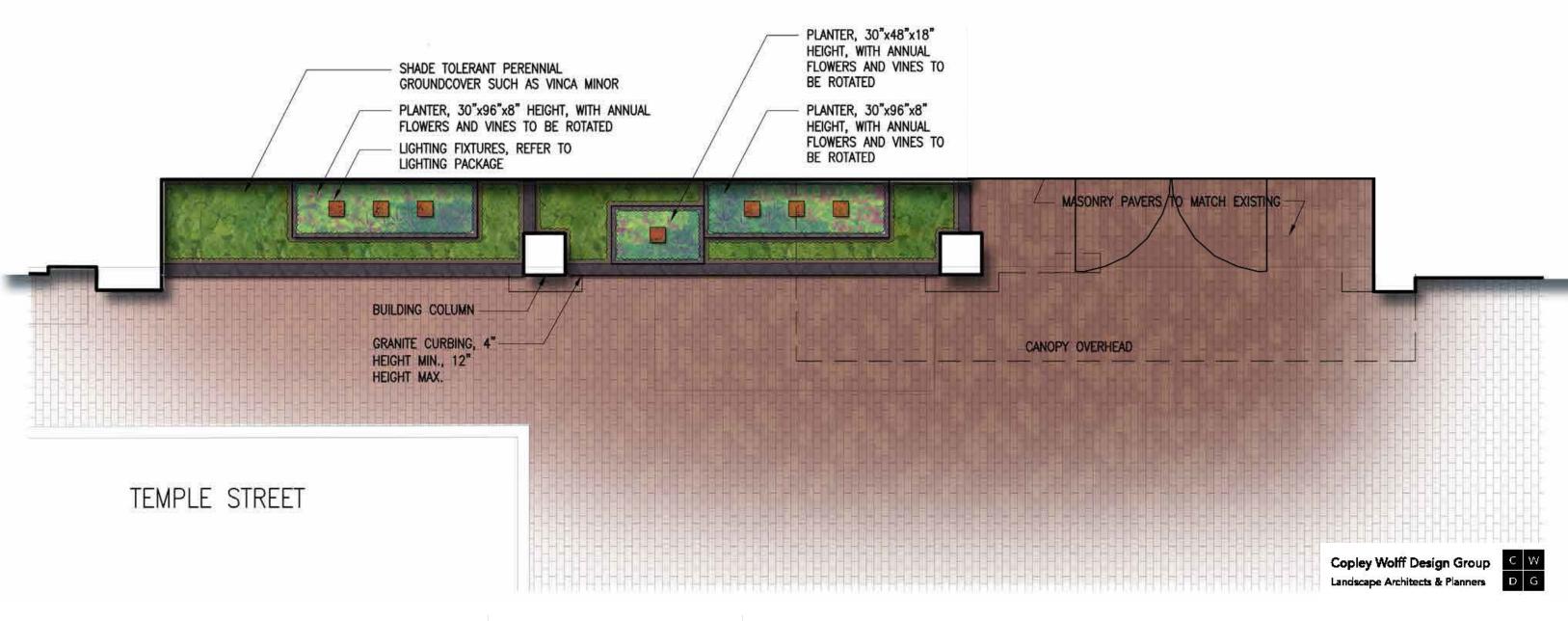


Donahue Entry Sections

March 29, 2017

DEVELOPER : JDMD Owner, LLC






Landscape Plan

March 29, 2017

DEVELOPER : JDMD Owner, LLC



## entry perspective



Archer | Donahue

Landscape Rendering

March 29, 2017

DEVELOPER : JDMD Owner, LLC



**Proviso 3:** That the window details be restudied including the size of the openings, configuration, operation, profiles, and the details of the corner windows.









Archer Original Windows

March 29, 2017



Original Metal Windows-

Replacement Windows -




Archer | Donahue

Archer Original Metal Windows On Ridgeway Lane March 29, 2017



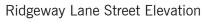




Derne Street Elevation



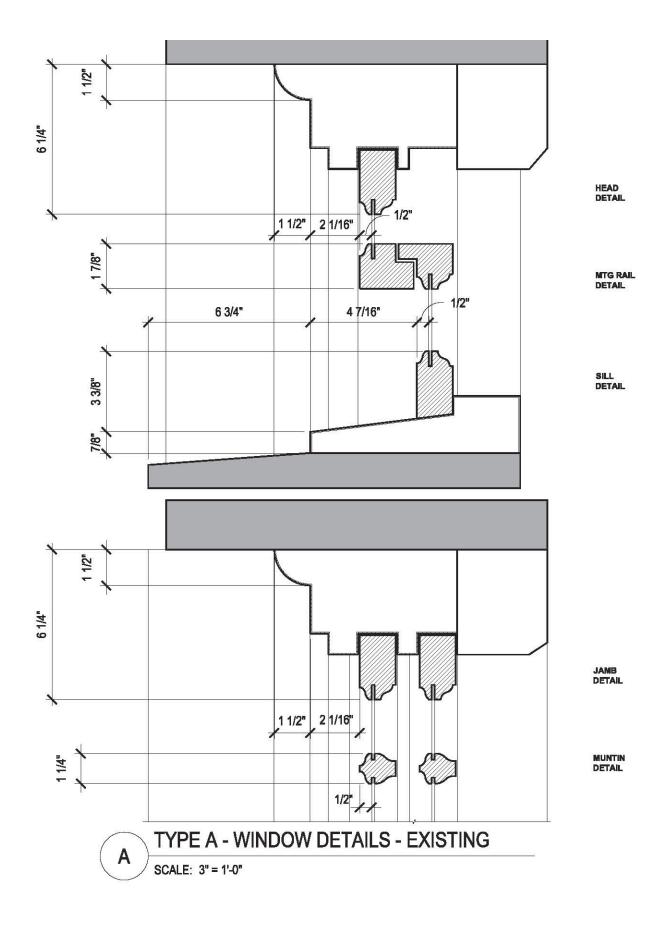
Temple Street Elevation

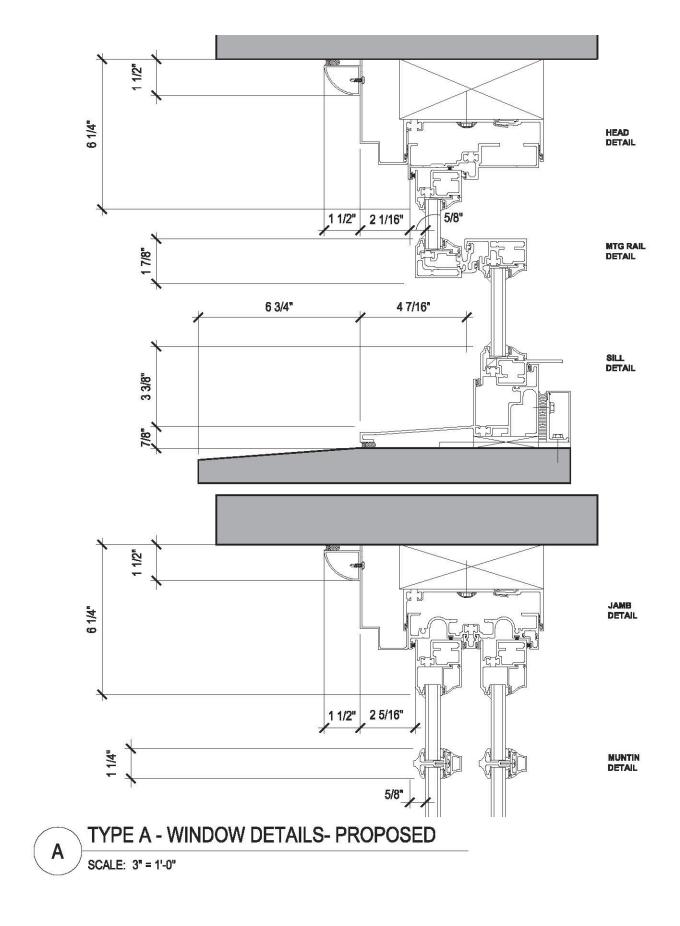




March 29, 2017







14188

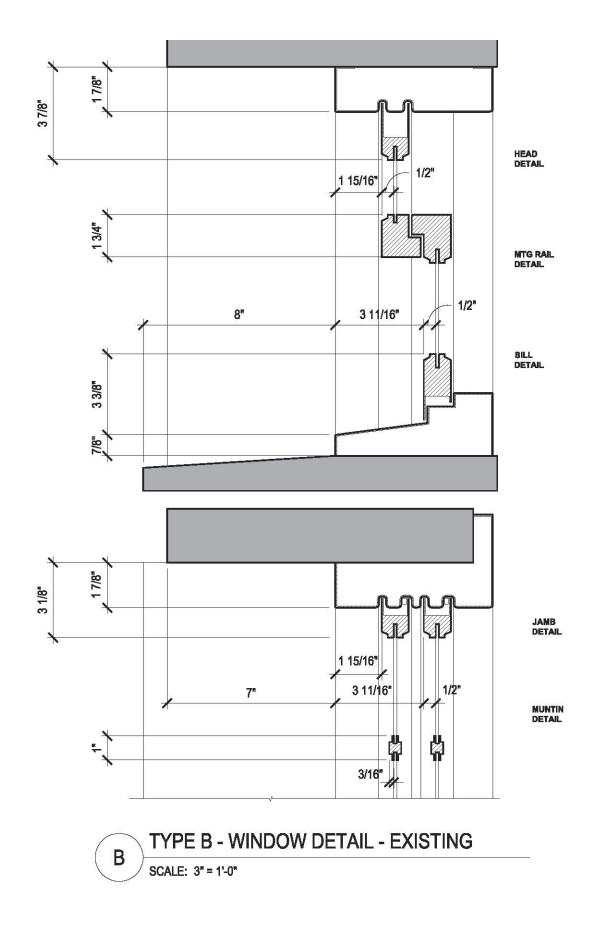
Archer | Donahue

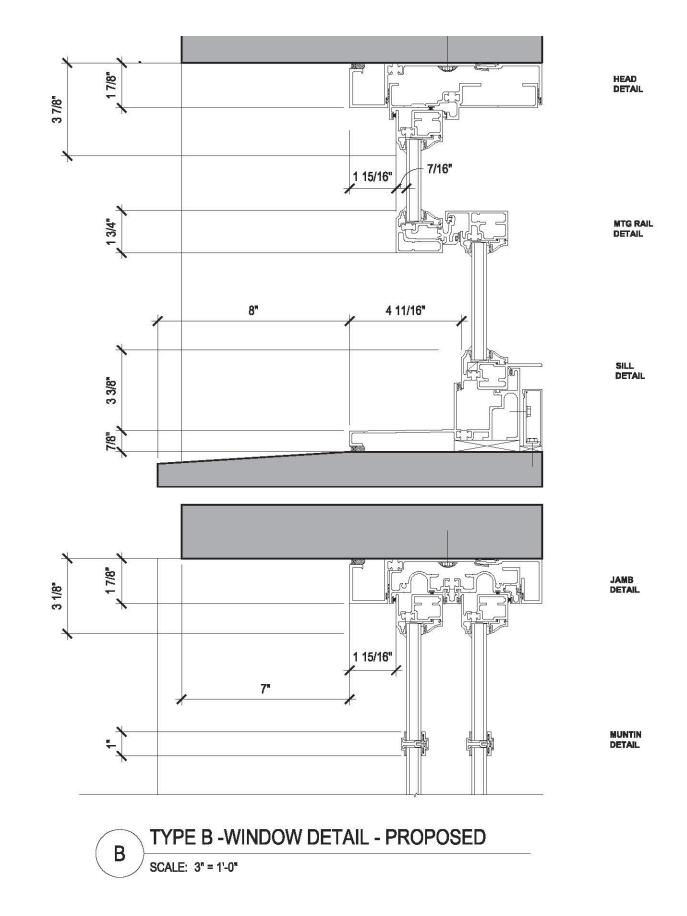
Type A Window

March 29, 2017

DEVELOPER : JDMD Owner, LLC





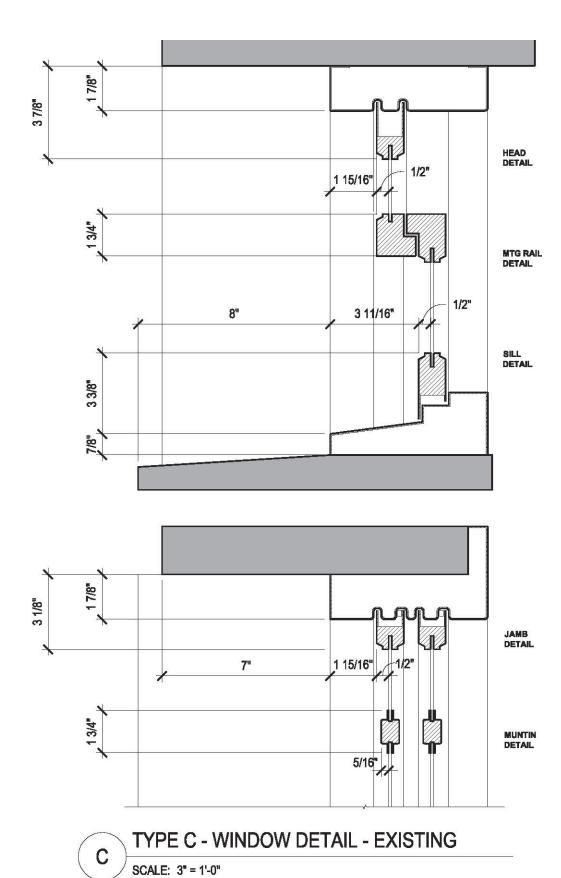


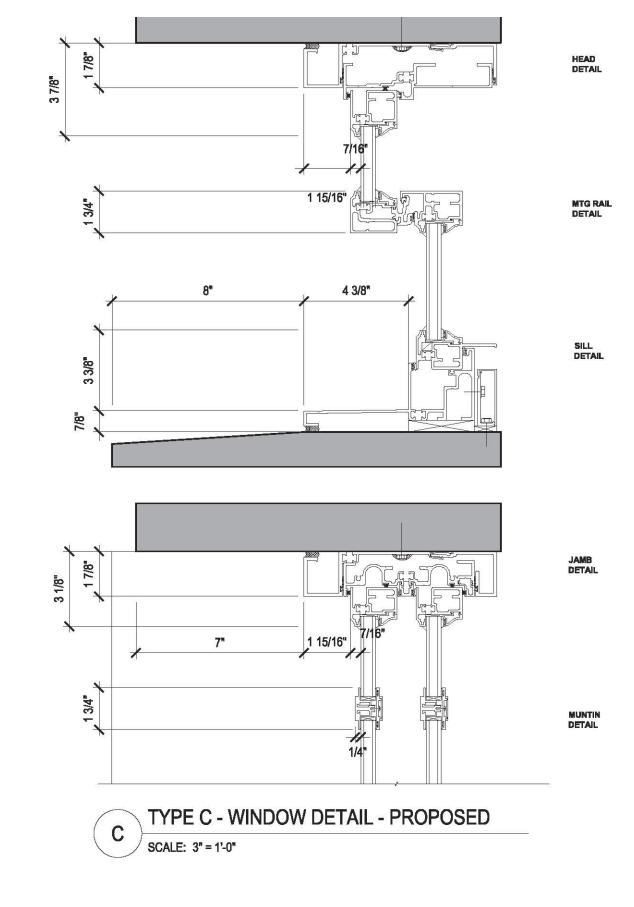
March 29, 2017

Type B Window

DEVELOPER : JDMD Owner, LLC

14188



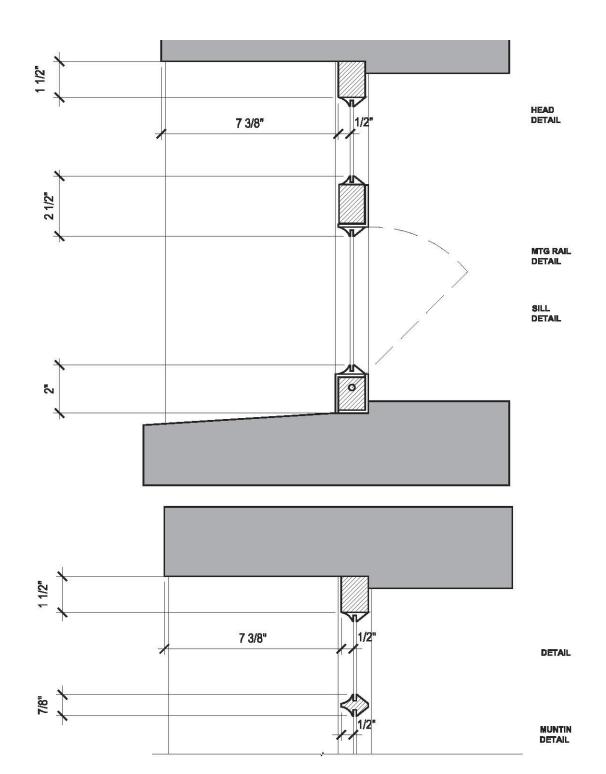


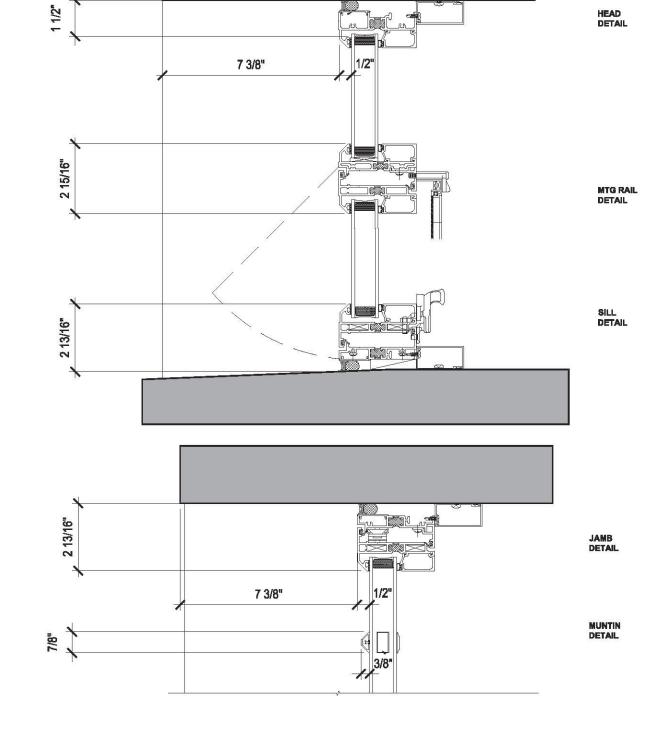


March 29, 2017

DEVELOPER : JDMD Owner, LLC









TYPE D - WINDOW DETAIL - PROPOSED

SCALE: 3" = 1'-0"

14188

Archer | Donahue

Type D Window

March 29, 2017

DEVELOPER : JDMD Owner, LLC









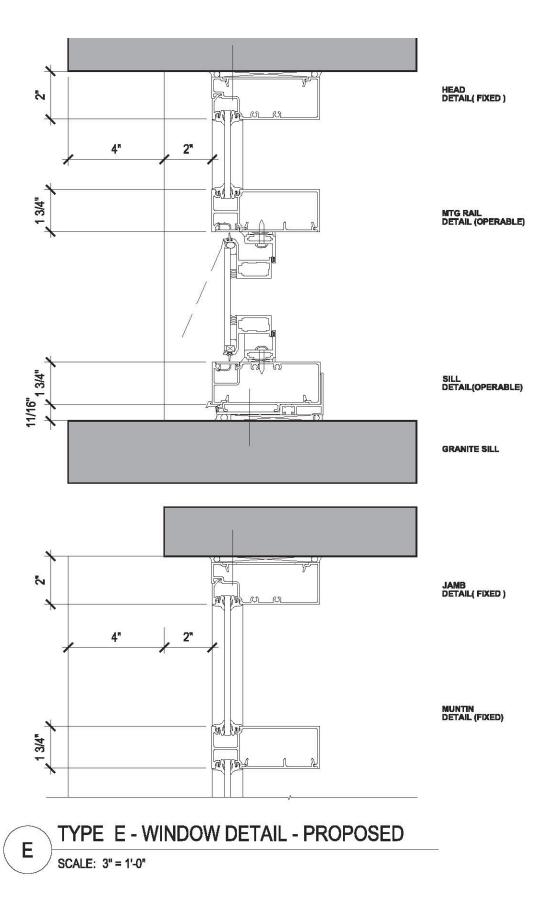
14188

Temple Street Elevation Alley (North) Elevation Ridgeway Lane Elevation



Donahue Building Elevations Current Design March 29, 2017



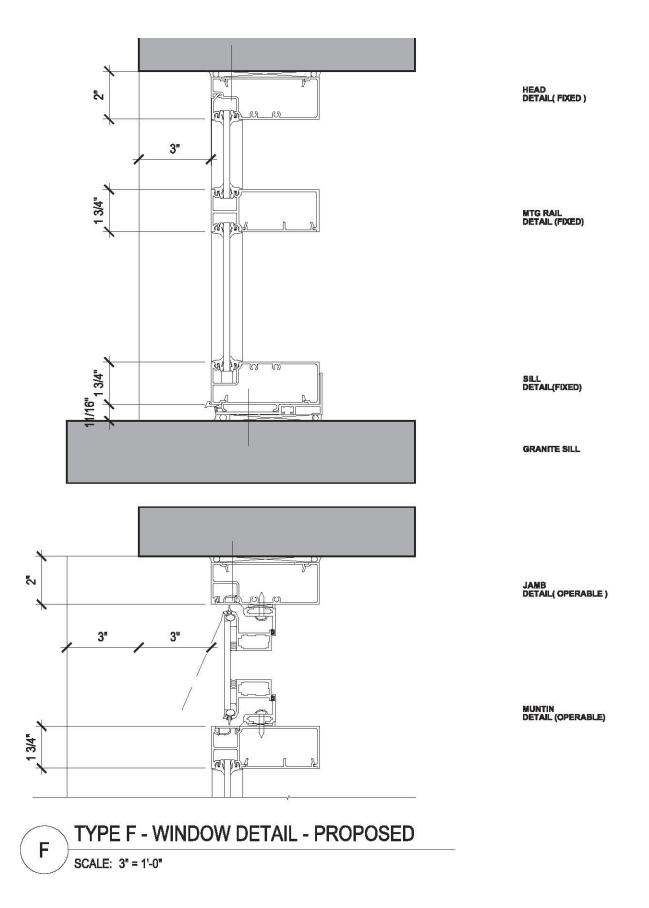




Ribbon Window Detail

March 29, 2017









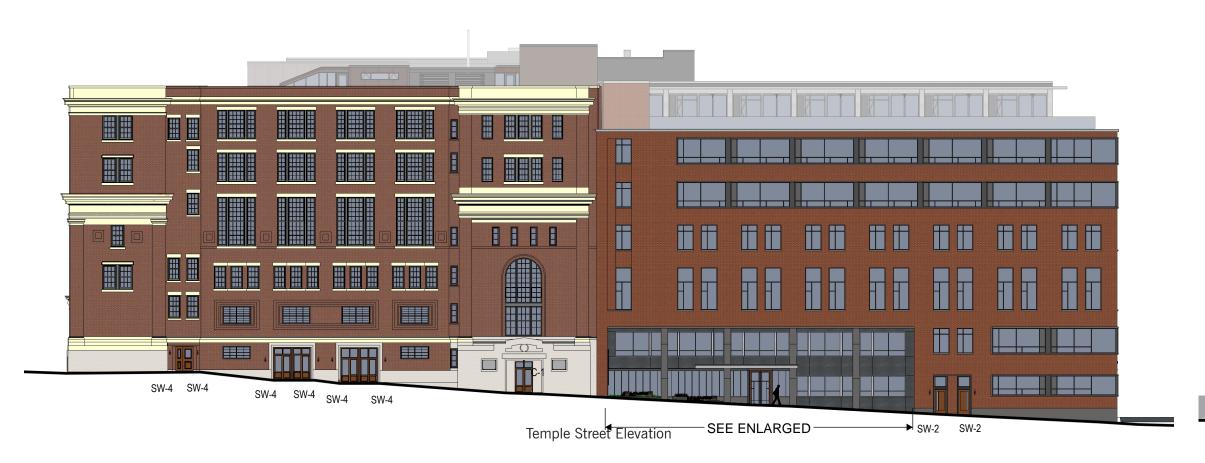
March 29, 2017



## **Proviso 4:** That a final lighting plan be submitted, including for the Ridgeway Lane facade.









Alley (North) Elevation



SW-2 **TROY LIGHTING** ETHOS LED OUTDOOR WALL SCONCE 4.5"W X 15"H



SW-3 **MODERN FORMS- PANDORA 9** LED 9"W X 9"H



SW-4 **CRENSHAW- CUSTOM BRACKET SCONCE** LED 6" Dia. Shade X 13"H



C-1 **HUBBARDTON FORGE** TWILIGHT OUTDOOR SEMI-FLUSH 6"W X 4.9H"

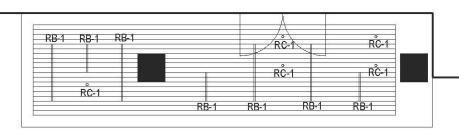


CAM SECURITY CAMERA **TEKA ILLUMINATION** SURFACE MOUNTED OBSERVATORY









**SW-1 ALVA TEX LED**2X 60"L x 12"W x 4"D



Shown: TEX 30 with Graphite Finish

**SG-1 B. LUX AMS OUTDOOR (CORTEN STEEL)**15 3/4" X 15 3/4" X 15 3/4"

Archer | Donahue

Conahue Building Entry

Canopy Reflected Ceiling Plan

March 29, 2017

DEVELOPER : JDMD Owner, LLC

ARCHITECT : The Architectural Team

Plexineon White 1X Series



PRODUCT FEATURES

• Four Kelvin temperatures
• Energy efficient
• Long lifetime
• Stable and consistent color temperature
• Low voltage
• Easy to install
• Cool to the touch
• For use as exterior or interior accent lighting, direct view or policy applications, coves & more

ILIGHT TECHNOLOGIES www.ilight-tech.com

**RB-1 PLEXINEON WHITE LED**48"L x 1/2"W
24"L X 1/2"W



2" LED Downlight Open & Wall Wash **D2LED** 120V or 277V High Output DATE TYPE:

FRM NAME:

PROJECT:

Architektur

Ceiling Cutout: 27/4"

Ceiling Thickness 1/4: 11/4"
For conversion to millimeters.

RC-1 ARCHITECKTUR LED DOWN LIGHT 3" DIAMETER





Derne StreetxEllevation

Ridgeway Lane Elevation

**Building Elevations** 



SW-3 MODERN FORMS- PANDORA 9 LED 9"W X 9"H



CAM SECURITY CAMERA TEKA ILLUMINATION SURFACE MOUNTED OBSERVATORY



RC-1 ARCHITECKTUR LED DOWN LIGHT 3" DIAMETER

DATE:	TYPE:
FIRM NAME:	
PROJECT:	
- 170	2. A
$\Lambda$ rch	itektur Ceiling Cubut: 27/8

tat the architectural team

**Proviso 5:** That detailed drawings for the replacement doors and transoms including cutsheets for the hardware be submitted.





ARCHITECT: The Architectural Team



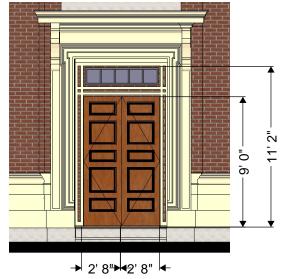








**EXISTING DOOR PHOTO** 

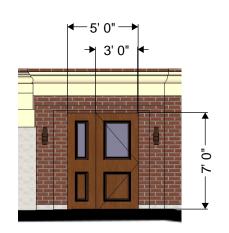


**UNIT ENTRY** (2) 2' 8" X 0' X 1 3/4" STAINED MAHOGANY DOORS



Baldwin- Tremont Entrance Trim Oil Rubbed Bronze finish 17" x 3 3/8" x 2 1/2" projection

**EXISTING DOOR PHOTO** 



STAIR EGRESS 3' X 7' X 1 3/4" STAINED MAHOGANY



Baldwin- Tremont Entrance Trim Oil Rubbed Bronze finish 17" x 3 3/8" x 2 1/2" projection

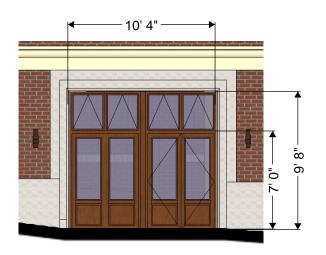
**EXISTING DOOR PHOTO** 



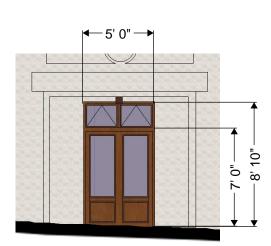
**UNIT WINDOWS** STAINED MAHOGANY FIXED DOOR AND OPERABLE TRANSOM WINDOWS

March 29, 2017

**EXISTING DOOR PHOTO** 



UNIT ENTRY AND SIDELIGHTS 2' 8" X 7' STAINED MAHOGANY DOOR, SIDELIGHTS, AND OPERABLE TRANSOM WINDOWS



**AMENITY WINDOWS** STAINED MAHOGANY FIXED DOOR AND OPERABLE TRANSOM WINDOWS



Baldwin- Tremont Entrance Trim Oil Rubbed Bronze finish 17" x 3 3/8" x 2 1/2" projection

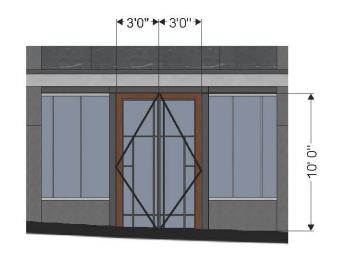
Archer Doors

DEVELOPER : JDMD Owner, LLC ARCHITECT : The Architectural Team

tat the architectural team

Archer Donahue

Boston, MA



MAIN ENTRY (2) 3' X 10' X 1 3/4" STAINED MAHOGANY AND STEEL DOOR

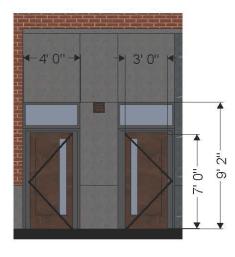


→ 3' 0" |

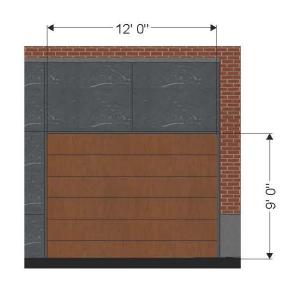
UNIT ENTRY 3' X 7' X 1 3/4" STAINED



MAHOGANY DOOR



SECONDARY ENTRY 3' X 7' X 1 3/4" BRASS DOOR WITH BRONZE FINISH



**GARAGE** 12' X 9' OVERHEAD DOOR STAINED MAHOGANY



STAIR EGRESS 3' X 6' 8" X 1 3/4" PAINTED STEEL





OPTION A Sargent Lock - 7800 Mortise Lock - MD Centro with LE1 Escutcheon Oil Rubbed Bronze Finish





OPTION A Sargent Lock - 7800 Mortise Lock - MD Centro with LE1 Escutcheon Oil Rubbed Bronze Finish



Donahue Doors

March 29, 2017

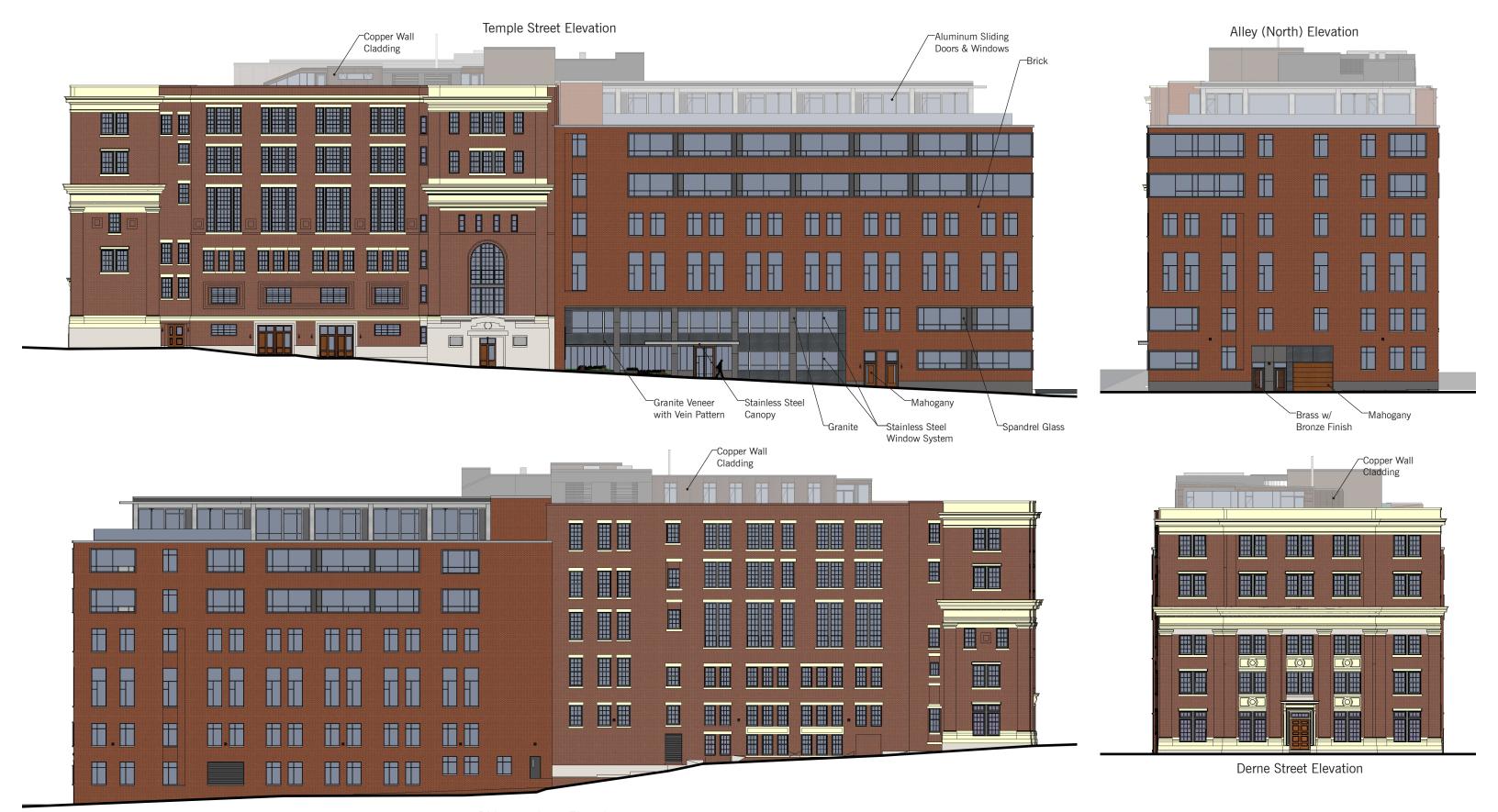
DEVELOPER : JDMD Owner, LLC

ARCHITECT : The Architectural Team



## **Proviso 6:** That the materials be restudied, including the number of materials and finishes.





Ridgeway Lane Elevation

Archer | Donahue

**Buidling Elevations** 

March 29, 2017

DEVELOPER : JDMD Owner, LLC

ARCHITECT : The Architectural Team



**Proviso 7:** That the configuration of the infill at the entrances on the passageway (North) Facade be restudied.





ARCHITECT: The Architectural Team



Archer | Donahue

North Alley Elevation

March 29, 2017

DEVELOPER : JDMD Owner, LLC

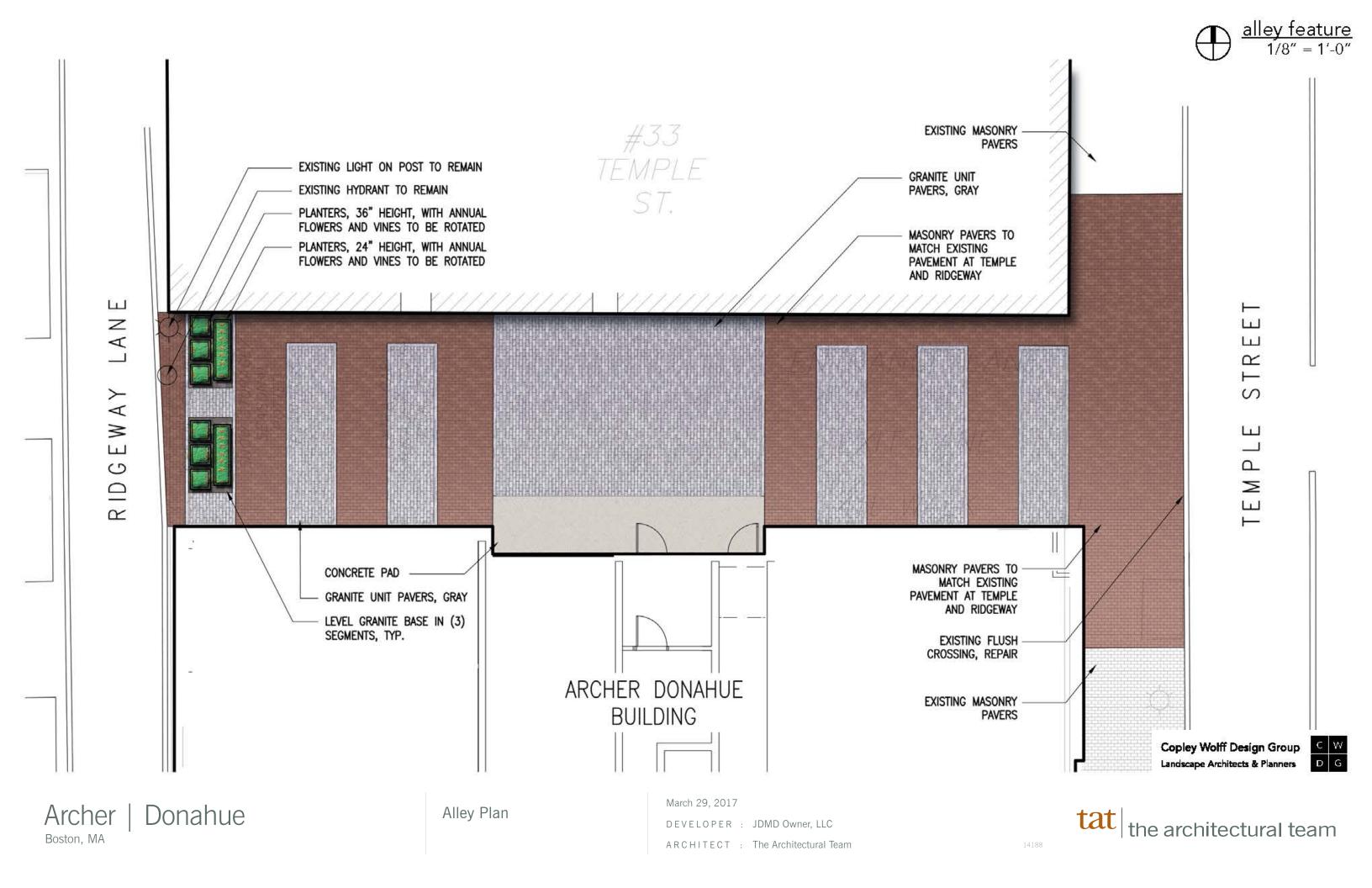
ARCHITECT : The Architectural Team



**Proviso 8:** And that the shape, size and materials of the planters at the passageway be restudied.









Donahue Archer Boston, MA

Planter Detail

DEVELOPER: JDMD Owner, LLC

ARCHITECT : The Architectural Team











planter examples

Copley Wolff Design Group Landscape Architects & Planners



14188