





PROPOSED WORK

1/8" = 1'-0"

24 JOY ST.



24 JOY STREET BOSTON, MA 02114

© Silverman Trykowski Associates, Inc. expressly reserves its common law copyright and other property rights in these plans. These plans are not to be reproduced, changed or copied in any form or manner whatsoever nor are they to be assigned to any third party without first obtaining the expressed written permission and consent of Silverman Trykowski Associates, Inc.



125 Broad Street, 7th Floor Boston, MA 02110 t: 617.426.1501 f: 617.426.5491

www.sta-design.com

DESIGN DEVELOPMENT



No.	Description	Date
Scale		1/8" = 1'-0

 Scale
 1/8" = 1'-0"

 Project Number
 2017.20

 Date
 12/20/17

 Drawn by
 JWC

 Checked by
 TT

DD-100 PHOTOS







### ENTRANCEWAYS



Handcrafted from the finest wood available,

Andersen® entranceways introduce

your home with uncommon elegance.

They showcase artistry, intricacy and exceptional

beauty to complement the character of your

home and those who live inside.





### Straightline (331)


Shown as a double door in mahogany\* with a direct-glazed Arch transom. Hardware manufactured by others.

\* Actual wood is sapele, a non-endangered species of mahogany, grown in Africa, with color and characteristics similar to American mahoganies.









## The sum of its parts

**Dramatic shapes and sizes** enhance your home's architecture.

**The very finest grades** of oak, maple, cherry, pine, mahogany\*, alder and vertical grain douglas fir.

Other wood species are available through special order.

**Divided light grilles** in standard and custom patterns.

**Stunning sidelights and transoms** open a home to light and add a dramatic flair to any entranceway.

Optional handle hardware comes in a variety of styles and finishes.

**A wide variety of glass options** offer efficiency and beauty. Decorative glass options available.

Rectangular7	
Arched17	
Options & Accessories28	

#### Arch (108)

Shown in oak with sidelights (118), Capri hardware (sold separately) and custom Prairie grilles.

<sup>\*</sup> Actual wood is sapele, a non-endangered species of mahogany, grown in Africa, with color and characteristics similar to American mahoganies.



# Rectangular

Straightline Arts & Crafts

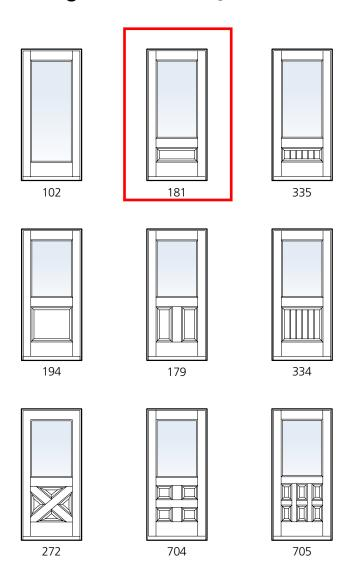


Straightline (201)
Shown in oak with Capri

#### Straightline (181)

Shown in mahogany\* with sidelights (183), direct-glazed elliptical transom, custom grilles and custom art glass. Hardware manufactured by others

### Straightline - Rectangular Glass Panel



### Straightline (194)

Shown in mahogany\* with sidelights (182), direct-glazed half circle transom, Capri hardware (sold separately) and Colonial grilles.

\*Actual wood is sapele, a non-endangered species of mahogany, grown in Africa, with color and characteristics similar to American mahoganies.







# Wood

The finest grades of pine, maple, alder, cherry, oak, vertical grain douglas fir and mahogany\* are standard. Other wood species may be available through special order. Species can be varied on the interior

and exterior. Many entranceways are also available with







Alder



Maple



Cherry

<sup>\*</sup> Actual wood is sapele, a non-endangered species of mahogany, grown in Africa, with color and characteristics similar to American mahoganies.



Oak



Mahogany\*



Vertical Grain Douglas Fir

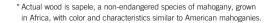
### **Brickmould**

Seven widths of exterior brickmould and nine profiles are available in pine, maple, alder, cherry, oak, vertical grain douglas fir and mahogany.\* Curved and lineal options are also available. Aluminum-clad brickmould options are available to match entranceways with clad exteriors.

### **Interior Casing**

Nineteen profiles of interior casing are available in accenting pine, maple, alder, cherry, oak, vertical grain douglas fir and mahogany.\*

Curved and lineal options are available.



# **Hardware**

Andersen® entranceways give you a multitude of hardware options. They can be predrilled for handle sets, knob sets and lever sets to accommodate most architectural styles and most manufacturers' designs. You can also choose lock and trim sets to match your Andersen® window and patio door hardware. With the exception of our Tribeca® and Albany styles, all are forged from the finest brass and finished in brass, bronze, chrome or nickel. Tribeca and Albany hardware is made from die-cast zinc with low-maintenance finishes. All Andersen® locksets work with both single-point locking systems and multi-point locking systems, which secure the door panel at the top, middle and bottom.





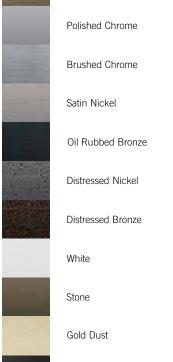












Black

### Capri Hardware

The Capri multi-point lock and trim set is compatible with all Andersen® entranceways, including 21/4" thick panels, as well as Springline, gothic and extended-height doors that cannot accept other Andersen hardware. It is available in your choice of three finishes: polished brass, oil rubbed bronze and satin chrome.



Polished Brass







Satin Chrome


Hinges

Standard ball-bearing hinges are available in stainless steel, white, polished brass and dark bronze.



Hardware sold separately. Distressed bronze and oil rubbed bronze are "living" finishes that will change with time and use. Bright brass and satin nickel finishes on patio door hardware feature a 10-year limited warranty.

Printing limitations prevent exact finish replication. See your Andersen dealer for actual finish samples.



# Features & Options



- ⚠ Tempered high-perfomance Low-E4® glass is standard. Tempered high-perfomance Low-E4® Sun glass is also available for added energy efficiency.
- Engineered timber stiles and rails in the door panels provide strength and stability. Choose from two standard panel thicknesses: 1¾" and 2¼".
- (Fig. 2) Panel interior surfaces are unfinished wood veneers. Available species are pine, oak, maple, alder, cherry, vertical grain douglas fir and mahogany.\*
- Wood exteriors are standard.Aluminum-clad exteriors are available in 21 colors for most entranceway styles.

- (3) Exterior panel mouldings are standard on most panels. Optional raised mouldings are also available on panel interiors and exteriors for added visual definition and style.
- (F) Standard 49/16", 51/4", 69/16" and 71/8" jamb depths are available to match the thickness of most walls. Custom jamb depths are also available.
- Doors are available in both inswing and outswing configurations.



#### Straightline (181)

With sidelights (183), direct-glazed transom and custom grilles. Hardware manufactured by others.



### Weatherstripping

Flexible foam weatherstripping around the door perimeter, combined with a sweep watershed on the bottom of the panel, helps resist wind and water. Outswing doors include an additional rain skirt for greater protection against wind-driven rain.



### **Door Heights & Widths**

Two standard heights, 6'8" and 8'0", and two standard widths, 3'0" and 3'6", are available for most doors.

Custom heights and widths are also available. Heights and widths shown are nominal. For actual unit and rough opening dimensions, contact your Andersen dealer.

### **Sill Options**

A wide variety of sill options are available for both inswing and outswing doors.

### **Outswing Doors**

Outswing sills come in solid oak with metal tread finishes including anodized bronze and aluminum mill. A low-profile sill is also available for outswing doors.



### **Inswing Doors**

Inswing sills come in solid mahogany\* or solid oak with a variety of metal tread finishes including aluminum mill and anodized bronze. Solid wood inswing sills and treads are also available in oak and mahogany\*.



### **Sill Color Options**





Anodized bronze

Gray

### Warranty

Our limited warranty is non-prorated and fully transferable, maintaining its value throughout the coverage period, even if the property changes ownership. The limited warranty for Andersen® entranceways covers glass for 20 years. Decorative insulated art glass and non-glass parts are warranted for 10 years, with the exceptions of unclad door panels and doors used for commercial purposes, which are covered for 5 years. For details, please request a copy of the complete limited warranty from your dealer.

### Straightline (194)

Shown in mahogany\* with sidelights (182), direct-glazed half circle transom, Capri hardware (sold separately) and Colonial grilles.

\*Actual wood is sapele, a non-endangered species of mahogany, grown in Africa, with color and characteristics similar to American mahoganies.





### Respect for the environment is nothing new at Andersen.

For more than a century, it's been part of who we are. Our commitment to recycle and reclaim materials began simply because it was good business. Now it's part of our commitment to sustainability and responsible stewardship of all our resources. Andersen Corporation is committed to providing you with long-lasting, energy-efficient windows and doors.



Andersen makes windows and doors with options that achieve **ENERGY STAR® 6.0** certification throughout the United States.



Andersen is a charter member of the **U.S. Green Building Council** and a strong supporter of its LEED<sup>®</sup> (Leadership in Energy and Environmental Design) Green Building Rating System.



Andersen was the first window and door manufacturer with **Green Seal™** certified products. Please visit our web site at www.andersenwindows.com for a list of certified products.







 $Printed \ on \ FSC^{\textcircled{\tiny{0}}} \ certified \ paper, \ produced \ using \ Green-e \ certified \ renewable \ energy, \ with \ 10\% \ post \ consumer \ recovered \ fiber.$ 

"ENERGY STAR" is a registered trademark of the U.S. Environmental Protection Agency. All trademarks where denoted are marks of their respective owners. ©2015 Andersen Corporation. All rights reserved.10/15 Part #2000652



For help finding an Andersen product or dealer near you, please call us at 877.577.7655 or visit andersenwindows.com.