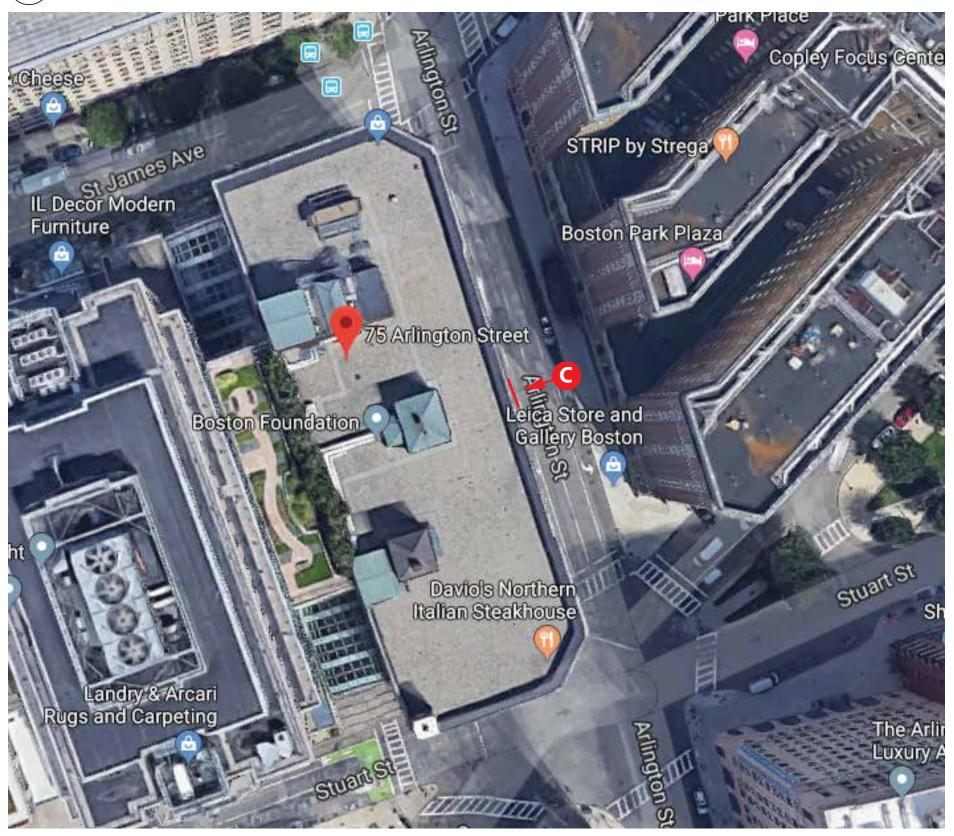
SITE MAP - Sign Location SCALE: NTS



Customer / Job Site

WEWORK

75 Arlington St Boston, MA 02116


Scope of Work

Furnish & Install New Signage


C. Plaque

Signs are subject to local municipal approval. Sizes, placement, and material are subject to change

NORTH ELEVATION - Sign Location SCALE: 1" = 1'







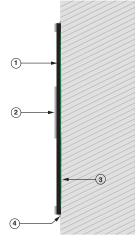
SIGN DETAIL - Section/Attachment

SCALE: NTS

33" from Grade to Center







- 1. 1/4" INSET BACKGROUND
- 2. 1/16" RAISED LETTERS AND BORDER
 3. CONSTRUCTION GRADE ADHESIVE
- 4. SILICONE SEAL EDGES

Customer / Job Site

WEWORK

75 Arlington St Boston, MA 02116

Scope of Work

Furnish & Install New Signage

C. (QTY 1) **Cast Plaque**

- Overall Size: 32" w x 16" h
- 5/8" Cast Alum Alloy, w/ Black Infill
- Adhesive Mounted to Building Fascia



pure alloy, etched 16"h x32"w x 1/4"d

black >< >< exterior wall

Signs are subject to local municipal approval. Sizes, placement, and material are subject to change

adhesive

(ACE Sign CO.)

This design belongs to the ACE SIGN CO. and becomes the property of the customer only upon completion of an order, and is otherwise not to be used in whole or in part without written permission of ACE SIGN CO. • 2540 S. 1ST ST. • SPRINGFIELD, IL 62704 • 217 522-8417

designed by: GO

JOB#: 98220 PROOF DATE: 11/18/19 SCALE: Varies, See Drawing Tile

APPROVED AS/IS APPROVED W/ CHANGES RE-DRAW W/ CHANGES