Fiscal Year 2021 Recommended Budget

Budget Overview Presentation 4.13.2020



City of Boston Mayor Martin J. Walsh



City of Boston Budget

FY21 Budget Framework

City's finances remain strong

- AAA Bond Ratings for 6 years in a row and recognized as one of the US Cities most prepared for a recession by Moody's
- Underlying fiscal conditions remain strong, but caution is needed.

Revenue growth projected for FY21, but significantly less than expected

- Property Tax and New Growth are expected to grow consistent with Prop 2.5
- State Aid is up based on the Governor's House 2 Budget
- Department Revenue expected to be level
- Excise Revenue is closely linked to economy

Limited Spending growth overall, but major investments are funded

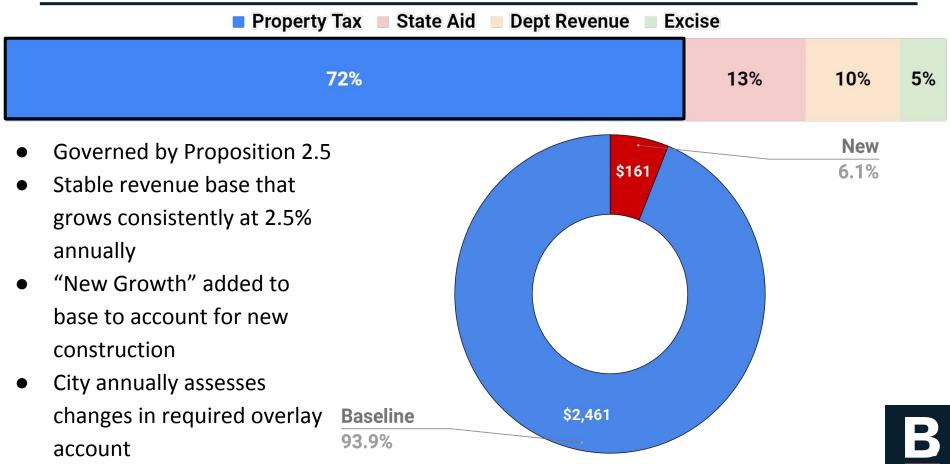
- Major new investments in Education and Housing
- Fully funded fixed costs like Pensions and Debt Service
- New Public Health funding to ensure continued robust response
- Targeted investments funded through identified cost savings

FY2021 Revenue

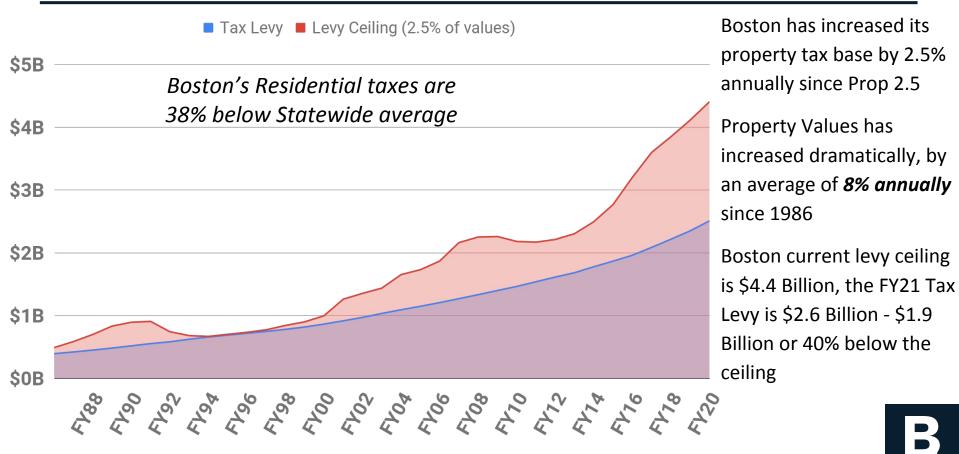
FY2021 Revenue- \$3.647 Billion

Property Tax State Aid Dept Revenue Excise								
	72%			13%	10%	53		
Туре	EV30	FY21	FY20-FY21 Comparison					
	FY20		\$	%				
Property Tax	\$2,461	\$2,622	\$161	7%				
State Revenue	\$464	\$474	\$9.4	2%				
Dept Revenue	\$363	\$364	\$0.5	0%				
Excise Tax	\$205	\$188	-\$17	-8%				
Total	\$3,494	\$3,647	\$154	4.4%				

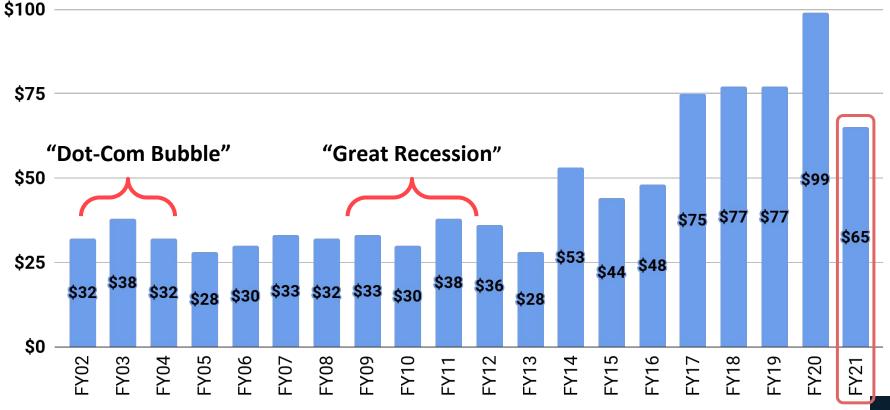
Property Taxes- 72% or \$2.622 Billion



Property Tax Base




Property Tax New Growth

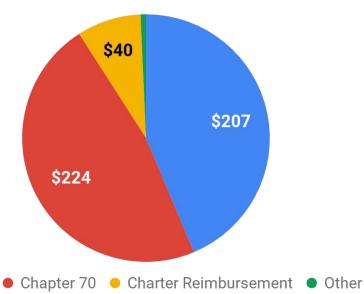


B

State Aid - 13% or \$474 Million



FY2021 State Aid



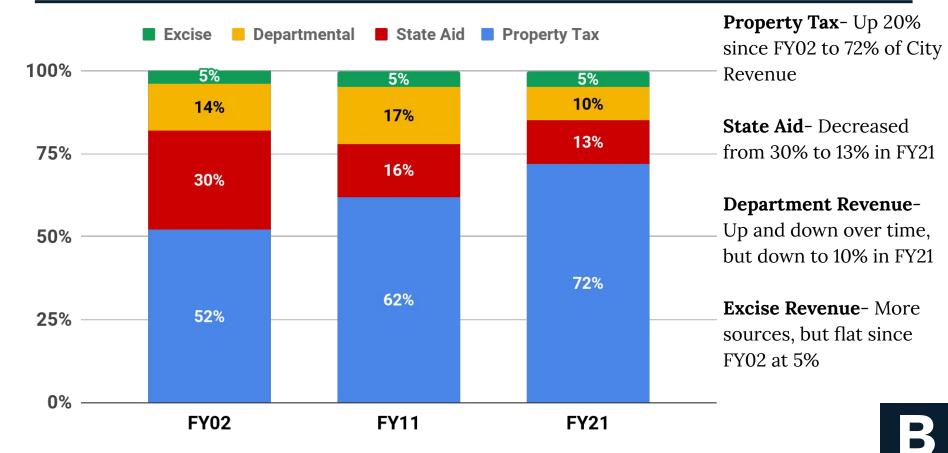
UGGA

\$9 Million increase for FY21 under the Governor's Budget, but State now grappling with their own revenue issues

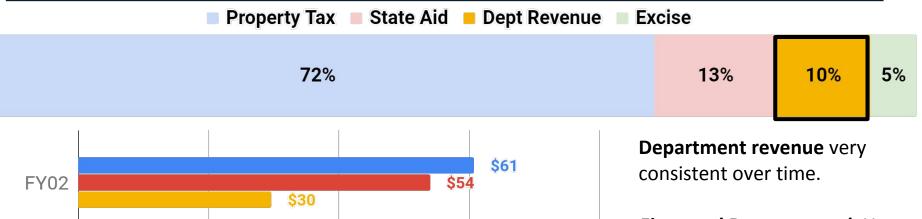
Unrestricted General Government Aid (UGGA)- Same increase for all Cities of 2.8%

Education Aid (Chapter 70 & Charter Reimbursement)- Up \$7 Million thanks to first year of *Student Opportunity Act*

Changing Blend of Revenue Over Past Two Decades

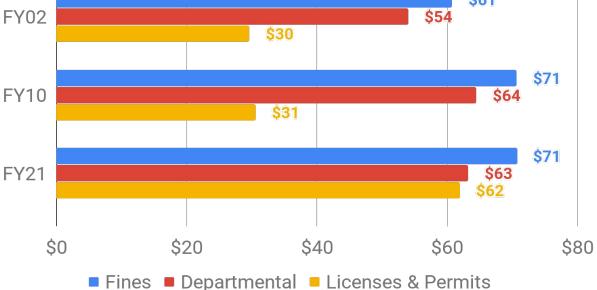


Department Revenue 10% or \$364 Million

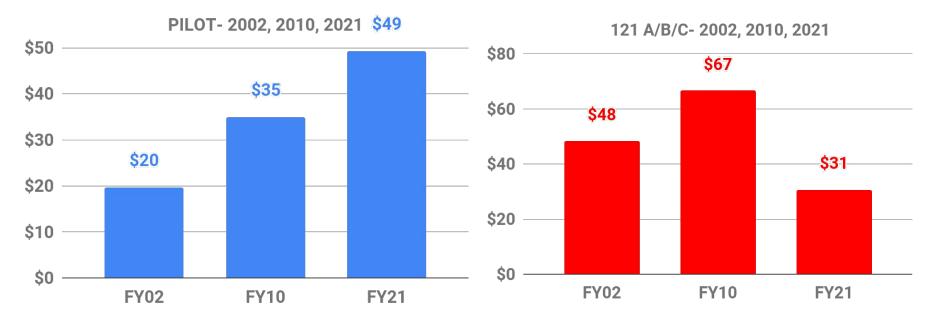


Fines and Departmental- Up slightly since FY02, but level with FY10, very little volatility

Licenses & Permits- Up since FY02 and FY10, but assuming flat growth for FY21



Pilot Payments and 121 Agreements



Pilot Payments up 145% over the past 20 Years and up *\$14 Million since 2010*

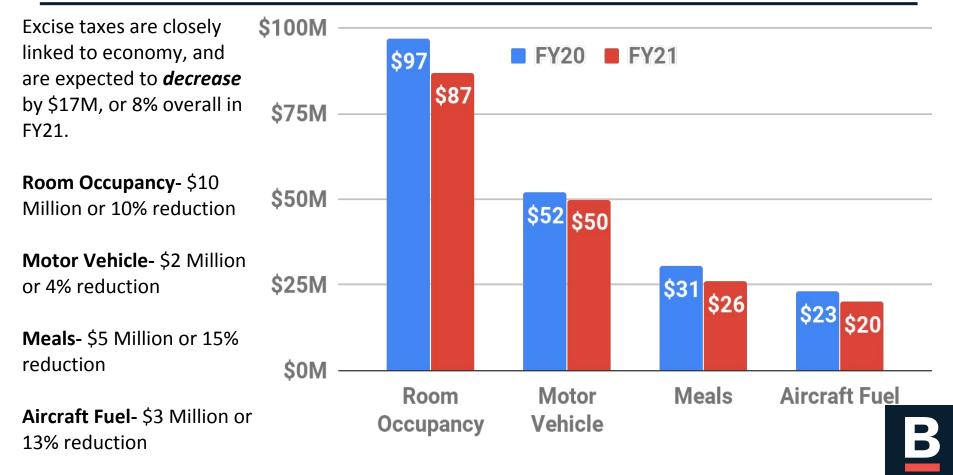
121 A/B/C Agreements *down 46% since* FY2010



Excise Tax Revenue 5% or \$188 Million

Property Tax State Aid Dept Revenue Excise							
72%	13% 10% 5%						
46% Room Occupancy	6.5% levied on both hotels and short-term rental units						
27% Motor Vehicles	\$25 per \$1,000 of vehicle valuation						
14% Meals	0.75% local excise on meals						
Aircraft Fuel	5% of the average sales price, but no less than five cents per gallon						

Excise Tax Revenue and the Economy



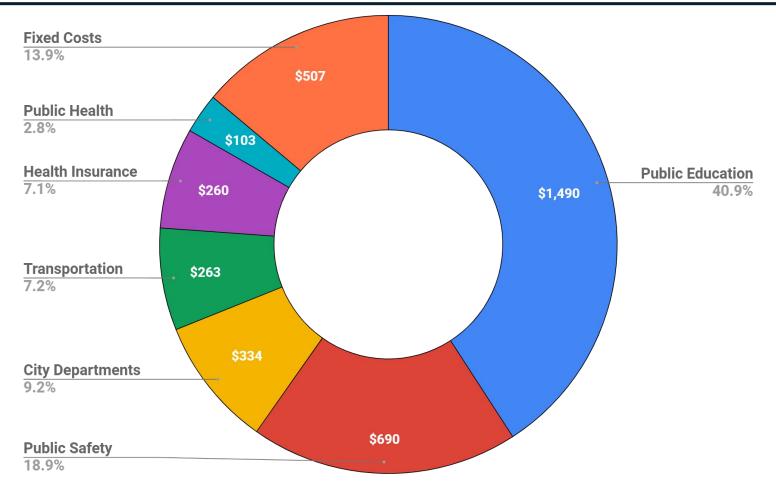
FY2021 Spending

Overall FY21 Budget Summary

Expenditure	FY20	FY21	Change (\$)	Change (%)	
City Departments	\$1,545,748,562	\$1,547,202,540	\$1,453,978	0.1%	
Public Health Commission	\$93,405,428	\$102,473,529	\$9,068,101	9.7%	
Public Education	\$1,393,137,680	\$1,490,591,413	\$97,453,733	7.0%	
Fixed Costs	\$461,251,262	\$507,213,345	\$45,962,083	10.0%	
Total	\$3,493,542,932	\$3,647,480,827	\$153,937,895	4.4%	

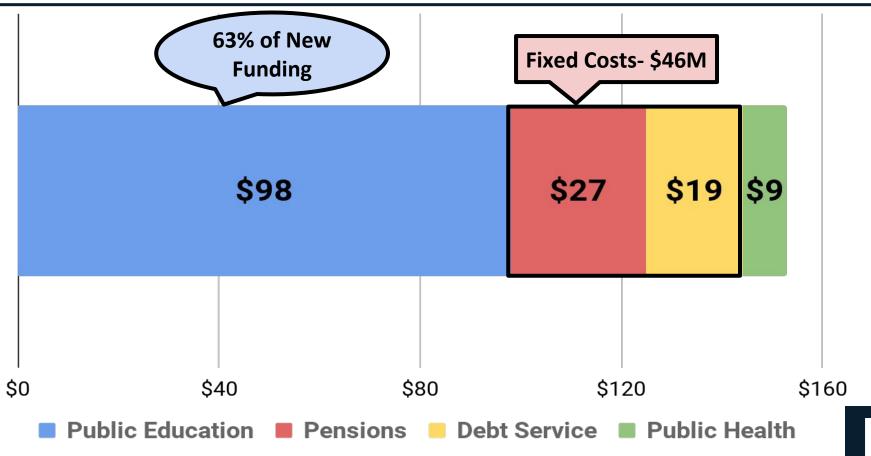


FY21 Operating Budget- \$3.647 Billion

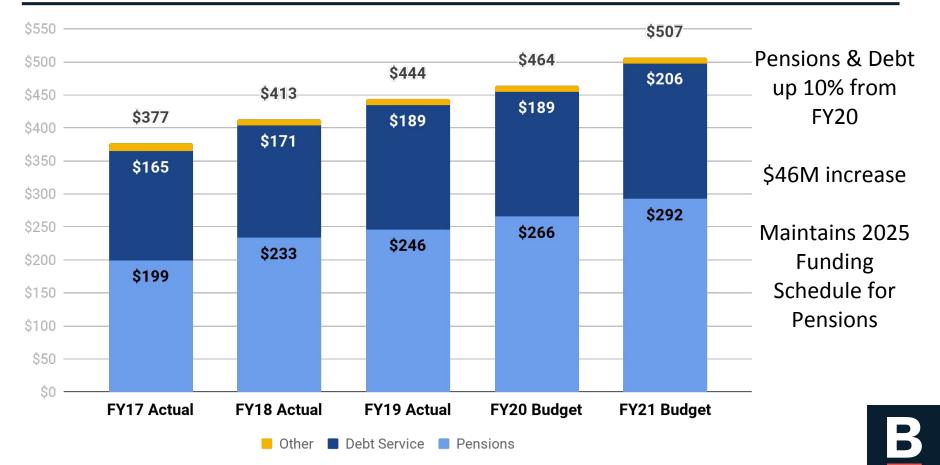


Β

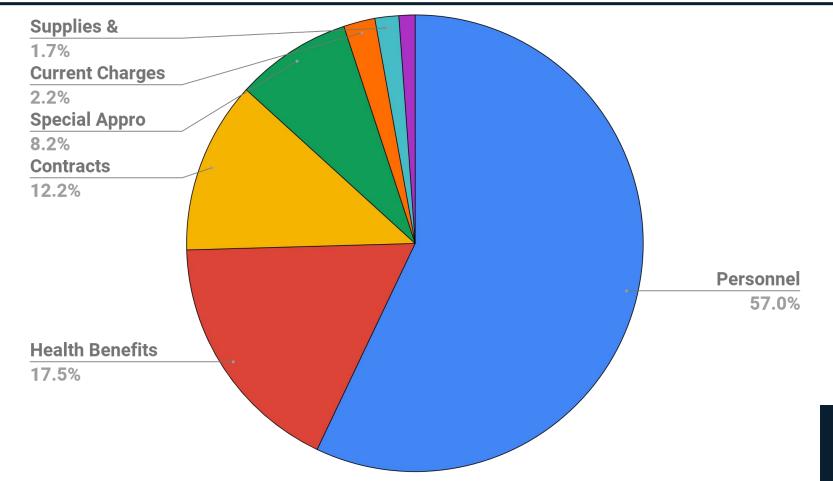
\$154 Million in new funding



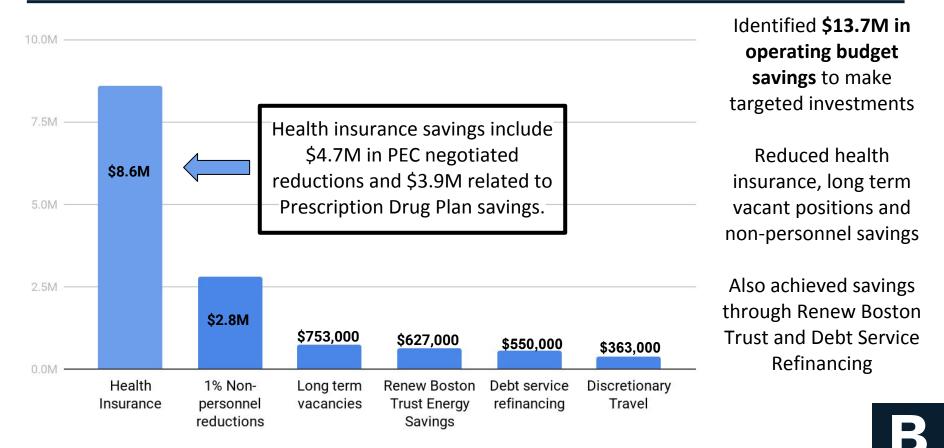
Fixed Costs- \$507 Million or 14%



City Departments - \$1.547 Billion



Achieving Savings Now to Invest



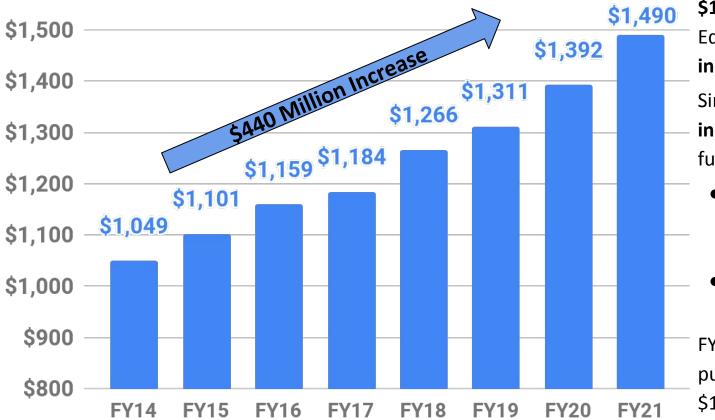
- **Boston Public Health Commission**
- Fund a Robust Public Health Commission- \$103 Million Total, \$9
 Million or 9.7% increase.
- Since FY14, City has increased annual investment in BPHC by over 50%
- Targeted FY21 Investments
 - Violence prevention capacity building (\$354,000)
 - Enhanced Health of Boston population-level data (\$216,000)
 - Essential equipment replacements for Emergency Medical Services (\$1,500,000)
 - \$250,000 to study the implementation of respite housing shelter for those experiencing homelessness and substance use







Public Education- BPS and Charter Schools



\$1.490 Billion for Education in FY21, \$97M increase or 7% Since FY14 \$440M increase in Education funding

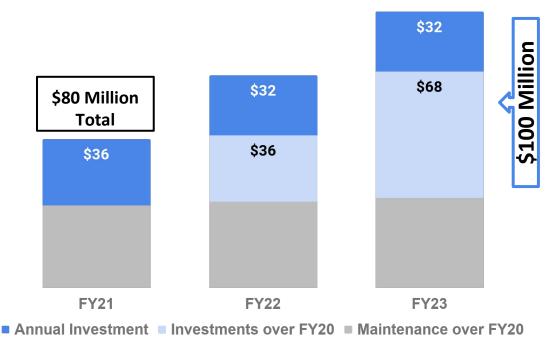
- \$320M increase for Boston Public Schools
- \$121M increase in Charter Tuition
- FY21 over **\$22,000** per pupil spending, up from

\$16,000 in FY14

\$100 Million Investment in New Classroom Funding

- Three-year commitment to BPS to provide new resources above and beyond standard cost increases
- Allows for significant new resources, long range planning and execution of new Strategic Plan
- Opportunity for BPS to find efficiencies and re-invest those savings in the classroom

3-Year \$100 Million Commitment



Β

FY2021 BPS Budget

FY21 City investment of **\$1.26 Billion** in BPS, an **\$80 Million** or **7% increase over FY20**

- **\$44 Million** for baseline cost increases, including student services, CB contract, transportation and operations.
- **\$36 Million** in new investments directly in classrooms
 - *\$9 Million* A strong foundation for student success and support to connect families to resources.
 - \$12 Million- Increase teacher's skill through coaching and developing high-quality curriculum.
 - \$15 Million- High-quality learning materials, resources and improved learning environments.



Transformative Investment in Housing- \$16 Million

	Operating	Capital
Create Affordable Homeownership Opportunities	\$2,400,000	
Increase Downpayment Assistance for First-Time Homebuyers	\$1,400,000	
ONE Plus Boston Mortgage Program	\$1,000,000	
Preserve and Generate Affordable Rental Opportunities	\$3,233,069	\$5,000,000
BHA Elderly/Disabled Housing Upgrades		\$5,000,000
City-Funded Voucher Program	\$2,500,000	
Housing Preservation	\$348,069	
Increase Tenancy Preservation Flexible Financial Assistance	\$250,000	
Continue and Expand Housing Court Navigator	\$135,000	
Advance Structural Change	\$150,000	\$5,000,000
Infrastructure Fund to Support Housing Development		\$5,000,000
MWBE Developer Fund	\$150,000	
TOTAL	\$5,783,069	\$10,000,000

B

Targeted Investments in FY2021

- **\$1.9 million** to provide rapid rehousing for Youth & Young Adults and expanding efforts to end chronic & family homelessness
- *\$1.0 million* for a citywide campaign targeting violence prevention
- *\$630,000* to expand Zero Waste including robust compost pilot, education and supports
- *\$1.3 million* for new staff, maintenance and annual Street Tree plantings, Trees/Urban Forestry
- *\$900,000* in new funding for our most vulnerable residents including;
 - Human Rights Commission
 - Boston Saves
 - Immigrant Defense Fund
 - Language & Food Access
 - Childcare Entrepreneurs and,
 - Financial Security for Seniors

Capital Plan

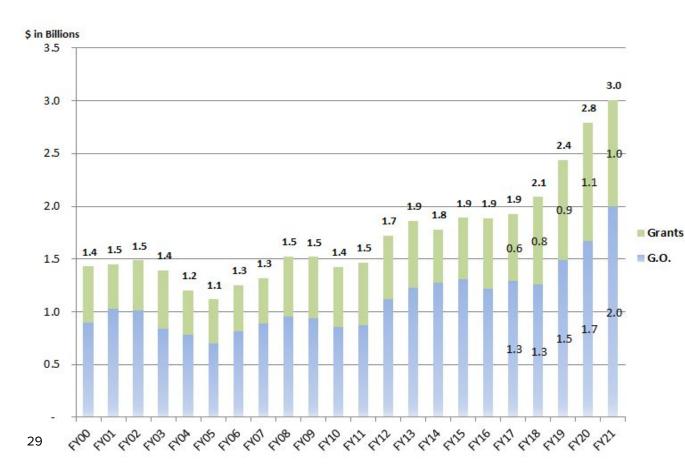
FY21-25

FY21-25 Capital Plan

- City maintains a large inventory of capital assets, like roads, bridges, schools, parks and municipal buildings
- The City uses a combination of General Obligation Bonds and Federal and State Grants
- FY21-25 Capital Plan reflects strategic master plans and will invest in all parts of civic life in neighborhoods across the City



History of the Capital Plan

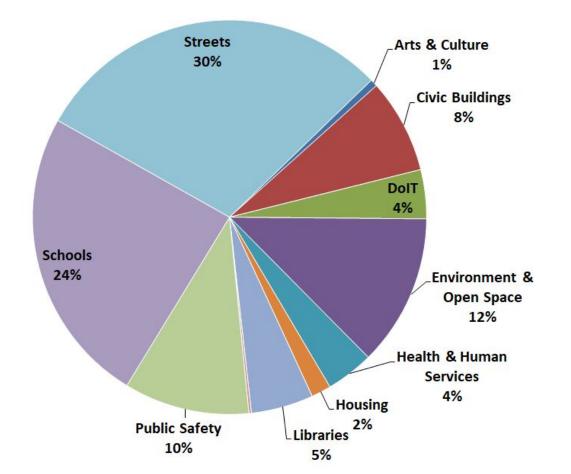


The City has increased the size of the Capital Plan by over **\$1 Billion since FY14**, or about 70%, or 10% per year

The increase reflects major new investment programs in BPS, Libraries, Parks, and transportation projects throughout the City

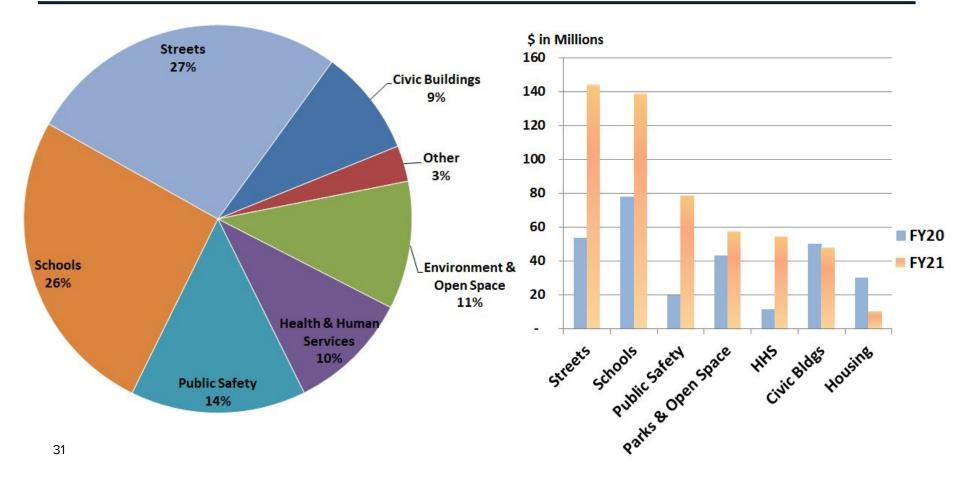
The plan has also grown through increased access to Federal Grants, and State MSBA funding

Recommended FY21-25 Capital Plan \$3.00 Billion

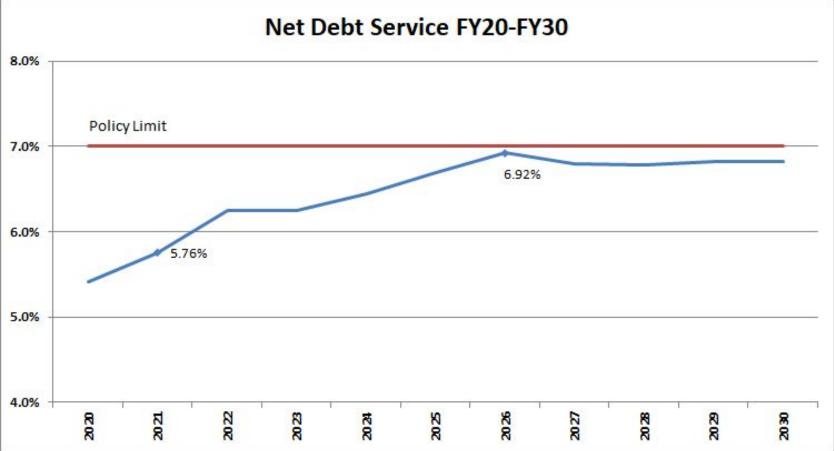


Β

New G.O Funding: \$538 Million



Debt Affordability



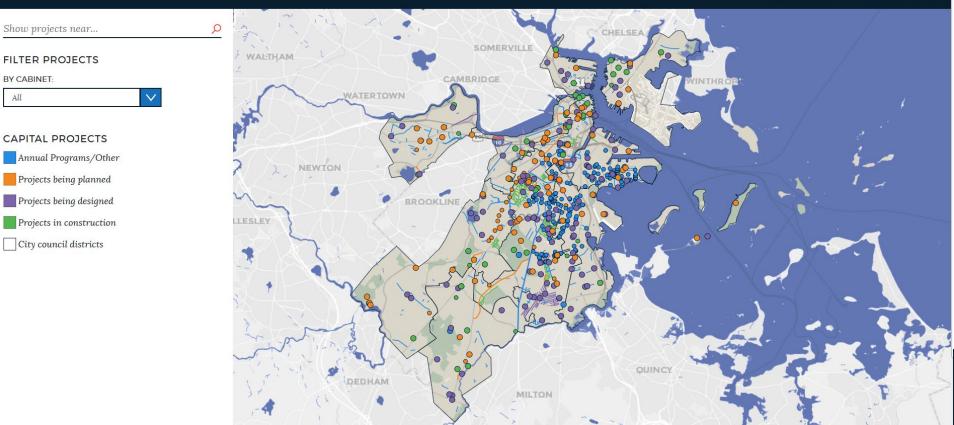
32

Online Capital Maps Feature

CAPITAL PROJECTS Fiscal Years 2020-2024

CITY of BOSTON Mayor Martin J. Walsh

VIEW THE MAP GET THE DATA ABOUT



Budget.Boston.Gov

CITY of BOSTON Mayor Martin J. Walsh

PAY AND APPLY PUBLIC NOTICES

H

MENU

HOME | FISCAL YEAR 2021

Last updated: 12/16/19



FISCAL YEAR 2021

The Fiscal Year 2021 Recommended Budget is balanced and responsible, robust and forward-looking BUDGET 617-635-3870 BUDGET@BOSTON.GOV

Still have questions? Contact: