

TABLE OF CONTENTS

Table of Contents	2
Overview	3
Site Plan – Fire Escape Proposal	4
Content Photos Rear Roof Existing Fire Escape Platform View from Rear Window (#1) View from Rear Window (#2)	5
Roof Deck Proposal – Plans Elevations	6
Roof Deck Dimensions	7
Pella Door Dimensions	8

Overview

- I appreciate the opportunity to present my proposal.
- Details are outlined in the upcoming slides.

APP # 20.1121 SE 45 West Newton Street. Proposed

Work: At the rear façade which faces a public street, construct a roof deck on an ell; construct a fire escape for deck access; remove one (1) window and install a door.



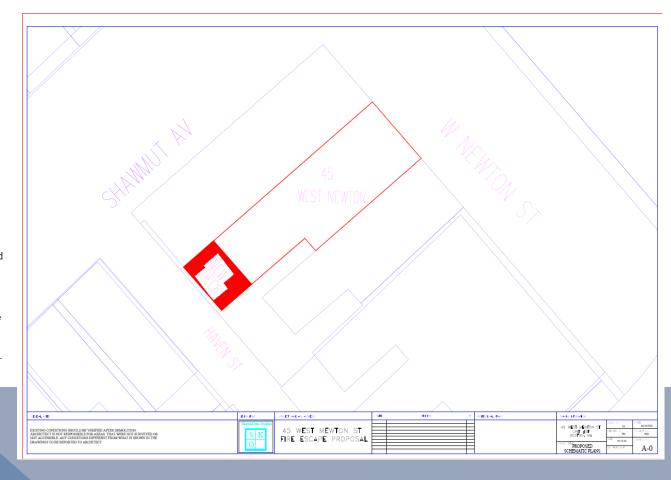


SITE PHOTOS

SITE PLAN: 45 WEST NEWTON ST

Fire Escape Proposal


- The proposed work is the replacement of an inadequate fire escape platform, to allow a safe exit from the 2nd FL, (Unit 2F), condo, to the rear roof of the building.
- Currently, in the event of an emergency, occupants are only able to exit a window and stand on the existing fire escape platform.
- The fire escape platform is located at the rear of the building, in the ell, with no access to presumed safety away from the Unit.
- Unit 2R, also know as Unit 3, has a fire escape from the kitchen but there is no exiting fire escape for Unit 2F. All upper Units in the building, with the exception of Unit 2F, have fire escape access.
- The proposal is to build a new fire escape and extending the stairs to the rear roof of the 2nd FL., above Unit 2R. This new path would allow occupants to safely exit the building to the rear roof, providing an escape route from Unit 2F and an additional escape route for Unit 2R.



REFERENCE PHOTOS









PICTURE OF THE EXISTING ROOF:

View from the 5th floor at the rear of the building, the proposed deck will be on the roof of the 2nd floor, at the rear of the building.

PICTURE OF THE EXISTING FIRE ESCAPE PLATFORM:

Access to outside window but not adequately leading to safety

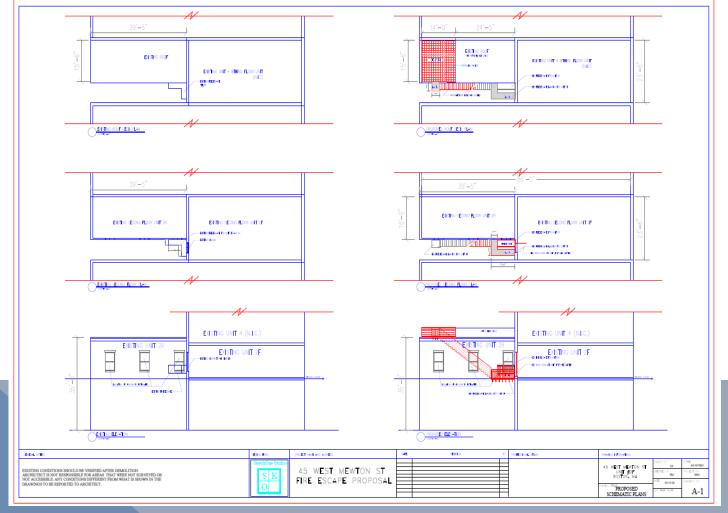
PICTURES OF THE VIEW FROM THE CURRENT WINDOW:

Proposal being made to convert the window into a door

Roof Deck Proposal

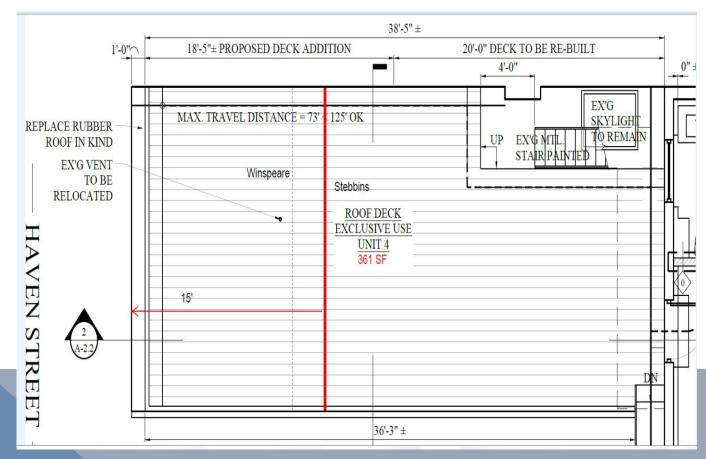
- In conjunction, a request is also being made to build a deck on the rear roof of the building.
- The owner of Unit 2F has been approved by the Trustees and Owners, to purchase 224 sq. ft. of the roof rights for exclusive use, for the purpose of building a deck.
- Approval of the fire escape would not only allow a safe exit from Unit 2F to the rare roof, but would provide access to the proposed deck.

Plans Elevations



Roof Deck Dimensions

- The deck will be build in front of Unit 4's deck.
- The owners of Unit 4 have been approved by Landmarks to proceed with building their deck.



Pella Door Dimensions

- To provide easy access to the deck, a request is being made to convert Unit 2F's rear window into a door.
- Creating a door would be more esthetic to the proposed entrance way.

Customer: C.C. Masonry & Restoration Project Name: 45 W. Newton St Order Number: 185 Quote Number: 12528715

Line#	Location:		Attributes			
10	Rear Door		Pella® Reserve, Traditional, Double Inswing Door Active / Passive, 41.75 X 94, Black	Item Price	Qty	Ext'd Price
View	41.75** ed From Exterior	PK# 2056	1: Traditional, Non-Standard SizeNon-Standard Size Active / Passive Double Inswing Door Frame Size: 41 3/4 X 94 General Information: Standard, Clad, Pine, 5 7/8", 4 9/16", Standard Sill, Black Finish Sill, Oak Threshold Exterior Color / Finish: Primed Interior Sash / Panel: Ogee, Ogee, Standard Glass: Insulated Dual Tempered Low-E Advanced Low-E Insulating Glass Argon Non High Altitude Hardware Options: Virago, Matte Black, Order Handle Set, Multipoint Lock, No Integrated Sensor Screen: No Screen Performance Information: U-Factor 0.29, SHGC 0.19, VLT 0.33, CPD PEL-N-218-04199-00001, Performance Rating 55, Calculated Negative DP Rating 70, Year Rated 08 Grille: ILT, No Custom Grille, 7/8", Traditional (1W6H / 1W6H), Ogee, Ogee Wrapping Information: 8" Installation Clips, Branch Supplied, No Exterior Trim, 4 9/16", 5 7/8", Factory Applied, Length = 272".			

Rough Opening: 42 - 1/2" X 94 - 1/2"

Pella Proposal

Dimensions of Selected Door