

## City of Boston 2022 Precinct Adjustments

As Adopted by the Board of Election Commissioners On October 20, 2021



## Table of Contents

- 3 Guidelines Used to Create Adopted Precincts
- 4 Total Voter Count (as of July, 2021)
- 5 Map Area Overview
- 7 Precinct Counts of Effected Wards (Current & Adopted)
- 8 Ward 2 Maps and Total Precinct Count
- 11 Ward 3 Maps and Total Precinct Count
- 14 Ward 4 Maps and Total Precinct Count
- 17 Ward 5 Maps and Total Precinct Count
- 20 Ward 6 Maps and Total Precinct Count
- 23 Ward 8 Maps and Total Precinct Count
- 26 Ward 9 Maps and Total Precinct Count
- 29 Ward 15 Maps and Total Precinct Count
- 32 Ward 16 Maps and Total Precinct Count
- 35 Ward 19 Maps and Total Precinct Count

## **Guidelines Used to Create Adopted Precincts**

- Use of Block Groups within each Ward to create precincts.
- Keep precincts at 2000 Voters with a margin of +/- 10%.
- Use of linear features such as roadways, railroads, waterways and/or other easily identifiable features as allowed, to use as precinct boundary lines.
- Use of projected residential growth was taken into consideration.

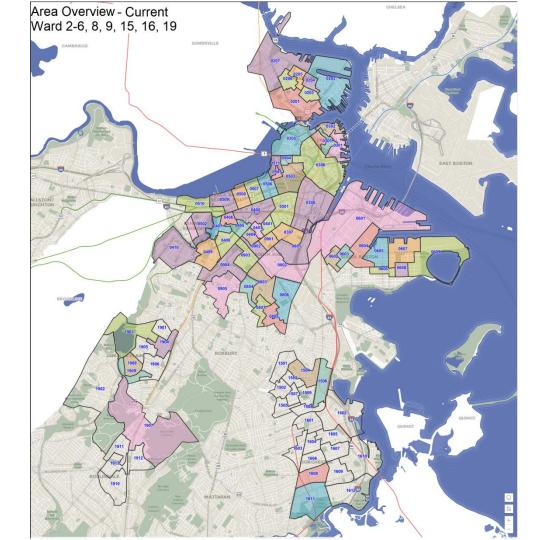
							То	tal Vo	oters (		e & In		e) as	of Jul	ly 23,	2021								
	1	2	3	4	5	6	7	8	9	10	11	12	13	14	15	16	17	18	19	20	21	22	23	TOTAL
WARD 1	1661	1228	3325	1414	1589	1415	1506	2032	1283	969	1538	1514	2225	1053	1									22753
WARD 2	2353	3357	1649	1758	1741	2142	2095																	15095
WARD 3	3276	1729	1910	2271	4034	5151	4051	7241																29663
WARD 4	1966	3247	1398	1941	1561	1479	1505	1564	1029	460														16150
WARD 5	4684	1654	1807	2317	687	1855	2316	2108	2948	1859	1181	Pre	cinct 2	<b>A-</b> >	1182									24598
WARD 6	7648	1661	2334	2128	2165	1732	1939	1737	1706															23050
WARD 7	1535	1983	2134	1908	1717	1658	1436	1578	1241	1464														16654
WARD 8	1638	3170	1523	774	1482	570	1136																	10293
WARD 9	2037	2454	3311	2329	2228																			12359
WARD 10	1039	1088	1094	1997	1329	1446	2005	2164	2245															14407
WARD 11	1043	1707	1364	2244	1858	1301	1760	2279	1073	1457														16086
WARD 12	1812	2315	996	1308	765	1013	2724	936	1098															12967
WARD 13	1602	657	1620	1151	1140	1458	1612	1433	1477	1870														14020
WARD 14	2875	2744	1368	1654	1241	1208	1270	1309	1459	1518	1394	751	1138	1308										21237
WARD 15	1693	1151	820	2191	1420	874	1205	1120	1169															11643
WARD 16	1265	1026	1637	1423	1613	2128	1331	1518	1562	1527	1527	1212												17769
WARD 17	1306	916	1975	2114	1028	1430	840	1324	1013	1801	766	981	1412	1386										18292
WARD 18	2401	1607	1799	1912	1873	2111	1650	2909	1602	2341	1546	1710	1047	1191	1659	1691	1757	2166	2896	2219	2196	1805	1543	43631
WARD 19	1492	1590	1208	1692	1450	1898	2018	922	895	1834	1802	1237	1210											19248
WARD 20	1625	1786	1889	1313	1761	1718	1083	1272	1432	2091	884	1112	1030	983	1943	2043	2090	1078	1085	1912				30130
WARD 21	2075	788	1486	1217	1790	1190	1719	2011	2132	1571	1934	1739	2246	1108	1401	1733								26140
WARD 22	2406	2715	2134	1437	1500	1318	1782	1345	1471	1689	1167	1366	1074											21404

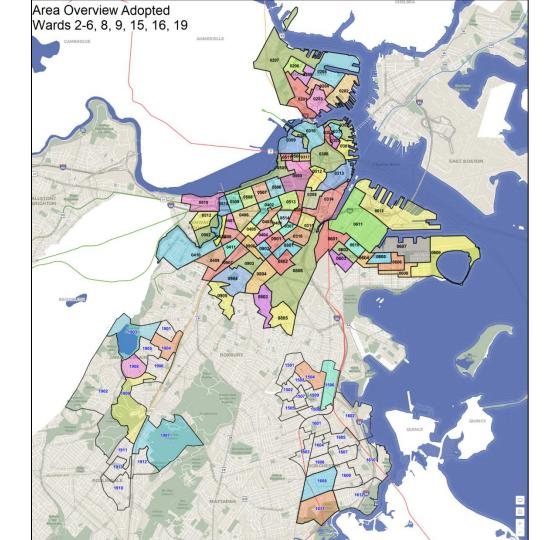
## **CITY OF BOSTON ELECTION DEPARTMENT WARD & PRECINCT BREAKDOWNS**

TOTAL

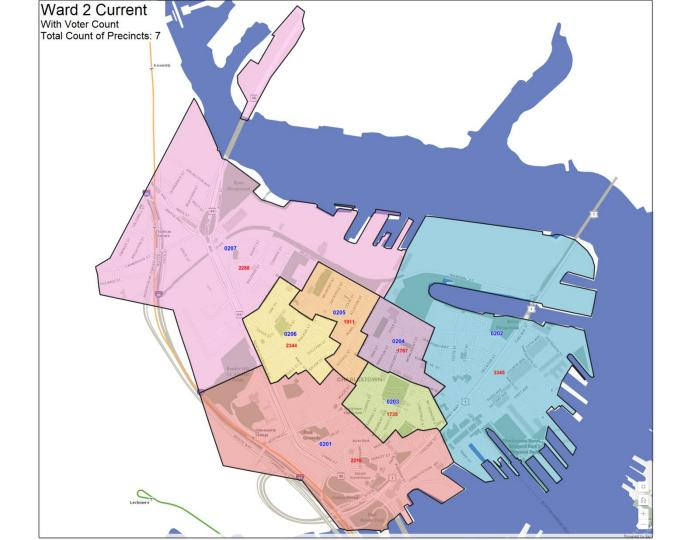
437589

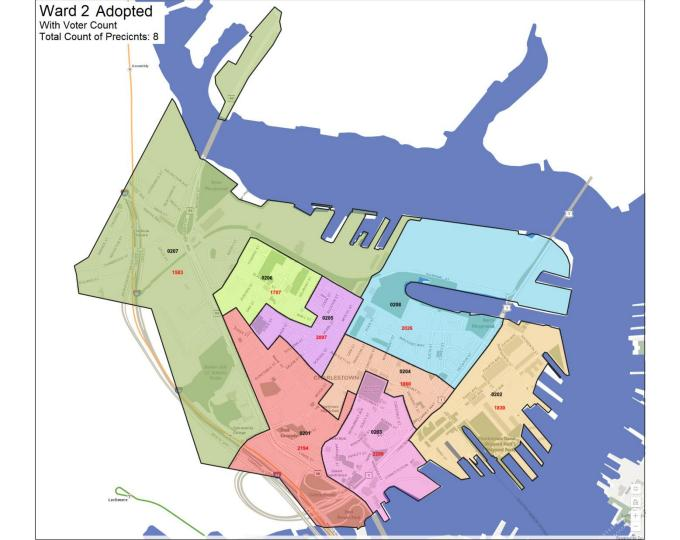
4





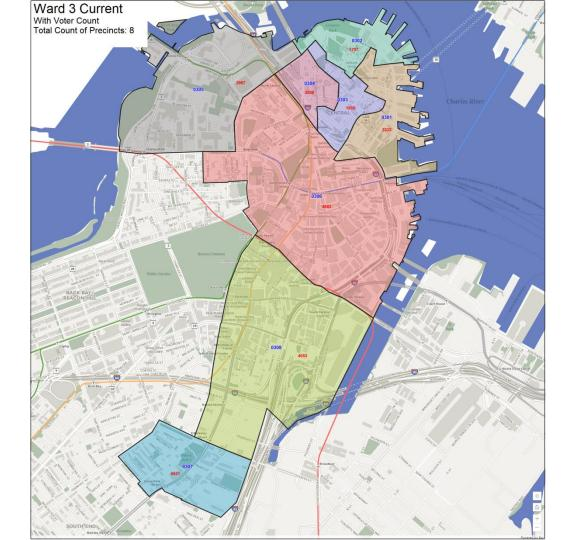
Ward	Current Precinct Count	Adopted Precinct Count
2	7	8
3	8	17
4	10	12
5	12	15
6	9	12
8	7	6
9	5	7
15	9	9
16	12	12
19	13	13

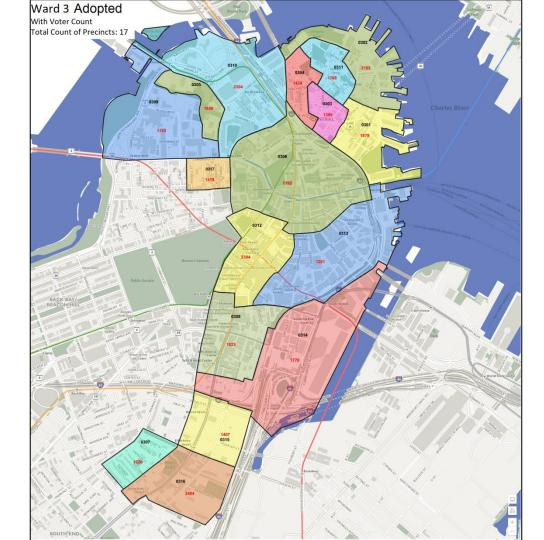




Ward	Current Precinct Count	Adopted Precinct Count
2	7	8

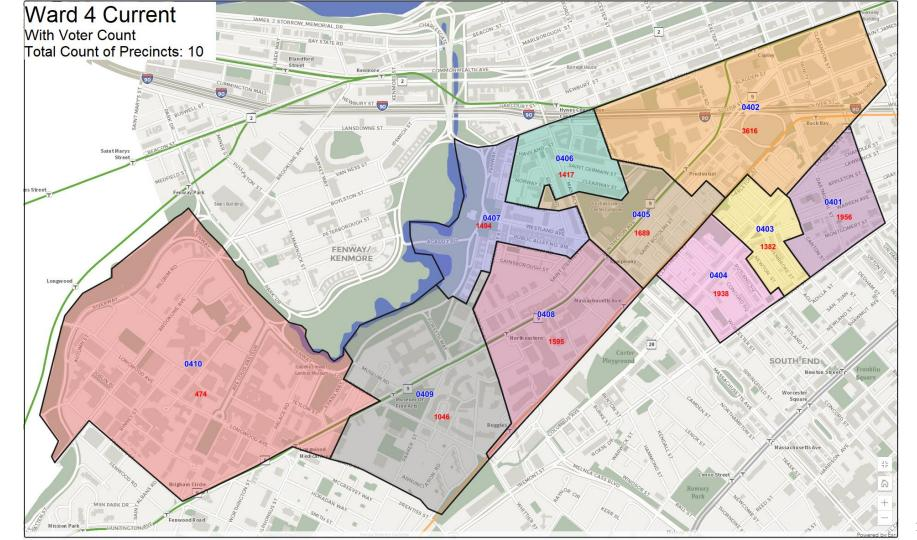
Ward	Precinct	Current Voter Count	Adopted Voter Count
2	1	2216	2194
2	2	3345	1830
2	3	1735	2209
2	4	1767	1960
2	5	1911	2097
2	6	2344	1707
2	7	2288	1583
2	8	N/A	2026

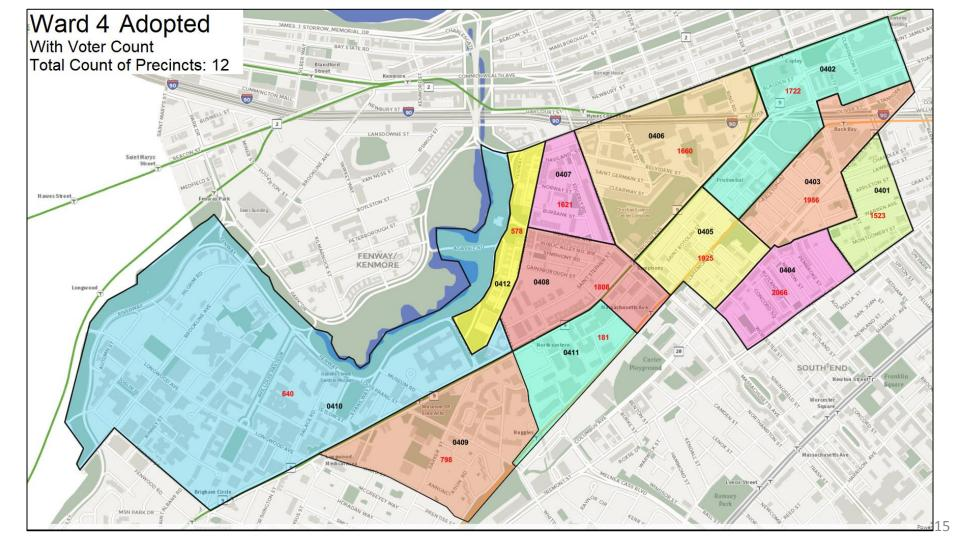




Ward	Current Precinct Count	Adopted Precinct Count
3	8	17

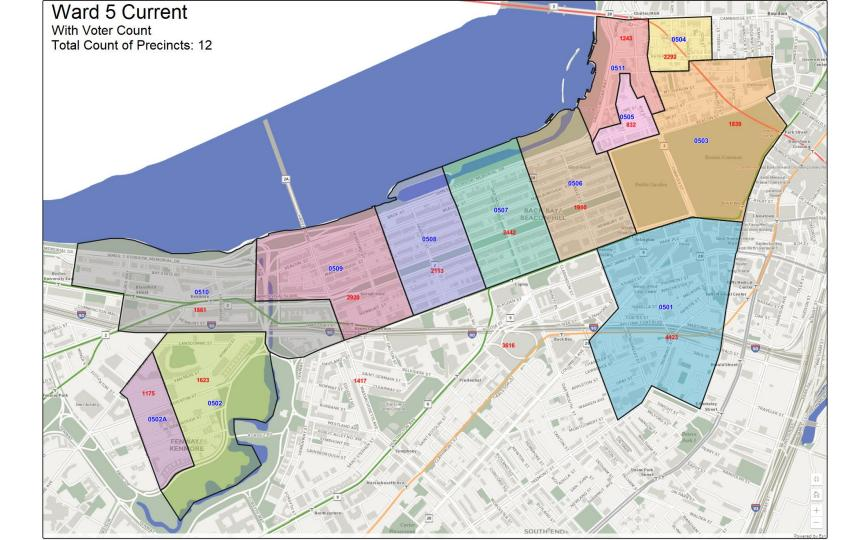
Ward	Precinct	Current Voter Count	Adopted Voter Count
3	1	3332	1879
3	2	1707	2163
3	3	1885	1369
3	4	2558	1424
3	5	3967	1656
3	6	4883	1192
3	7	6631	1620
3	8	4053	1823
3	9	N/A	1743
3	10	N/A	2304
3	11	N/A	1766
3	12	N/A	2304
3	13	N/A	1201
3	14	N/A	1770
3	15	N/A	1407
3	16	N/A	2404
3	17	N/A	1419

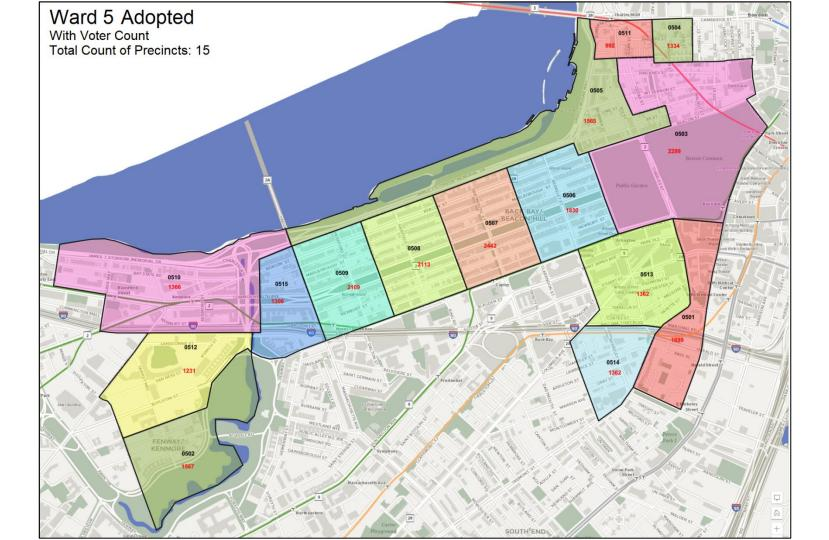




War	d	Current Precinct Count	Adopted Precinct Count
	4	10	12

Ward	Precinct	Current Voter Count	Adopted Voter Count
4	1	1956	1523
4	2	3616	1722
4	3	1382	1986
4	4	1938	2066
4	5	1689	1925
4	6	1417	1660
4	7	1494	1621
4	8	1595	1808
4	9	1046	798
4	10	474	640
4	11	N/A	181
4	12	N/A	578

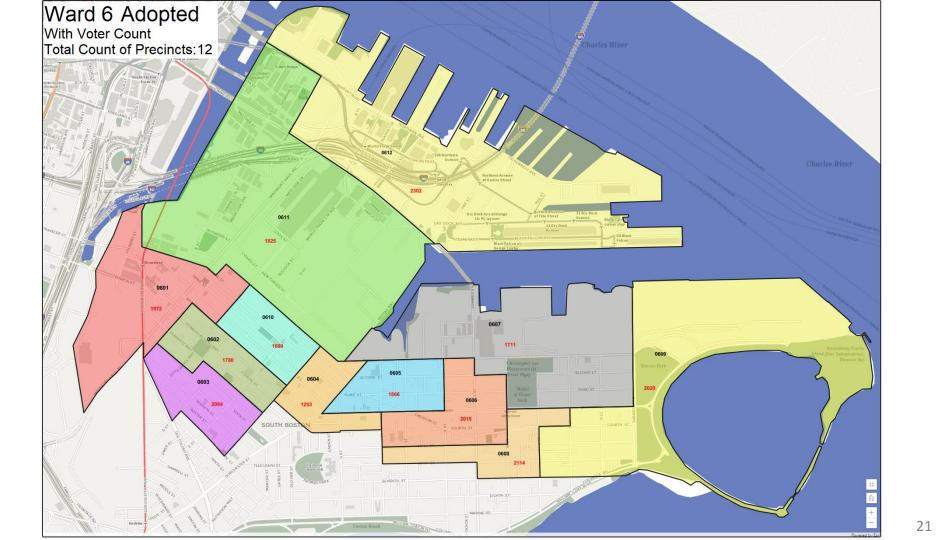




Ward	Current Precinct Count	Adopted Precinct Count
5	12	15

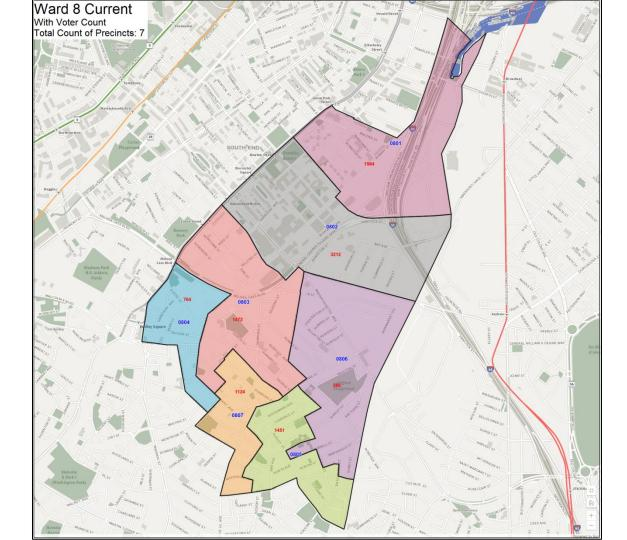
Ward	Precinct	Current Voter Count	Adopted Voter Count
5	1	4423	1699
5	2	1623	1567
5	2A	1175	N/A
5	3	1839	2299
5	4	2292	1334
5	5	832	1565
5	6	1980	1830
5	7	2442	2442
5	8	2113	2113
5	9	2920	2109
5	10	1861	1336
5	11	1243	992
5	12	N/A	1231
5	13	N/A	1362
5	14	N/A	1362
5	15	N/A	1306

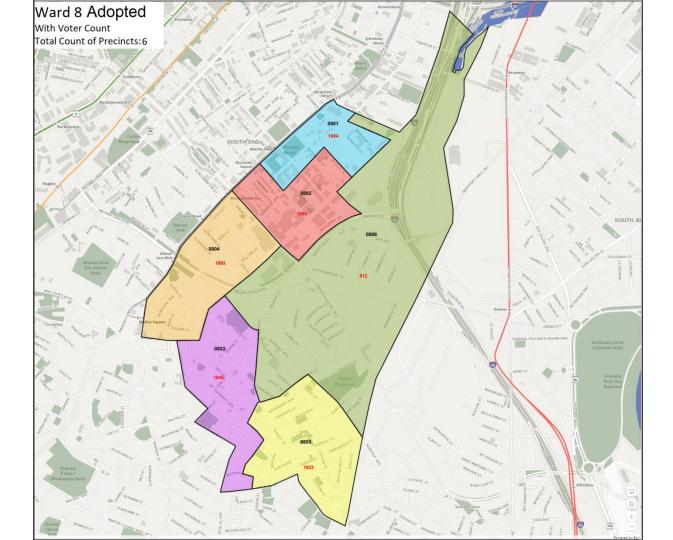




Ward	Current Precinct Count	Adopted Precinct Count
6	9	12

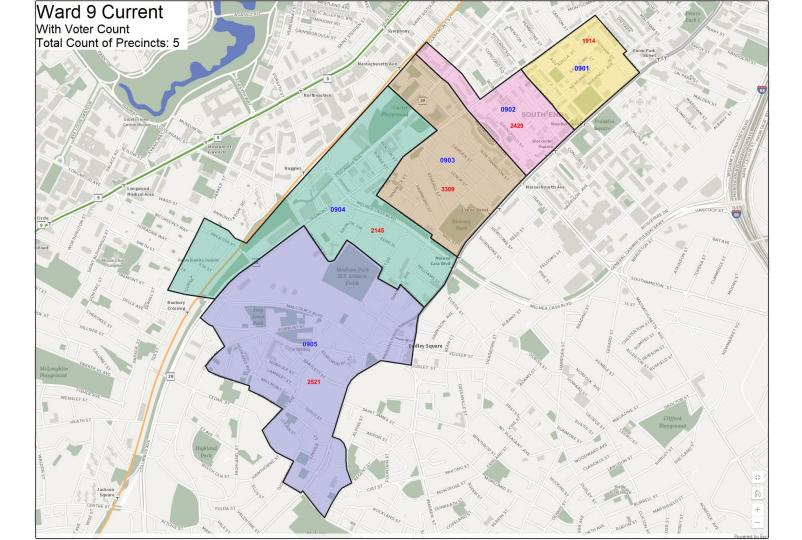
Ward	Precinct	Current Voter Count	Adopted Voter Count
6	1	7440	1972
6	2	1666	1780
6	3	2293	2064
6	4	2076	1253
6	5	2136	1866
6	6	1714	2015
6	7	1889	1711
6	8	1694	2114
6	9	1683	2020
6	10	N/A	1669
6	11	N/A	1825
6	12	N/A	2302

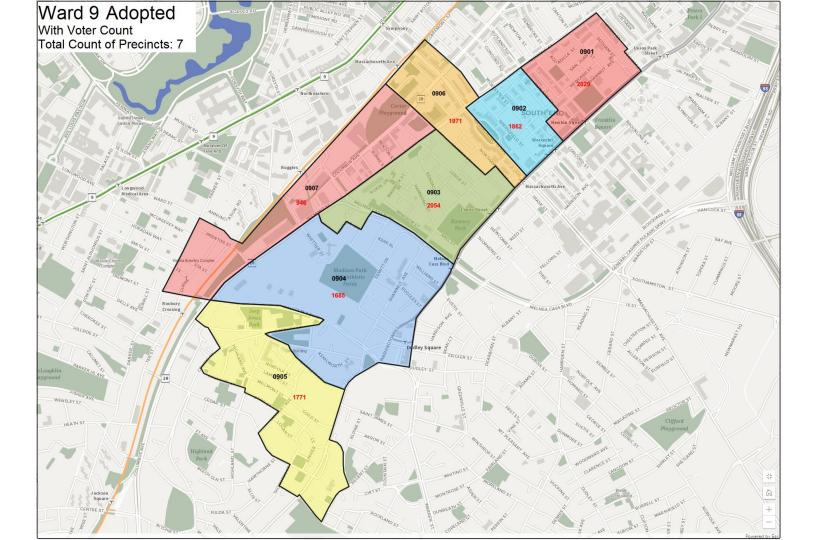




Ward	Current Precinct Count	Adopted Precinct Count
8	7	6

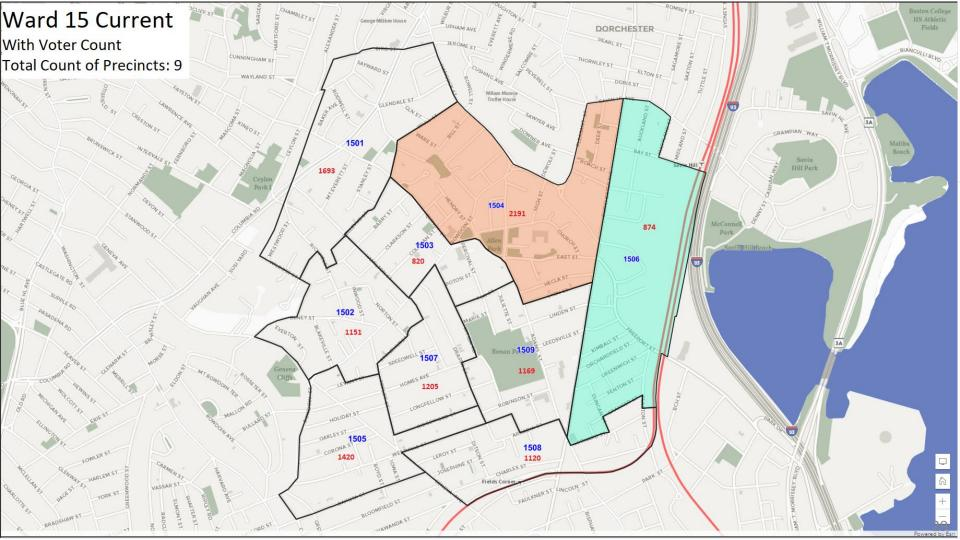
Ward	Precinct	Current Voter Count	Adopted Voter Count
8	1	1564	1694
8	2	3212	1884
8	3	1472	1845
8	4	764	1693
8	5	1451	1823
8	6	566	912
8	7	1124	N/A

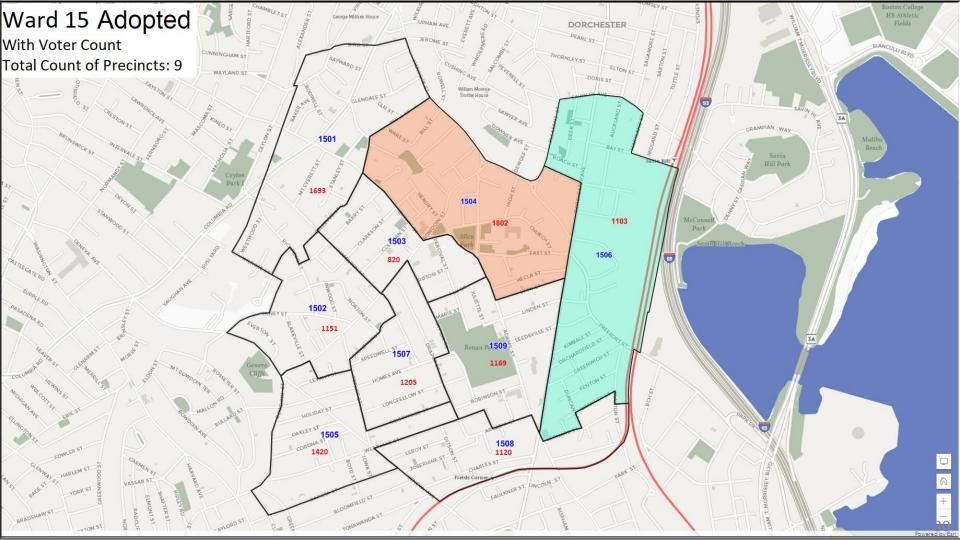




Ward	Current Precinct Count	Adopted Precinct Count
9	5	7

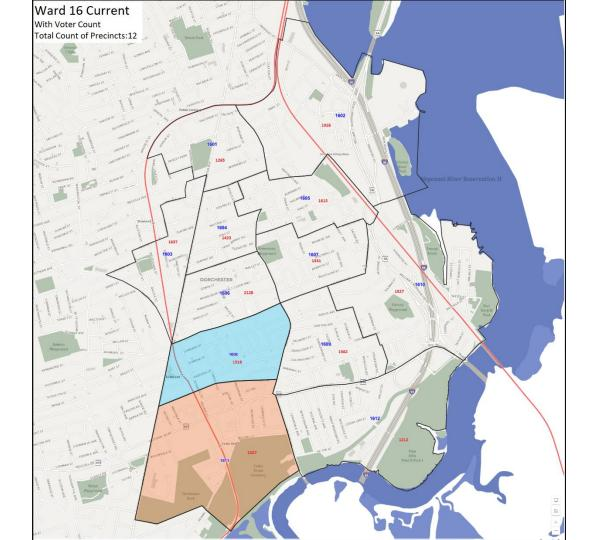
Ward	Precinct	Current Voter Count	Adopted Voter Count
9	1	1914	2029
9	2	2429	1862
9	3	3309	2054
9	4	2145	1685
9	5	2521	1771
9	6	N/A	1971
9	7	N/A	946

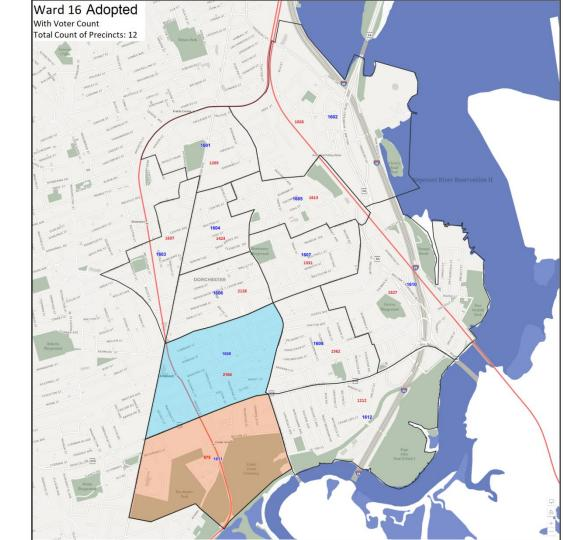




Ward	Current Precinct Count	Adopted Precinct Count
15	9	9

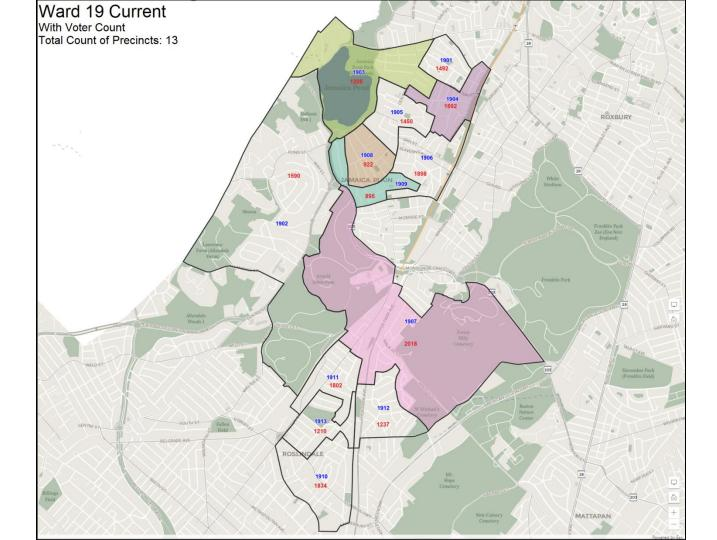
Ward	Precinct	Current Voter Count	Adopted Voter Count
15	1	1693	1693
15	2	1151	1151
15	3	820	820
15	4	2191	1802
15	5	1420	1420
15	6	874	1103
15	7	1205	1205
15	8	1120	1120
15	9	1169	1169

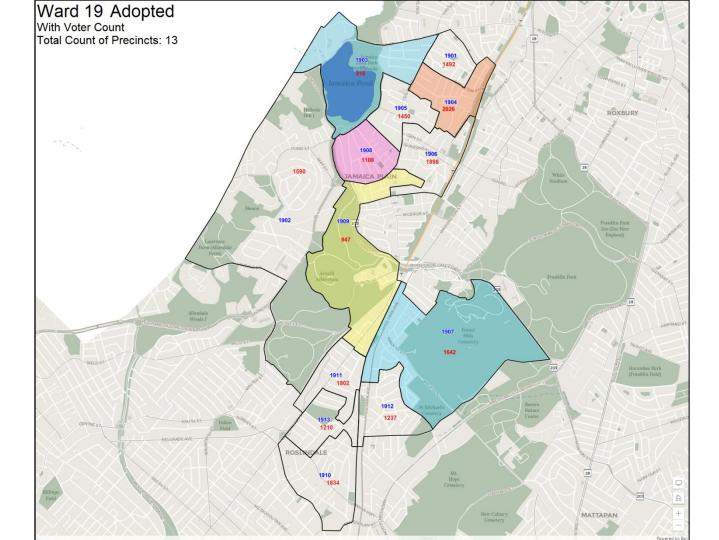




Ward	Current Precinct Count	Adopted Precinct Count
16	12	12

Ward	Precinct	Current Voter Count	Adopted Voter Count
16	1	1265	1265
16	2	1026	1026
16	3	1637	1637
16	4	1423	1423
16	5	1613	1613
16	6	2128	2128
16	7	1331	1331
16	8	1518	2164
16	9	1562	1562
16	10	1527	1527
16	11	1527	875
16	12	1212	1212





Ward	Current Precinct Count	Adopted Precinct Count
19	13	13

Ward	Precinct	Current Voter Count	Adopted Voter Count
19	1	1492	1492
19	2	1590	1590
19	3	1208	818
19	4	1692	2026
19	5	1450	1450
19	6	1898	1898
19	7	2018	1642
19	8	922	1108
19	9	895	947
19	10	1834	1834
19	11	1802	1802
19	12	1237	1237
19	13	1210	1210