Mary Ellen Welch Greenway Online Survey Responses

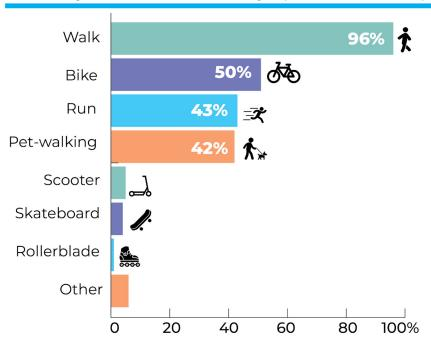
July - August 2022

79 Responses

How frequently do you use the Mary Ellen Welch Greenway?



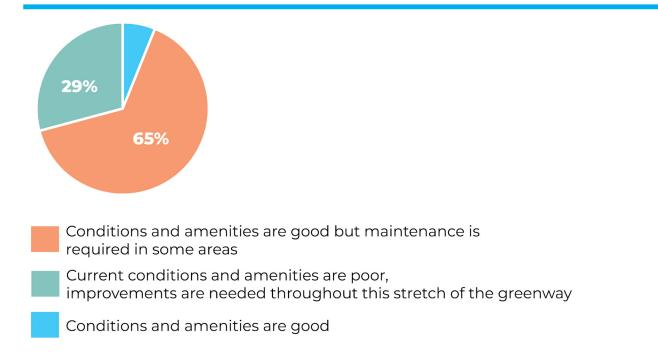
How do you use the Greenway? (Check all that apply)



For what purpose do you typically use the greenway?



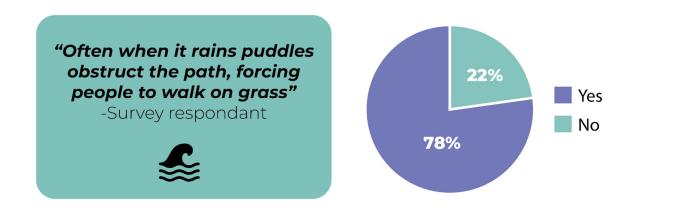
In terms of general site conditions and amenities (benches, seating areas, lighting, signage) how would you rate the greenway section between Porter Street and Marginal Street?



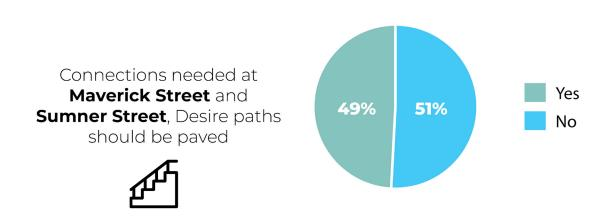
Mary Ellen Welch Greenway Online Survey Responses

July - August 2022

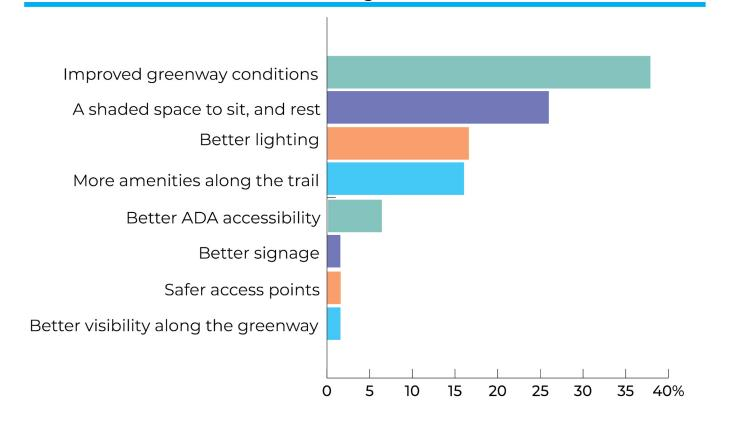
Do flooding conditions influence your use of this stretch of the greenway?



Are the existing connections from the greenway to the adjacent roadways and surrounding neighborhoods sufficient?



Which of the following would improve your experience of using the section between Porter Street and Marginal Street?



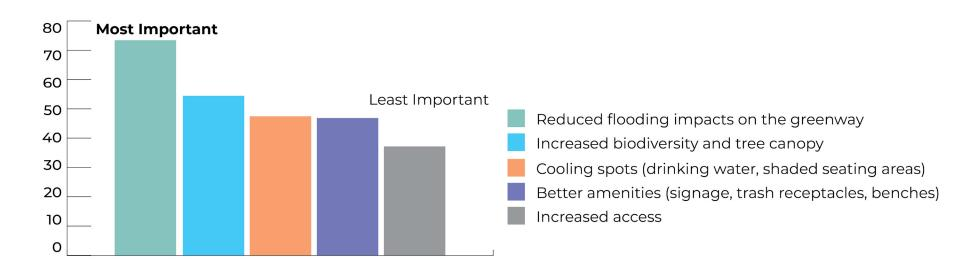
Comments on travelling between Porter Street and Marginal Street.



Mary Ellen Welch Greenway Online Survey Responses

July - August 2022

Rank the following in terms of importances to your experience of the greenway (not important, somewhat important, important, very important)? Please rank your answer.



Is there anything else you would like to share about the greenway between Porter Street and Marginal Street?



Rank the following in terms of importances to your experience of the greenway (not important, somewhat important, important, very important)? Please rank your answer.

1. Reduced flooding impacts on the greenway

5. Increased Access

2. Better amenities (signage, trash receptacles, benches)

3. Increased biodiversity and tree canopy

4. Cooling spots (drinking water, shaded seating areas)