

ZOOM TIPS

Here is how you can participate during the question and answer part of the presentation.

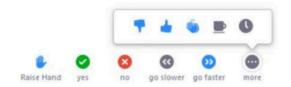
DURING THE PRESENTATION:

DURING THE Q&A:



VIA WEB:

Turn video on / off.



To use these non-verbal options click on participants (bottom of screen); these options will pop up in side bar.



JOINING VIA PHONE?

Use *9 to raise hand to ask for audio / video permission to ask questions or provide comments.



VIA WEB:

Chat to ask questions / comments or provide responses to poll questions



Raise hand to ask for audio / video permission to ask questions or provide comments.



AGENDA

- PROJECT TEAM AND PROJECT GOALS
- WHAT WE HEARD AT MEETING #1 and #2
- CONCEPT PROPOSAL
- LISTENING & DISCUSSION
- CLOSING REMARKS AND NEXT STEPS



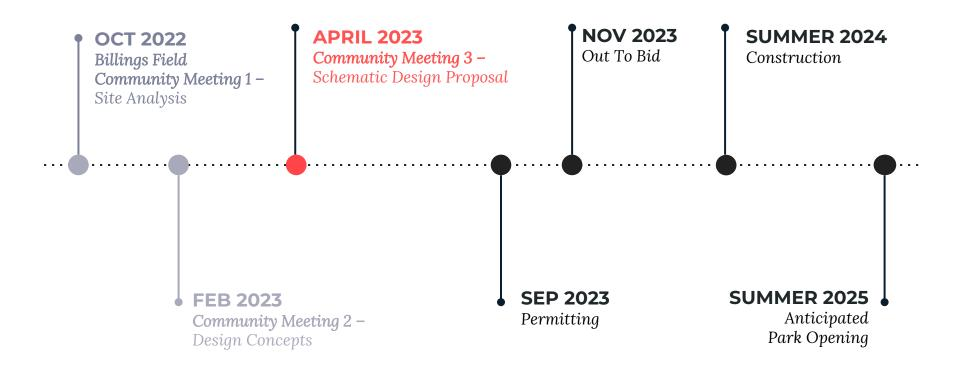
PROJECT TEAM

B CHATFIELD, Boston Parks and Recreation Department Project Manager, City of Boston abigail.chatfield@boston.gov_or 617-504-7709

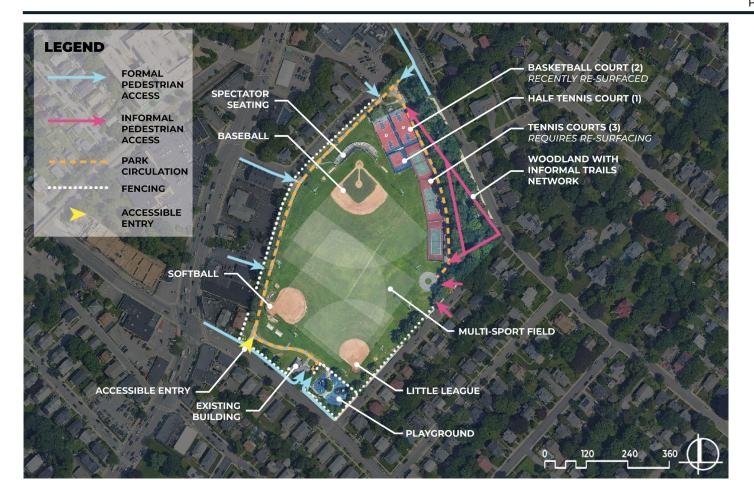
MATTHEW SOULE, Weston & Sampson Design Studio Senior Project Manger

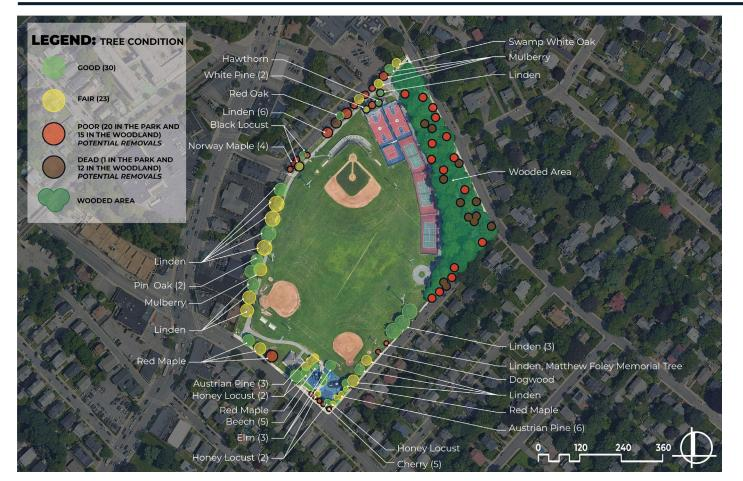
MELISSA GREEN, Weston & Sampson Design Studio Landscape Designer

YUANBIN WANG, Weston & Sampson Design Studio Landscape Designer








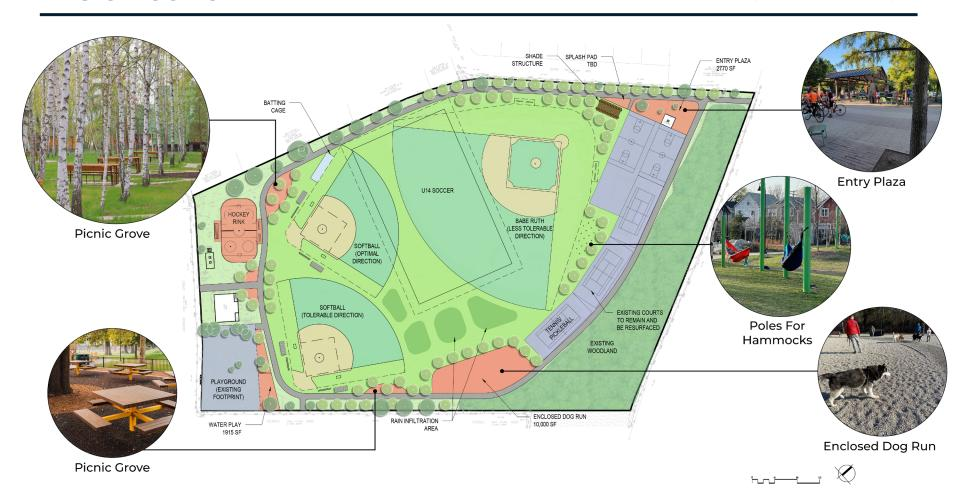


Note:

All removals pending approval of Boston City Arborist







DESIGN CONSIDERATIONS BASED ON PUBLIC FEEDBACK

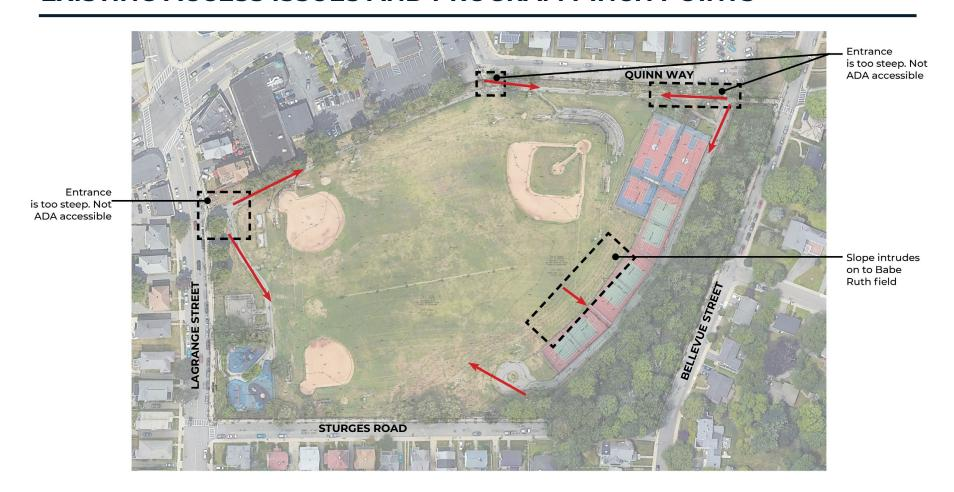
- Improve drainage of fields
- Improve accessibility throughout the park
- Repair Bellevue stairs and add a bike ramp
- Provide gathering space
- Update playground, not complete replacement
- Lighting Improvements
- General ball field improvements: improve orientation where possible, update furnishings and fencing, keep one softball field at 300' for adult use
- Babe Ruth field remains in current location
- Replace Little League field with softball field
- New street hockey rink
- New splash pad
- Provide water element adjacent to existing playground
- Provide bathroom access and maintain open feel of park



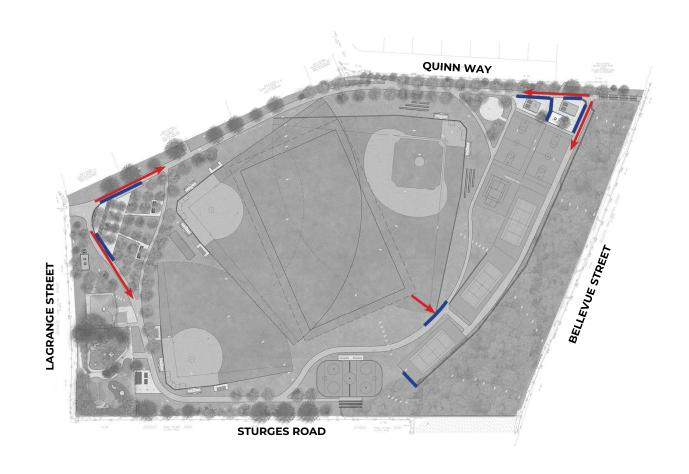
DESIGN CONCEPT



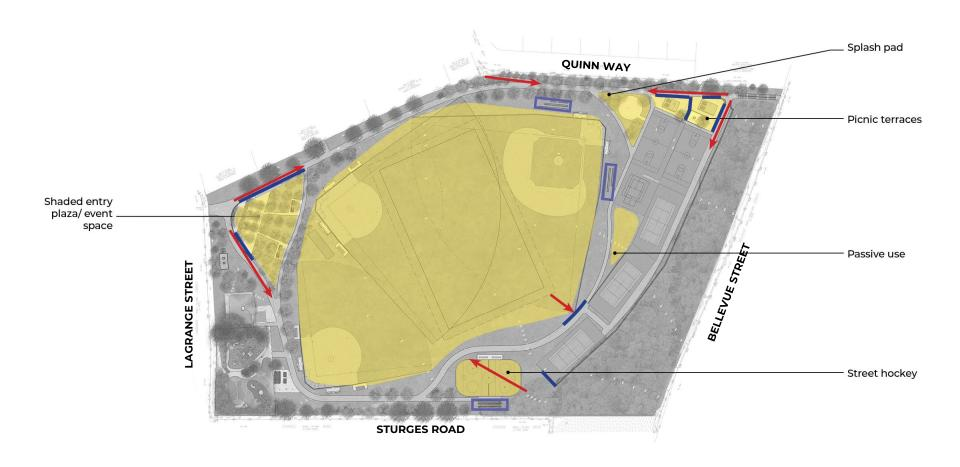
EXISTING ACCESS ISSUES AND PROGRAM PINCH POINTS



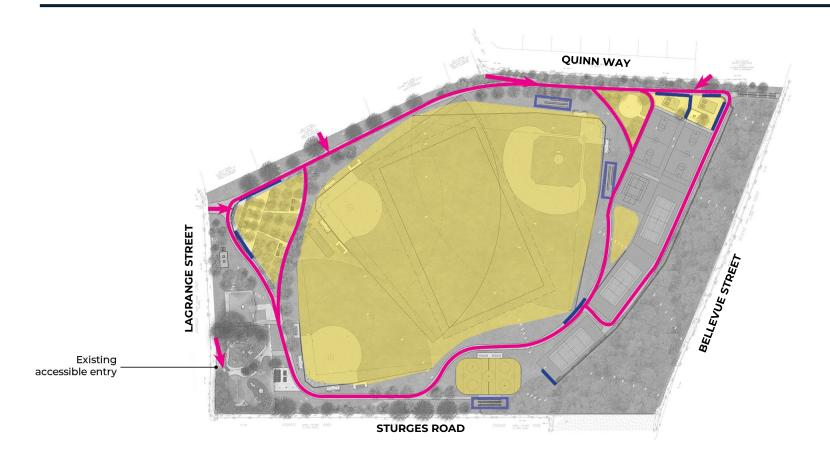
LOW WALLS TO SUPPORT ACCESS ROUTES AND FIELD SPACE



LEVEL SPACES + SEATING SLOPES



NEW ACCESSIBLE WALKING PATHS



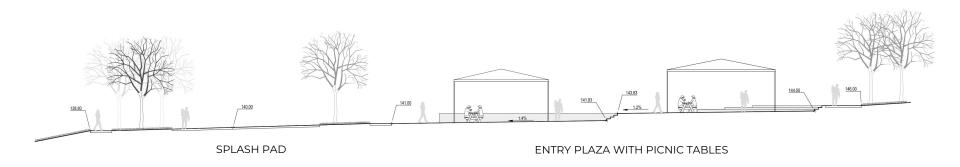
PROGRAM

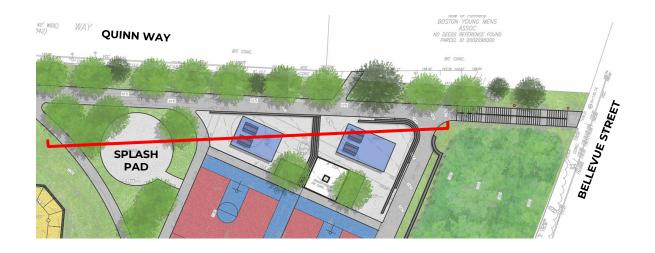


PLAZA AT LAGRANGE ENTRANCE

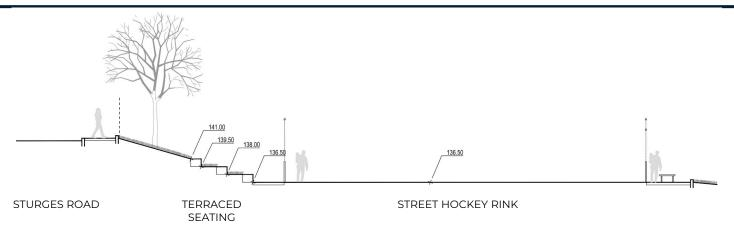


PLAZA AT BELLEVUE ENTRANCE






STREET HOCKEY RINK





PLAZA PRECEDENTS





SHADE STRUCTURE PRECEDENTS









WATER ELEMENT PRECEDENTS

Splash Pad





Misters





Let us know what matters to you.

Help us build great parks.

