### **Table of Contents**

### Page:

- 2. Reference image of existing entry
- 3. Architectural drawing of proposed wood ceiling panel
- 4. Reference photos of proposed new doorbell
- 5. Specifications of proposed new doorbell
- 6. Reference photo and specifications of proposed new flush mount light
- 7. Methods for proposed stone surround paint removal

Continuing wood paneling from wood frame onto celling

New security camera

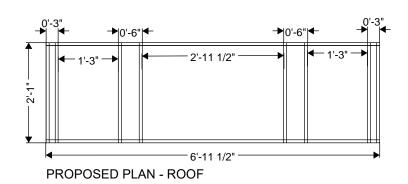
Removal of old door bell buzzer

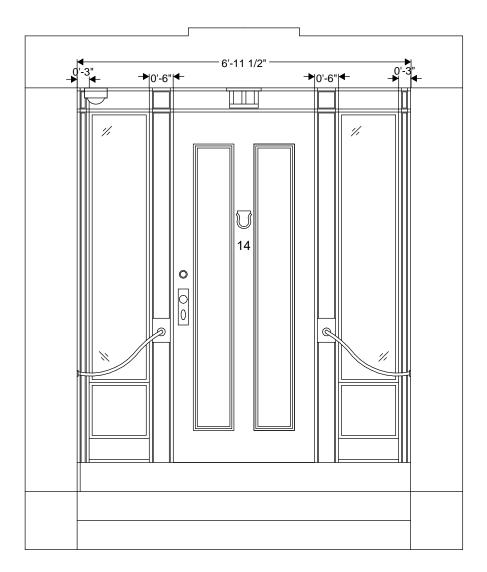


Removal of faux paint, stripped down to original stone

> Replacing of flushmount with one that is 4"wider.

> > 14 Walnut Street, Boston, MA 02108





**ELEVATION** 



Design & Construction

519 ALBANY STREET SUITE 200 BOSTON, MA 02118

TEL 617.556.2900 FAX 617.556.2901

PROJECT NAME: 14 WALNUT STREET

ISSUE DATE: 09/11/23

SK1.01

## WEBSITE: https://ring.com/products/video-doorbell-pro-2

ring

Products

Protect Plans

Neighbors

Services

**Business Solutions** 













ring





Protect Plans

Neighbors

Services

**Business Solutions** 


















# WEBSITE: https://ring.com/products/video-doorbell-pro-2


# Tech Specs

Size and Color	^	
Dimensions	4.49 in. x 1.9 in. x .87 in. (114mm x 49mm x 22mm)	
Available Colors	Satin Nickel	
Features	Sault Menel	-
Video	1536p HD+ Live Video, HDR, Live View, Color Night Vision	
Motion Detection	3D Motion Detection with Bird's Eye View	
Field of View	150° horizontal, 150° vertical	
Audio	Two-Way Talk with Audio+	
Power and Connectivity		^
Power	Hardwired Standard doorbell system, Ring plug-in adapter (not included), or Ring hardwired transformer (not included) with 16-24 VAC/24VDC, 10-40VA max, 50/60Hz. No halogen or garden-lighting transformers.	
Internet Requirements	Requires a minimum upload speed of 1Mbps, but 2 Mbps is recommended for optimal performance	
Connectivity	802.11 a/b/g/n/ac @2.4GHz and 5.0GHz	
Installation		^
Estimated Installation Time	~15 min	
Operating Conditions	-5°F to 120°F (-20°C to 50°C)	
Setup Requirement	Standard doorbell system, Ring plug-in adapter (not included), or Ring hardwired transformer (not included) with 16-24 VAC/24VDC, 30-40VA max, 50/60Hz.	
General		^
Box Includes	Video Doorbell Pro 2 Satin Nickel Faceplate Pro Power Kit Installation Tools and Screws Corner Kit User Manual Security Sticker	
Warranty	One-year limited warranty	



OUR SHOWROOMS · OUR LANTERNS · LIGHTING REPAIR & RESTORATION · CO.

Home / All Exterior Lighting / Flush Mounts / Exterior Flush Mount Lighting / 1107 Flush Mount Light



### 1107 Flush Mount Light

Please call us at (978) 443-9412 for more information on this item or to place an order.

Request More Info

SKU: 504G-NE4-MED-CSG Category: Exterior Flush Mount Lighting

Description

Additional information

Reviews (0)

## Description

#### Specifications:

Dimensions:10.5"W x 10.5"D x 5"H

· Bulb type: One 60 Watt Medium Base Bulb

Suitable location: Damp

Backplate: 10.5"W x 10.5"D

Socket: MED

· Finishes & Glass available: click on the Additional Information tab

Please call us at (978) 443-9412 for more information on this item or to place an order.

Description

Additional information

Reviews (0)

### Additional information

Finish

Antique Brass, Dark Antique Brass, Dark Brass, Raw Brass, Verdi Gris

Glass

Clear, Clear Seedy, Seedy Marine, Frosted, Corduroy, Caramel, White

Existing stone surround at entry doors - proposed paint removal:

- Sanding with vacuums and power wash
- Area will be sectioned off with plastic