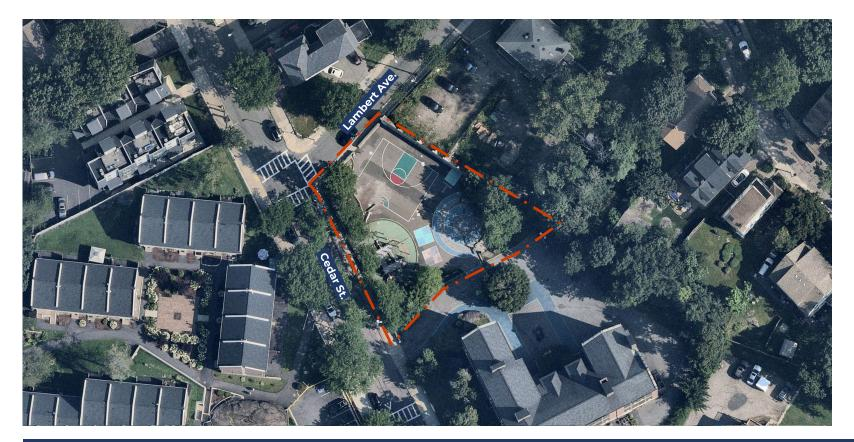
### **EXISTING CONDITIONS: AERIAL**



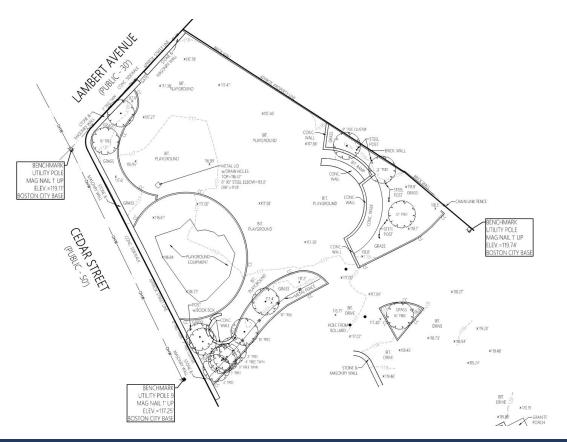






### **EXISTING CONDITIONS: SURVEY**













#### **SCHEMATIC DESIGN**

EMERGENCY PATCH PUDDINGSTONE WALL INTERIOR

PAINTED PICK-UP LINES

SMALL PLAY EQUIPMENT

POTENTIAL 16'x16' SHADE CANOPY

CONCRETE SEATWALL

PROPOSED TREE, TYPICAL

DECORATIVE COLORED PAVING (KICKBALL, ETC.)

POTENTIAL STEEL SHADE CANOPY

2-TIER CONCRETE AMPHITHEATER SEATING

36" TALL ORNAMENTAL FENCE

FLAGPOLE

ADA RAMP

48" TALL ORNAMENTAL ALUMINUM FENCE

48" TALL ORNAMENTAL ALUMINUM DOUBLE GATE

TRASH RECEPTACLE

EXISTING DECORATIVE FENCE TO REMAIN

FREE LIBRARY, BY OTHERS
3" CALIPER INVASIVE TREE TO BE
REMOVED TO REDUCE CROWDING



NEW ORNAMENTAL ALUMINUM GATE 

2" TWIN INVASIVE TREE TO BE REMOVED 

36" TALL ORNAMENTAL FENCE :

NATIVE PLANTING BEDS

TREES TO REMAIN, TYPICAL 2 BASKETBALL HOOPS (~58'x34' NON-STANDARD)

8' METAL MESH SCREEN MOUNTED ON POSTS

POTENTIAL RAIN GARDEN FOR STORMWATER
MANAGEMENT

SMALL PLAY EQUIPMENT

4" CALIPER TILTING TREE TO BE REMOVED

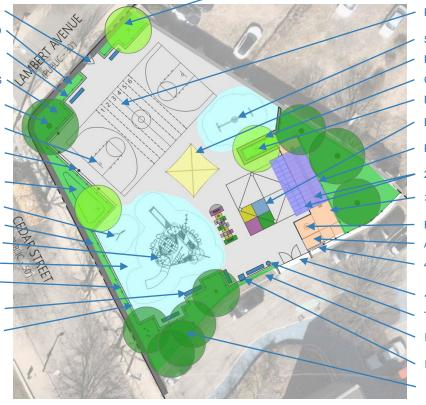
MAIN PLAY EQUIPMENT

POURED IN PLACE RUBBER SURFACING

36" TALL ORNAMENTAL FENCE

PROPOSED BENCHES, TYPICAL

CONCRETE CURBING, TYPICAL









# **MAIN PLAY EQUIPMENT - BILLOWS**





- Compact circuit
- Shade 'clouds' w/airplane details
- Alpine Slide and Rollerslide, Flex Climber,

SwiggleKnots bridge, Mobius Climber, etc.







### **PAINTED SURFACE**







# SHADE CANOPY: will be either/both of the options below



\* Color will depend on palette chosen for the Main Play Equipment









### **SITE AMENITIES**









### SITE FENCING



\* Color will depend on palette chosen for the Main Play Equipment





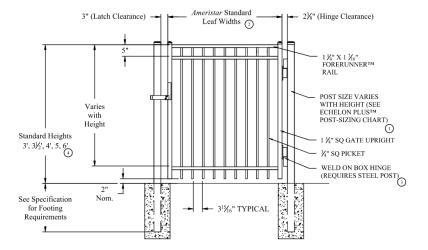
36" Ornamental Fence - to be mesh screen as shown on the left, OR simple aluminum fence as above, depending on budget







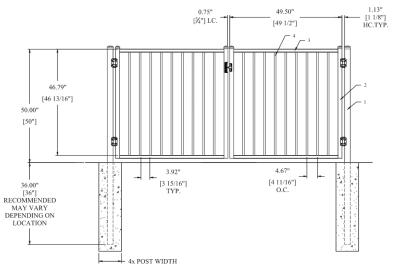
#### SITE GATES & FENCING



New Ornamental Aluminum Gate at Lambert Ave, 3 rail, black color. (Existing opening in puddingstone wall will be reused, the wall will not be disturbed.)



(Photo for aesthetic reference only)



48" Ornamental Aluminum Double Gate, 2 rail, black color. 48" fence to match







### **SITE FURNISHINGS**













### **NATIVE PLANTINGS**











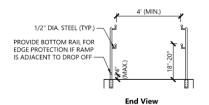


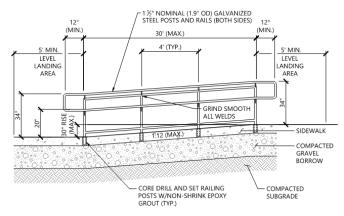




#### **ADA RAMP WITH HANDRAILS**







#### NOTES

- FOR ADDITIONAL INFORMATION SEE 521 CMR 24.00 RAMPS.
- **Schematic ADA Ramp with Handrails**
- 2. REFER TO SIDEWALK DETAIL FOR SIDEWALK CONSTRUCTION







# **SMALL EQUIPMENT: will be two of the options below**





\* Color will depend on palette chosen for the Main Play Equipment











## FURNISHINGS: will be two of the options below



Sleek Bench \*



Kaleidoscope Bench \*



Trash/Recycling Combination

\* Color will depend on palette chosen for the Main Play Equipment



**Frog Trash Receptacle** 









# WALL PATCH: Puddingstone wall poses a danger due to voids in the wall inside the playground



- Cleaning out the cavities as much as possible
- Infill with granite set in concrete within the wall
- Hand tool mortar joints to match existing using darker Type 2 mortar





### **SMALL TREE REMOVALS:**



2" caliper twin Norway Maple (invasive), to be removed due to poor tree health and allow more resources for native Oak

4" caliper Honeylocust, to be removed to due to tilting/unhealthy

tree growth and to prevent further wall damage

Note: Three new native trees will be planted





nearby