

ZOOM TIPS

Here is how you can participate during the question and answer part of the presentation.

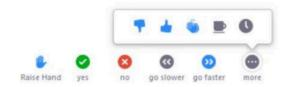
DURING THE PRESENTATION:

DURING THE Q&A:



VIA WEB:

Turn video on / off.



To use these non-verbal options click on participants (bottom of screen); these options will pop up in side bar.



JOINING VIA PHONE?

Use *9 to raise hand to ask for audio / video permission to ask questions or provide comments.



VIA WEB:

Chat to ask questions / comments or provide responses to poll questions



Raise hand to ask for audio / video permission to ask questions or provide comments.



AGENDA

- PROJECT TEAM AND SCHEDULE GOALS
- CONCEPT PROPOSAL
- DESIGN UPDATES
- LISTENING & DISCUSSION
- CLOSING REMARKS AND NEXT STEPS

PROJECT TEAM

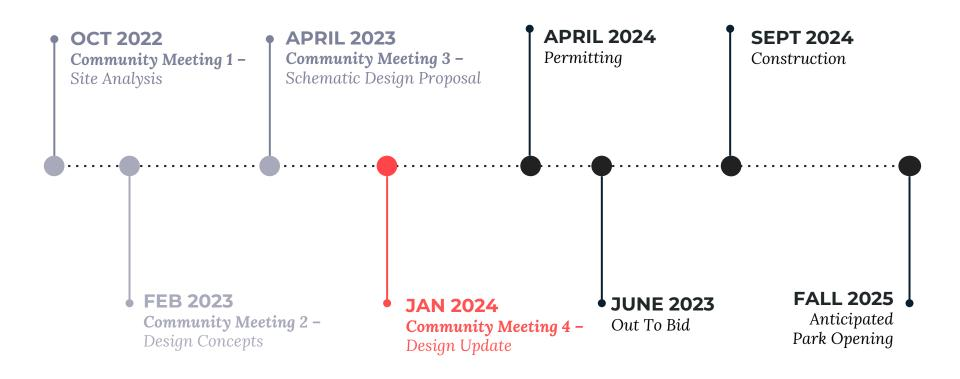
B CHATFIELD, Boston Parks and Recreation Department Project Manager, City of Boston abigail.chatfield@boston.gov or 617-504-7709

MATTHEW SOULE, Weston & Sampson Design Studio Team Leader

JOSH MILLONIG, Weston & Sampson Design Studio Senior Project Manger

YUANBIN WANG, Weston & Sampson Design Studio Landscape Designer

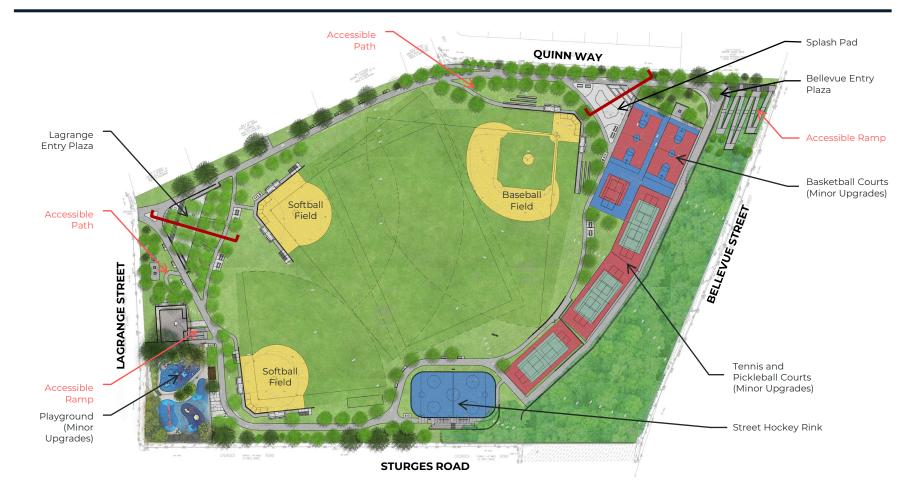
GRACIE SWANSBURG, Weston & Sampson Design Studio Landscape Designer



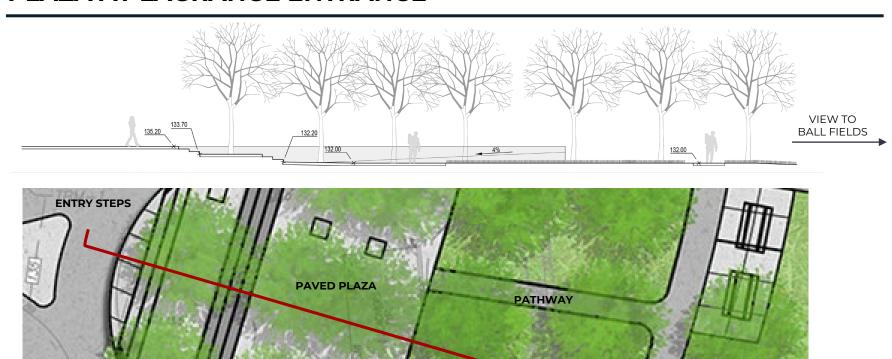




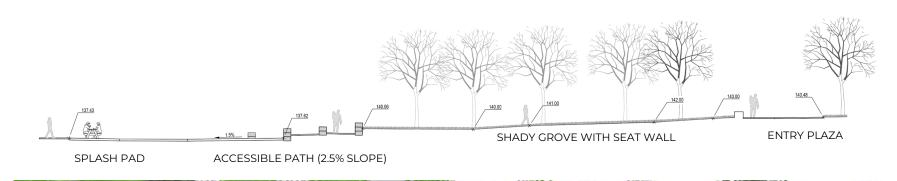
UPDATED CONCEPT PROPOSAL

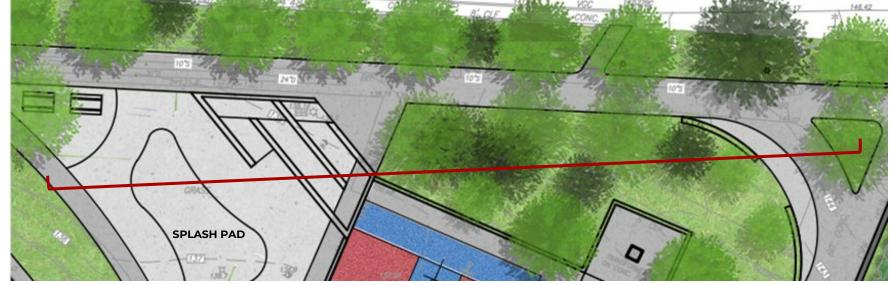


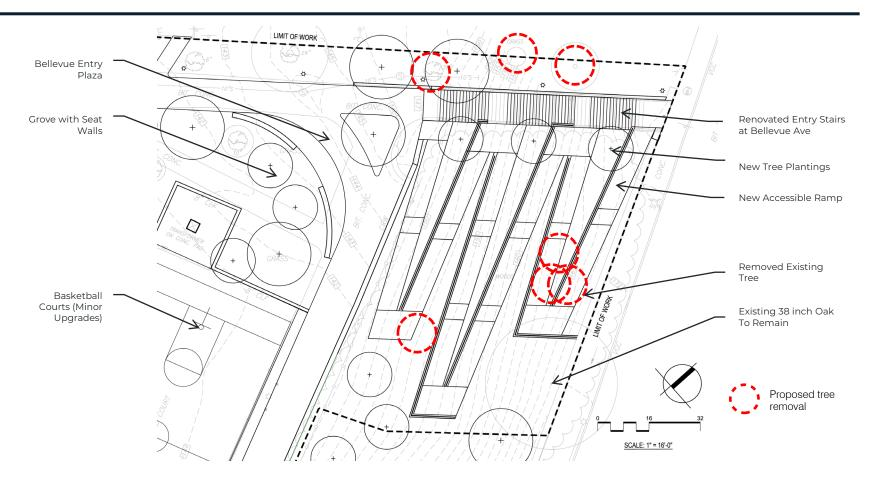
PLAZA AT LAGRANGE ENTRANCE



PLAZA AT BELLEVUE ENTRANCE













EXISTING SITE: TREE CONDITION FROM 2022 REVIEW + POTENTIAL REMOVALS



Number Of...


Existing Trees Outside of Wooded Area: 65

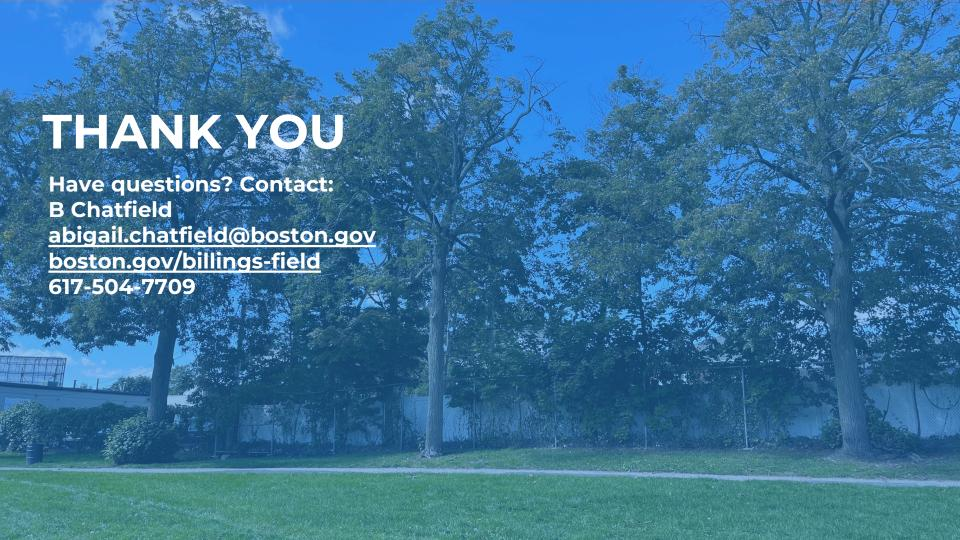
Proposed Removals: 23

Proposed New Trees: 121

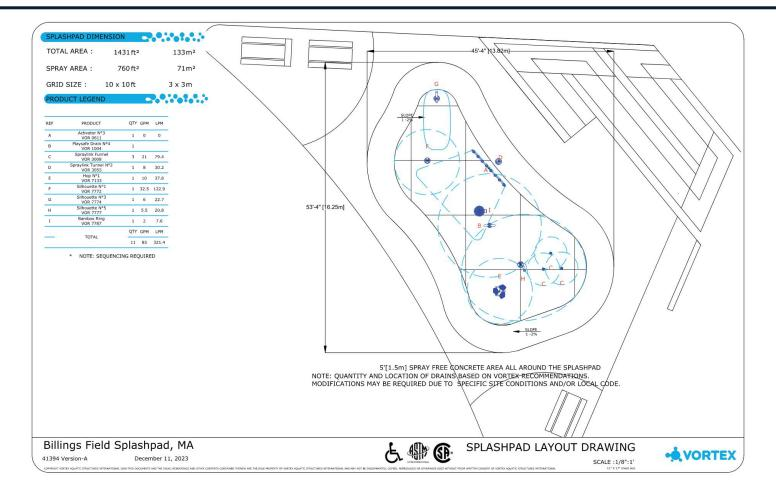
Note:

All removals pending approval of Boston City Arborist





SPLASH PAD PROPOSED LAYOUT



SPLASH PAD PROPOSED PRODUCTS



ACTIVATOR N°3

VOR 0611

Dimensions 39×14×14 in 99×36×36 cm



SILHOUETTE Nº1

VOR 7772

Dimensions 40×13×13 in 102×33×33 cm

Pressure 2-4 PSI 0.1-0.3 BAR

95-151 LPM

SS #1

NEW

SPRAYLINK FUNNEL

VOR 3008

Dimensions 0×5,3×5,3 in 0×13.5×13.5 cm

Pressure 1-2 PSI 0.1-0.2 BAR

6-8 GPM 23-30 LPM Recommended Height 6"-12" / 15-30 cm



SILHOUETTE N°3

VOR 7774

Dimensions 79×26×13 in 201×66×33 cm

4-8 GPM 15-30 LPM

SS #1

Pressure

Pressure

0.3-0.7 BAR

5-10 PSI 0.3-0.7 BAR

NEW

SPRAYLINK TUNNEL N°2

VOR 3055

Dimensions 0×5.3×103 in 0×13.5×262 cm Flow

Pressure 5-7 PSI 0.3-0.5 BAR

6-10 GPM 23-38 LPM



SILHOUETTE N°5

VOR 7777

Dimensions 85×19×23 in

15-26 LPM

SS #1 4-7 GPM

Recommended Lenght / Height 7' (231 cm) / 4' (123 cm)



HOP Nº1

VOR 7133

Dimensions 2.2×71×76 cm

Pressure 2-3 PSI 0.1-0.2 BAR

8-12 GPM 30-45 LPM

* Limited color proposition



BAMBOO RING

VOR 7787

Dimensions 44×26×10 in 111×66×25 cm

Flow 4-11 LPM 1-3 PSI 0.1-0.2 BAR Seeflow™ Accent **9 9 9**

Pressure

SS #2