

### DESIGN UPDATES TABLE OF CONTENTS

### NECCO CT BRIDGE WEST FACADE DESIGN UPDATE 1.

- NECCO CT BRIDGE EAST FACADE PANEL MOCK UP 2.
- **ETCHED WINDOWS** 3.
- LEVEL 06 DESIGN UPDATES 4.
- 5. SIGNAGE UPDATE
- FACADE LIGHTING UPDATES 6.
- **OUTDOOR FURNITURE/ LANDSCAPE UPDATES** 7.






# **NECCO CT BRIDGE WEST FACADE DESIGN UPDATE**








### **NECCO CT BRIDGE WEST FACADE** - DESIGN AS PRESENTED ON 2017.07.13







### **NECCO CT BRIDGE WEST FACADE** - CURRENT DESIGN



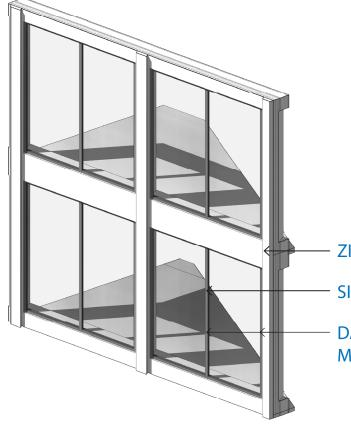




### **NECCO CT BRIDGE WEST FACADE** - AXON OF WINDOWS



**AS PRESENTED ON** 2017.07.13



**CURRENT DESIGN** 

6 General Electric Company - Fort Point Channel Landmark District Review

- ZINC PANEL

- SIMPLIFIED MULLION AT CENTER

- DARK CHARCOAL METAL PANEL








# **NECCO CT BRIDGE EAST FACADE UPDATE**

7 General Electric Company - Fort Point Channel Landmark District Review





## NECCO COURT BRIDGE VIEW FROM NECCO STREET AS APPROVED







# NECCO COURT BRIDGE PANEL MOCK UP







### NECCO COURT BRIDGE PANEL MOCK UP

# The Fort Point Channel Landmark District

Boston Landmarks Commission Study Report

### I. Overhead Walkways/Bridges

- 1. Contributing overhead walkways and bridges are a character defining feature of the district. All overhead walkways and bridges shall be preserved and repaired to the greatest extent possible using recognized preservation methods, rather than replaced.
- 2. When contributing elements or features (functional and decorative) of overhead walkways or bridges cannot be preserved, repaired, or are missing they should be replaced with elements or features which match the original in material, color, texture, size, shape, profile and detail of installation.
- 3. If using the same material is not technically or economically feasible, then compatible substitute materials may be considered.



Petition #201, Bost





# **ETCHED WINDOWS**





## **ETCHED WINDOWS -** NORTH ELEVATION



### AS APPROVED ON 2016.10.05







### **ETCHED WINDOWS -** EAST ELEVATION

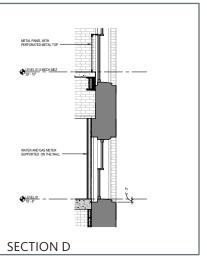


### AS APPROVED ON 2016.10.05





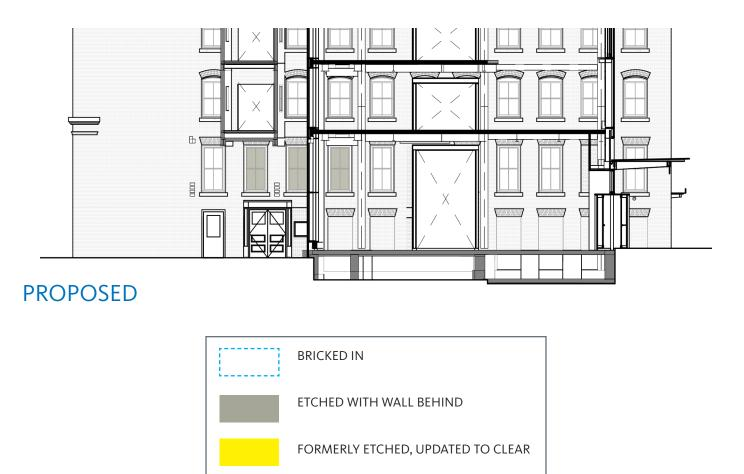




### **ETCHED WINDOWS** - GLASS ENCLOSURE EAST ELEVATION



AS APPROVED ON 2016.10.05

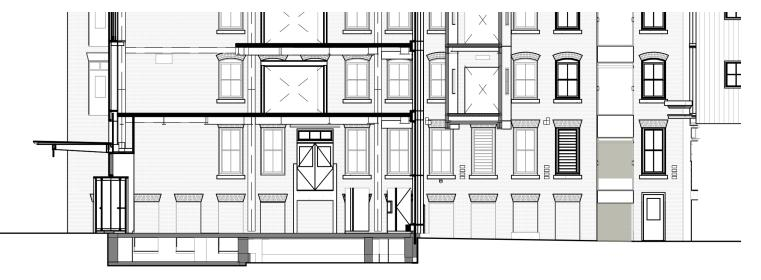








### **ETCHED WINDOWS -** GLASS ENCLOSURE WEST ELEVATION



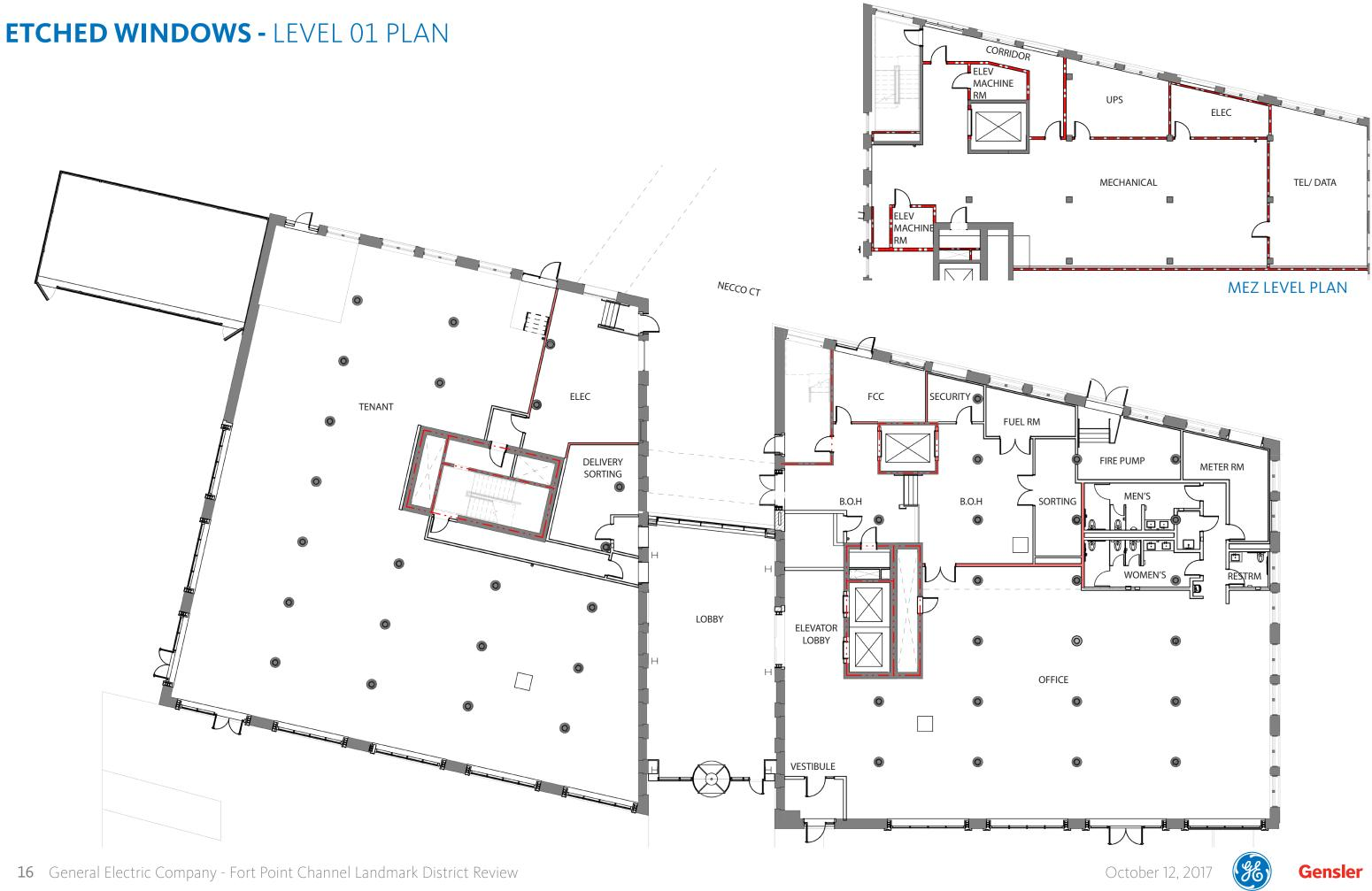
### AS APPROVED ON 2016.10.05









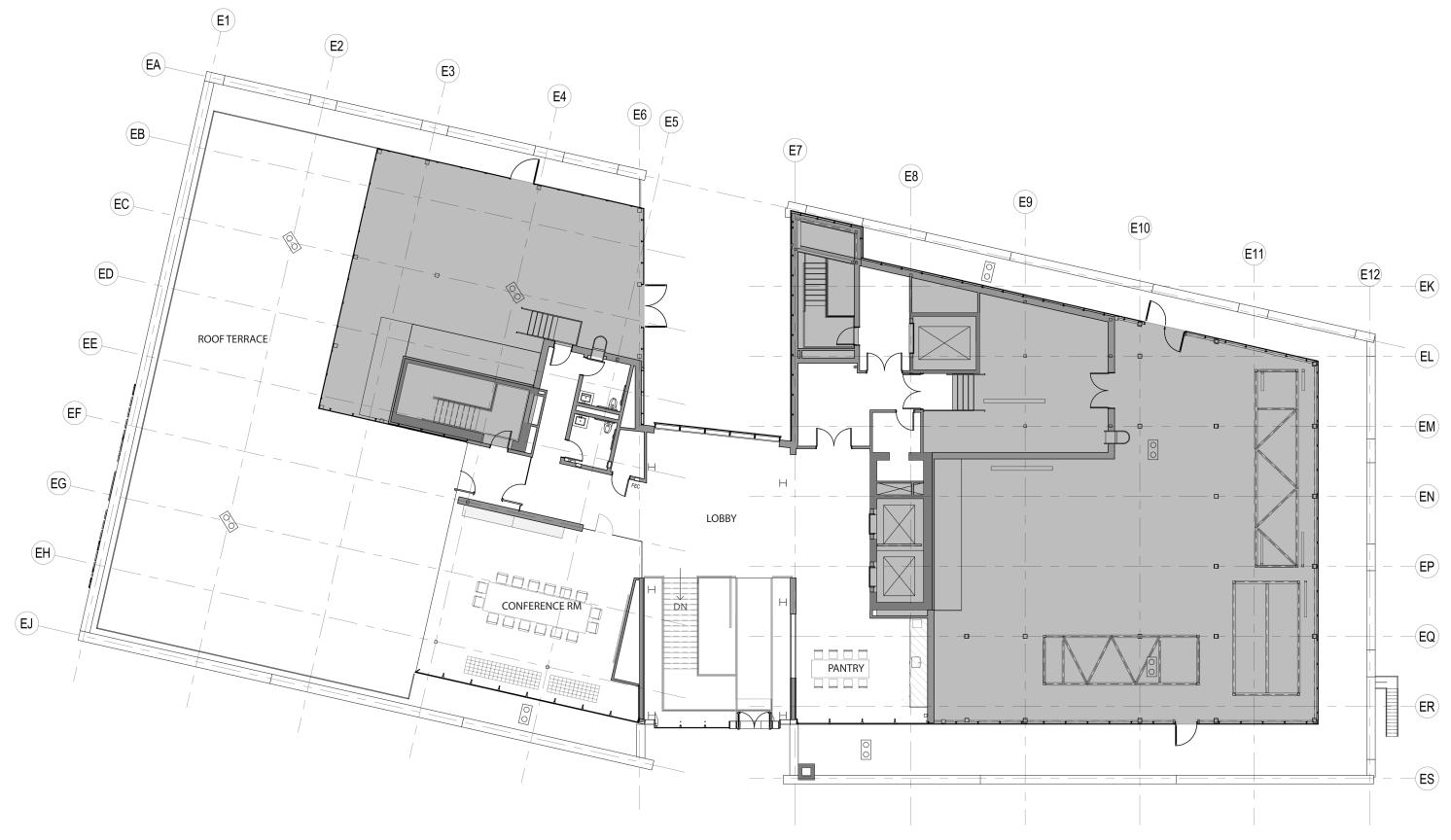


# **LEVEL 06 DESIGN UPDATES**






### LEVEL 06 PLAN - AS APPROVED ON 2016.10.05







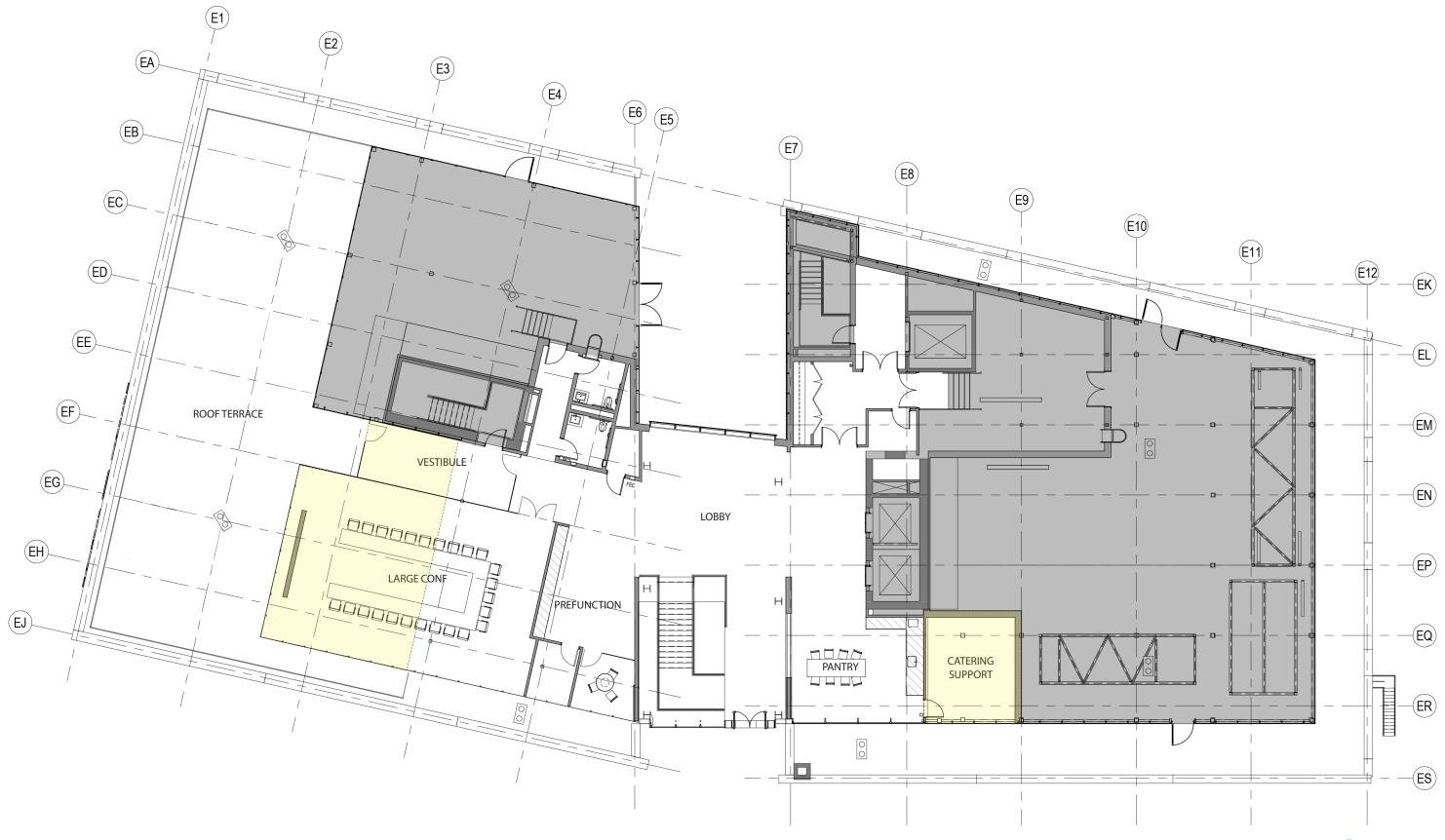
### VIEW FROM SUMMER ST - AS APPROVED ON 2016.10.05







# **PROPOSED LEVEL 06 PLAN -** CURRENT WITH EXPANDED CONFERENCE ROOM AND STORAGE







### VIEW FROM SUMMER ST - PROPOSED








### LEVEL 06 UPDATES - VIEW FROM SUMMER ST

### **EXISTING APPROVED**



PROPOSED








### LEVEL 06 UPDATES - VIEW FROM HARBOR WALK

### **EXISTING APPROVED**



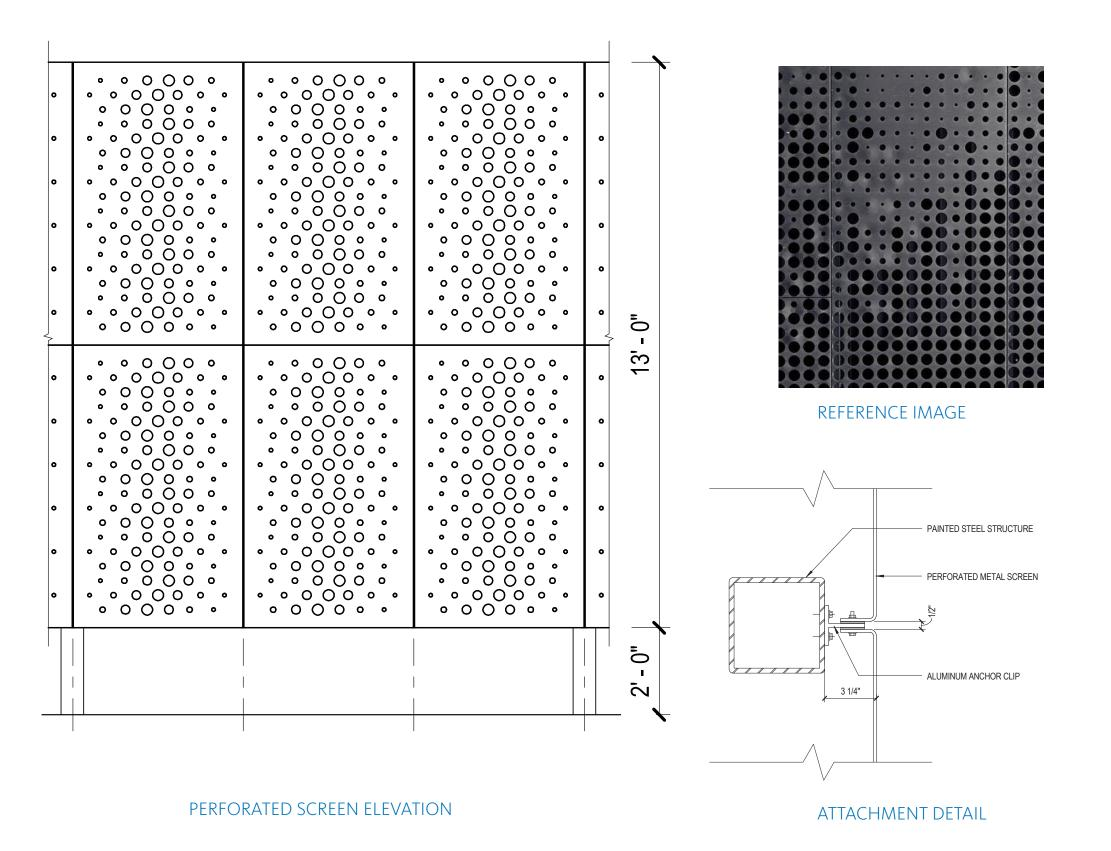
PROPOSED







### **ROOF TOP CLADDING** - MECHANICAL SCREEN AS APPROVED



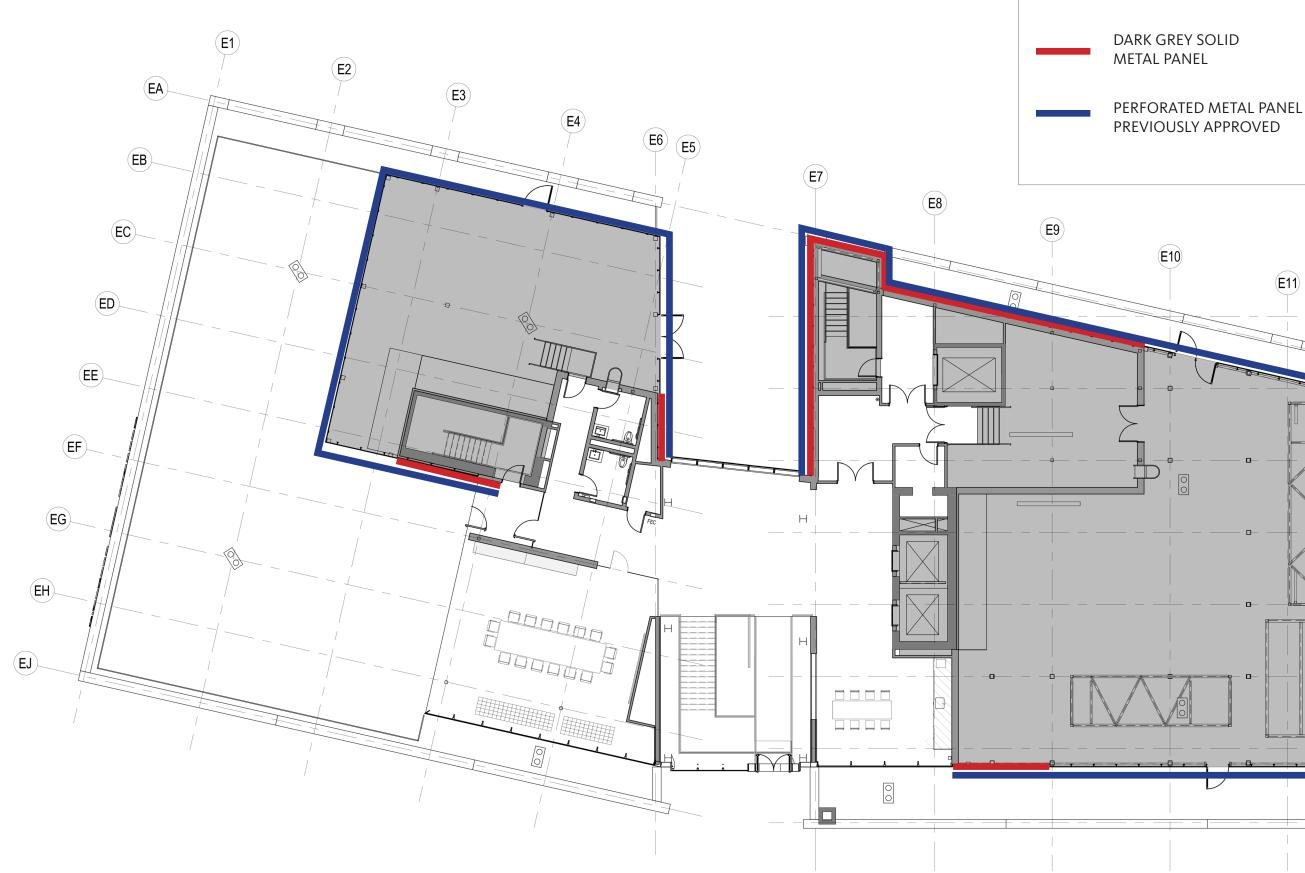


### SOLID METAL PANEL REFERENCE IMAGE






### **ROOF TOP CLADDING** - MECHANICAL SCREEN AS APPROVED



### DARK GREY SOLID METAL PANEL

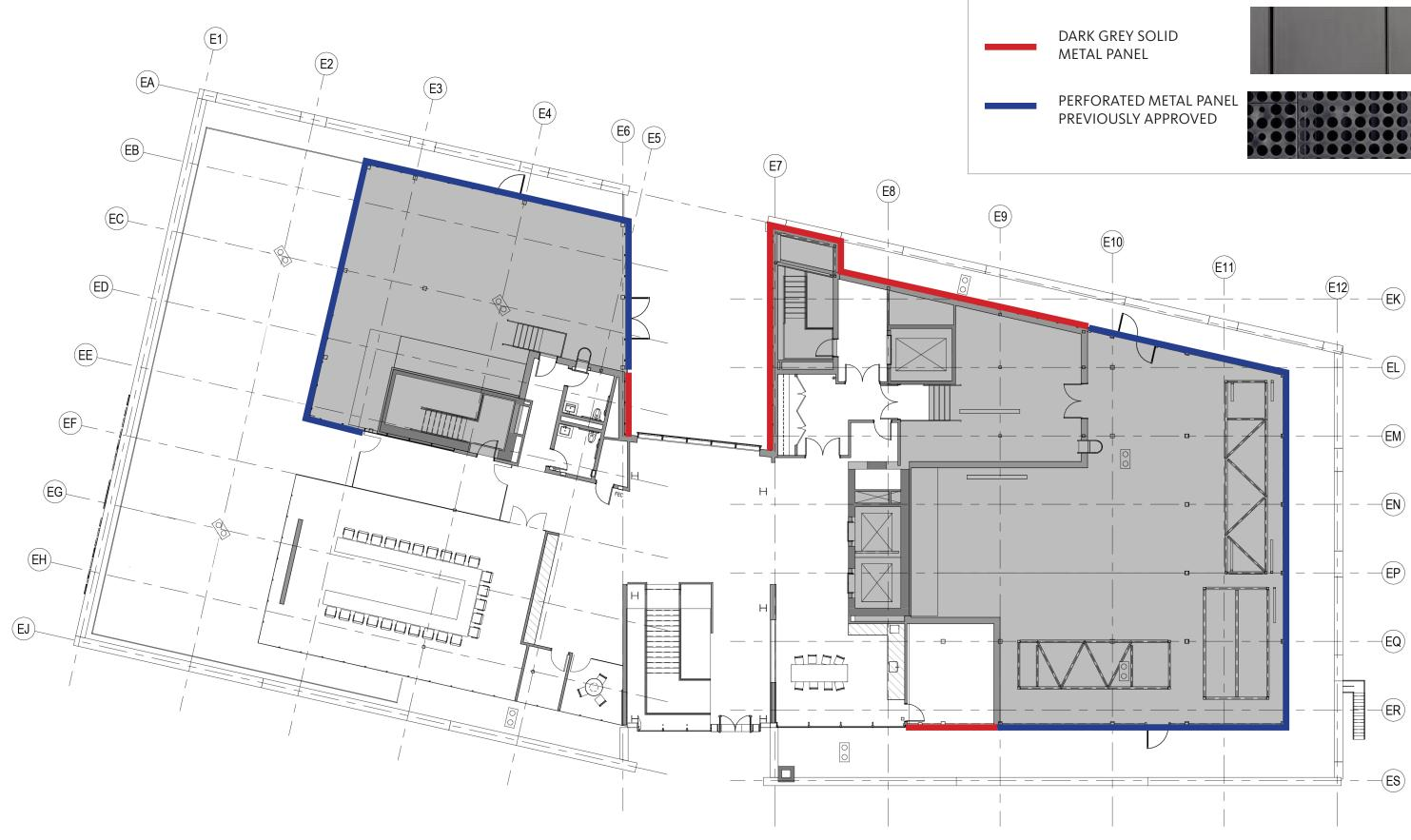


# E10 (E11) E12 EK EL -(EM) 00 (EN) (EP) EQ (ER) (ES)





### **ROOF TOP CLADDING** - MECHANICAL SCREEN PROPOSED










### **ROOF TOP CLADDING** - NORTH ELEVATION










### **ROOF TOP CLADDING** - SOUTH ELEVATION












## **ROOF TOP CLADDING** -GLASS ENCLOSURE EAST ELEVATION










### **ROOF TOP CLADDING** -GLASS ENCLOSURE WEST ELEVATION









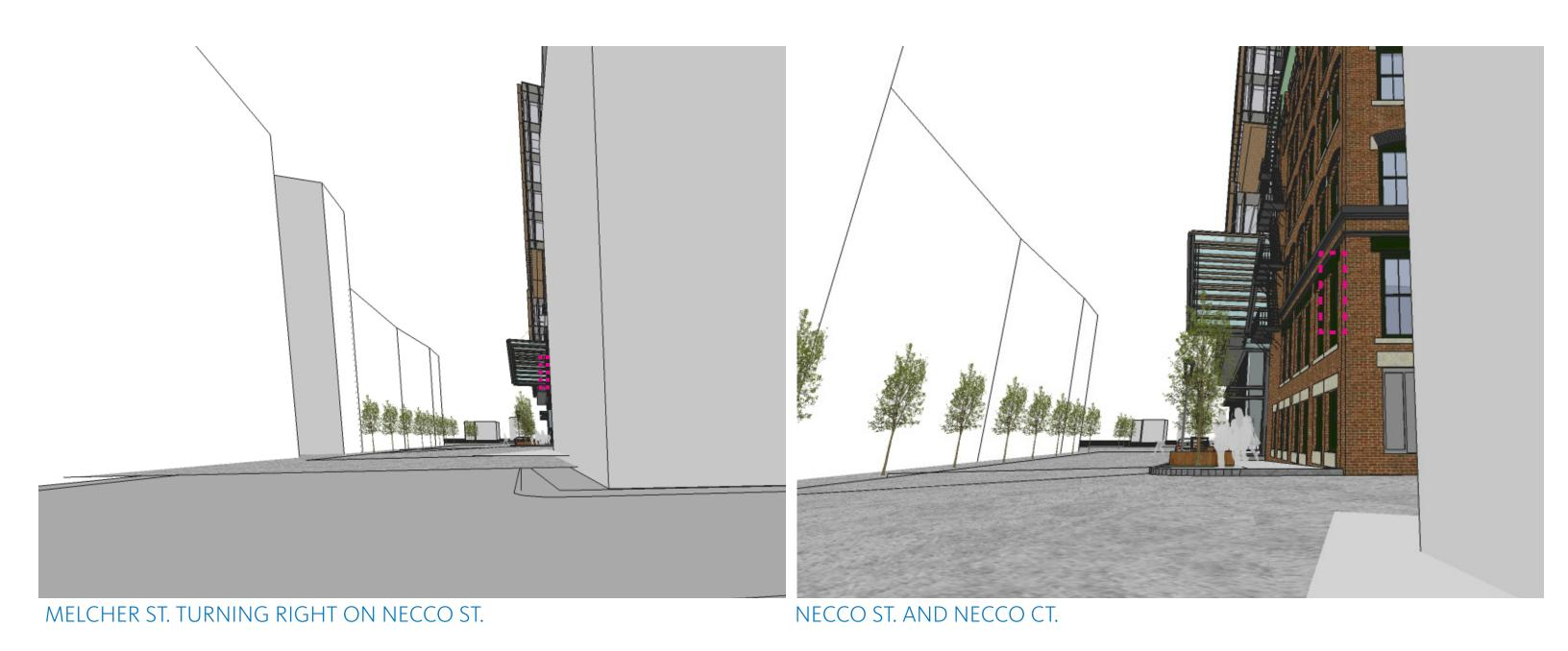
# **SIGNAGE UPDATES**





### **SIGNAGE UPDATES** - G.0 INNOVATION POINT BLADE SIGN

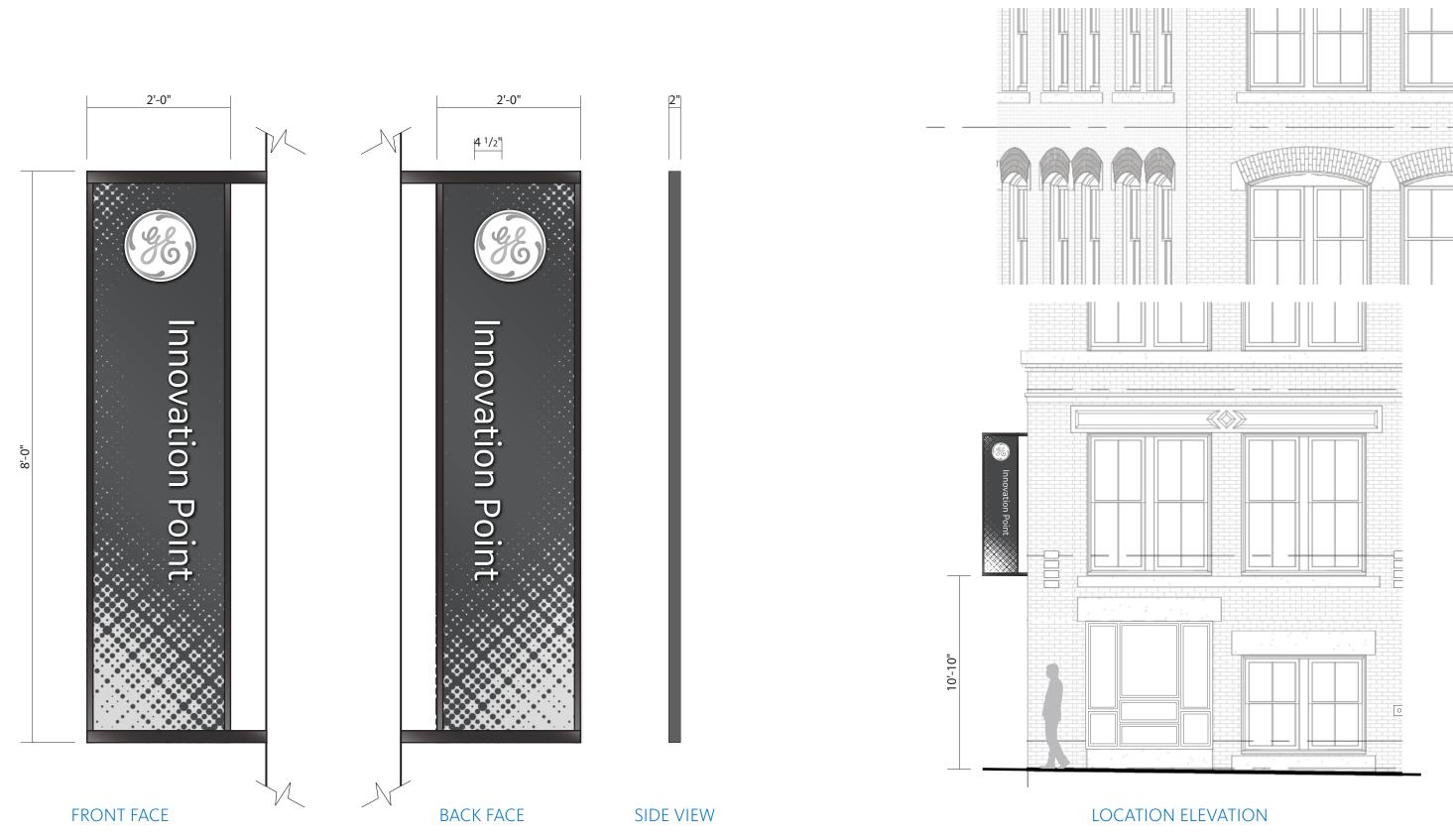
---- SIGN LOCATION







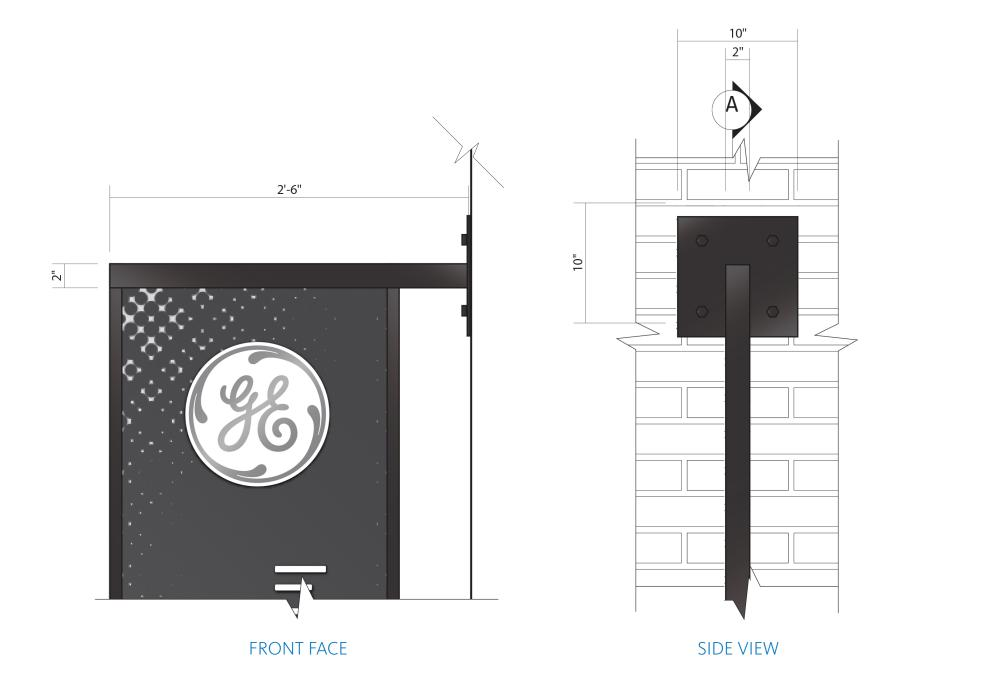
## **SIGNAGE UPDATES** - G.0 INNOVATION POINT BLADE SIGN



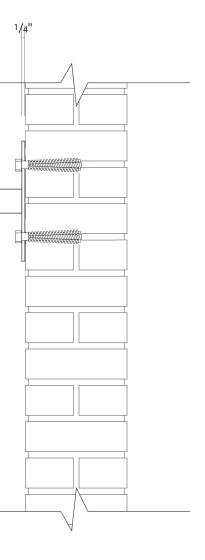




### **SIGNAGE UPDATES** - G.0 INNOVATION POINT BLADE SIGN DETAILS



34 General Electric Company - Fort Point Channel Landmark District Review



### ATTACHMENT DETAIL





### **SIGNAGE UPDATES** - H.0 INNOVATION POINT ENTRANCE ON NECCO ST


---- SIGN LOCATION



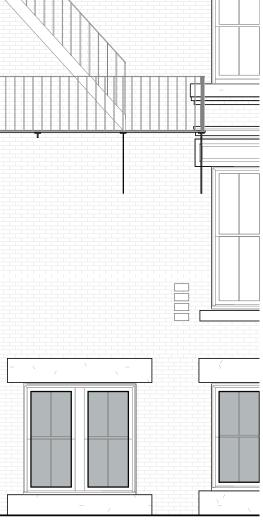




# **SIGNAGE UPDATES** - H.0 PLAZA ENTRANCE ID



### ATTACHMENT DETAILS



### LOCATION ELEVATION








# **EXTERIOR LIGHTING UPDATES**

37 General Electric Company - Fort Point Channel Landmark District Review





### **EXTERIOR LIGHTING UPDATE** - LIGHT FIXTURE MOCK UP





DAY TIME LIGHTS ON


DAY TIME LIGHTS OFF







### **EXTERIOR LIGHTING UPDATE** - LIGHT FIXTURE MOCK UP





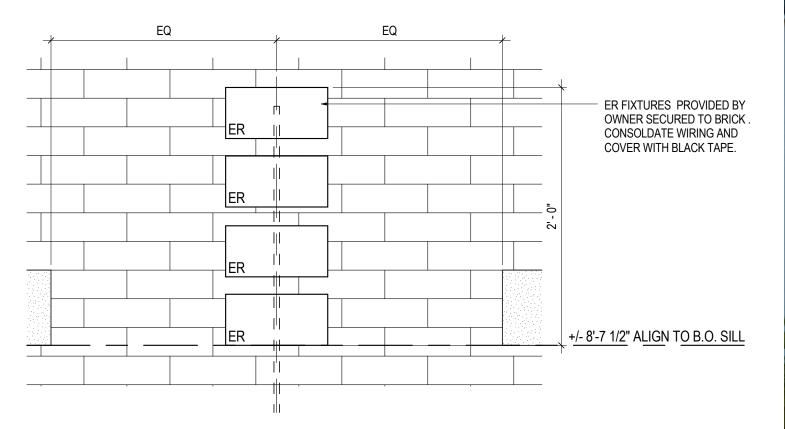
NIGHT TIME LIGHTS ON

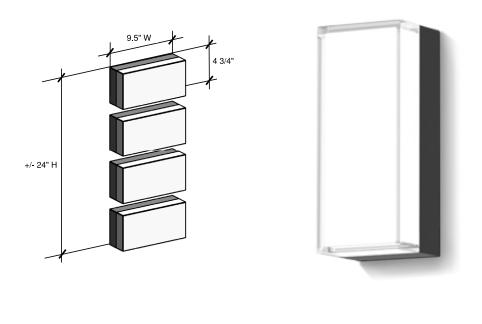
DUSK TIME LIGHTS ON, LOOKING INTO NECCO CT, LIGHT TO THE RIGHT





### **EXTERIOR LIGHTING UPDATE** - LIGHT FIXTURE





ER - WALL AREA LIGHT

SPECIFICATIONS LED WALL LUMINARIES DIE-CAST ALUMINUM HEAVY PRESSED CRYSTAL GLASS WITH OPTICAL TEXTURE, WHITE INSIDE INTEGRAL ELECTRONIC DRIVER - DIMMABLE 0-10V COLOR TEMPERATURE 3000K (FOR 4000K ADD SUFFIX K4) FINISH: BLACK UL OR CSA LISTED, SUITABLE FOR WET LOCATIONS

4.9W LED






LIGHT FROM THE NEIGHBORHOOD





## **EXTERIOR LIGHTING UPDATE** - NECCO CT BRIDGE LIGHTING ANALYSIS










### **EXTERIOR LIGHTING UPDATE** - NECCO CT BRIDGE LIGHTING ANALYSIS







# **OUTDOOR FURNITURE/ LANDSCAPE UPDATES**





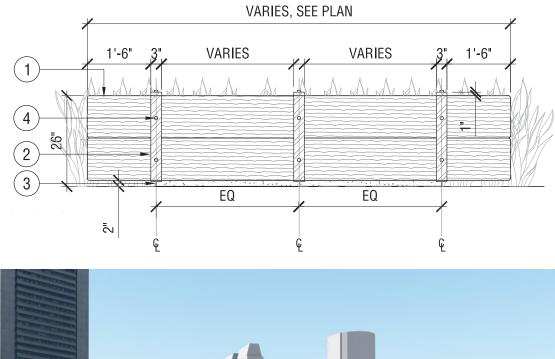


# **OUTDOOR FURNITURE** - SEATING DETAILS






- 2 STAINLESS STEEL BAND. TO BE SPACED EQUAL DISTANCE APART. IF DISTANCE BETWEEN BANDS EXCEEDS 3'-6' A FOURTH BAND SHALL BE ADDED. TO BE APPROVED BY LANDSCAPE ARCHITECT.
- 3 CONCRETE FOOTING
- (4) ROUNDED FASTENERS





44 General Electric Company - Fort Point Channel Landmark District Review







## **THANK YOU**



